April 1985 USA \$2.95/Canada \$3.50 A CWC/I Publication



The Apple Journal

Printers: How to Choose the **Right One for You**

Why Your Child Needs A Data-Base Program

Make that Modem Work for You! Matthew Lesko **Tells You How**

Meet the World's **Fastest Typist** (And Her 'Dvorak' //c)

'The Sider' Hard Disk: **Big Power**, Nice Price

New this Month: 'Editors' Choice' **Our Editors Pick the Top Product for April**



CENTRONICS



1980))

BAUDA



Sophisticated Features

State-of-the-Art input technology, color mixing to create over 200 textured hues, painting with a variety of brush strokes, airbrushing, inserting ovals, lines, rectangles. Zoom allows pixel editing while viewing the results at full scale. Text fonts and predrawn shapes are included and may be added at any time. A printer dump for most dot matrix printers is included.

See Your Dealer...

or for direct orders enclose \$49.95 Apple Version \$34.95 Commodore Version plus \$3.00 for shipping & handling. Mastercard and Visa accepted.






The All-In-One Illustrator

R

0

It draws, paints & prints your high resolution illustrations with ease. Works with any standard input device, including touch tablets, joy sticks, light pens, mice & professional graphics tablets.





Productive Fun

Includes all the artistic tools needed to create striking computer art. So versatile that young children are able to use it like a coloring book, yet sophisticated enough for a computer artist to use. Perfect for Home, Business, Education, and the Art. The possibilities are endless.⁰..

APPLE is a registered trademark of APPLE COMPUTER COMMODORE is a registered trademark of COMMODORE COMPUTER



Baudville, 1001 Medical Park Dr. S.E., Grand Rapids, Michigan 49506

Circle 159 on Reader Service Card.

SoftCard II squeezes the most juice out of your Apple.

Microsoft[®] SoftCard II is the latest high-performance CP/M[®] board that really juices the Apple[®] II, IIe and II+

Hard facts on SoftCard.

The new SoftCard has a high speed (6MHz) Z-80 that runs CP/M programs up to three times faster than lesser boards. Plus 64K memory. And if that wasn't enough, we also support the Apple Profile hard disk.

Microsoft BASIC is included so it's compatible with more Apple CP/M software than any other board on the market. Thousands of the juiciest business programs including dBaseII,[™] WordStar[®] and sophisticated Microsoft languages like FORTRAN-80, COBOL-80 and BASIC Compiler.

Juicing up the performance of computers is nothing new for us. We invented the SoftCard and wrote Applesoft for the Apple II.

MICROSOFT The High Performance Software In fact, our BASIC is the language spoken by nine out of ten microcomputers worldwide.

Get the Apple juicer from Washington. Call (800) 426-9400. In Washington State, Alaska, Hawaii and Canada, call (206) 828-8088 and ask for the name of your nearest Microsoft dealer.



Microsoft is a registered trademark and SoftCard and The High Performance Software are trademarks of Microsoft Corporation. Apple is a registered trademark of Apple Computer, Inc. dBase II is a trademark of Ashton-Tate. WordStar is a registered trademark of MicroPro. CP/M is a registered trademark of Digital Research, Inc.

Introducing the Most Powerful Business Software Ever!

Circle 66 on Reader Service Card. TRS-80™ (Model I, II, III, or 16) ● APPLE™ ● IBM™ ● OSBORNE™ ● CP/M™ ● XEROX™

ten it wetty

DAYEOU SIMPLIFIC

The VERSABUSINESS" Series

Each VERSABUSINESS module can be purchased and used independently, or can be linked in any combination to form a complete, coordinated business system.

VERSARECEIVABLESTM

VERSARCEIVABLES" is a complete menu-driven accounts receivable, invoicing, and monthly statement-generating system. It keeps track of all information related to who owes you or your company money, and can provide automatic billing for past due ac-counts. VERSARCEEVABLES" prints all necessary statements, invoices, and summary reports and can be linked with VERSALEDGER II" and VERSAINVENTORY".

VERSAPAYABLES" \$99.95 VERSAPAYABLES" is designed to keep track of current and aged payables, keeping you in touch with all information regarding how much money your company owes, and to whom. VERSAPAYABLES" maintains a complete record on each vendor, prints checks, check registers, vouchers, transaction reports, aged payables reports, vendor reports, and more. With VERSAPAYABLES", you can even let your computer automatically select which experiences are to be paid which vouchers are to be paid.

\$99.95

VERSAPAYROLL'* \$99.95 VERSAPAYROLL* is a powerful and sophisticated, but easy to use payroll system that keeps track of all government-required payroll information. Complete employee records are maintained, and all necessary payroll calculations are performed automatically, with totals displayed on screen for operator approval. A payroll can be run totally, automati-cally, or the operator can intervene to prevent a check from being printed, or to alter information on it. If desired, totals may be posted to the VERSALEDGER II" system.

VERSAINVENTORY" \$99.95 VERSAINVENTORY" \$99.95 VERSAINVENTORY" is a complete inventory control system that gives you instant access to data on any item. VERSAINVENTORY" keeps track of all information related to what items are in stock, out of stock, on backorder, etc., stores sales and pricing data, alerts you when an item falls below a preset reorder point, and allows you to enter and print invoices directly or to link with the VERSARECEIVABLES" system. VERSAINVENTORY" prints all needed inventory listings, reports of items below reorder point, inventory value re-ports, period and year-to-date sales reports, price lists, inventory checklists, etc.

50 N. PASCACK ROAD, SPRING VALLEY, N.Y. 10977

VERSALEDGER II™

\$149.95

GENERAL LEDGER?

VERSALEDGER HAS BEEN CREATE

VERSA LEDGER

HOW IT WORKS

COMPUTADAT

r.

VERSALEDGER II" 5149.95 VERSALEDGER II" is a complete accounting system that grows as your business grows. VERSALEDGER II" can be used as a simple personal checkbook register, expanded to a small business bookkeeping system or developed into a large corporate general ledger system without any additional software. • VERSALEDGER II" gives you almost unlimited storage capacity (300 to 10,000 entries per month, depending on the system), • stores all check and general ledger information forever, • prints tractor-feed checks, • bandles multiple checkbooks and general ledgers.

- handles multiple checkbooks and general ledgers,
 prints 17 customized accounting reports including check registers, balance sheets, income statements, transaction reports, account listings, etc.

VERSALEDGER II" comes with a professionally-written 160 page manual de-signed for first-time users. The VERSALEDGER II" manual will help you become quickly familiar with VERSALEDGER II", using complete sample data files supplied on diskette and more than 50 pages of sample printouts.



* TRS-80 is a trademark of the Radio Shack Division of Tandy Corp. - *APPLE is a trademark of Apple Corp. - *IBM is a trademark of IBM Corp. - *OSBORNE is a trademark of Osborne Corp *CP/M is a trademark of Digital Research - *XEROX is a trademark of Xerox Corp.

BASF QUALIMETRIC" FLEXYDISKS. A GUARANTEED LIFETIME OF OUTSTANDING PERFORMANCE.

BASF Qualimetric FlexyDisks feature a unique lifetime warranty,* firm assurance that the vital information you enter on BASF FlexyDisks today will be secure and unchanged tomorrow. Key to this extraordinary warranted performance is the BASF Qualimetric standard... a totally new set of criteria against which all other magnetic media will be judged.

You can count on BASF FlexyDisks because the Qualimetric standard reflects a continuing BASF commitment to perfection in magnetic media. One example is the unique two-piece liner in our FlexyDisk jacket. This BASF feature traps damaging debris away from the disk's surface and creates extra space in the head access area for optimum media-head alignment. The result is a guaranteed lifetime of outstanding performance. For information security that

bridges the gap between today and tomorrow, look for the distinctive BASF package with the Qualimetric seal. Call 800-343-4600 for the name of your nearest supplier.


Visit BASF at Comdex/Fall, Booth 1372

* Contact BASF for warranty details.

NTER TOMORROW ON BASE TODAY.

BASE

inCider_





ARTICLES

How to Buy a Printer by Jon Voskuil	Bone up on computer printer jargon and basics before you enter the often confusing printer showroom.	14
Buyer's Guide to Under-\$500 Printers	For \$500 or less, you can find the printer you've been waiting for. Take along our buy- er's guide when you comparison shop.	20
Select-a-File by Paul Van Bloem Free Listing!	You'll get your nickel's worth with Hello Menu, a utility that dispenses programs auto- matically. One key, one program.	26
More than Meets the Eye by Viktor Rubenfeld Free Listing!	No need to invoke a federal disclosure act to display all file names on disk. Enlist PROCAT instead.	32
CAP it all off by Richard P. Winslow Free Listing!	Stop shifting gearswith the caps-lock key, that is. Here's a BASIC routine that ends the on-off hassle.	40
Put Your Apple on Time by Steven Williams	Got a minute? We've compared three inter- nal clocks to keep your Apple on schedule for every computer-timing need.	46
Using ProDOS—Part 2: Menu Magic by Lee Swoboda	Order utilities directly from ProDOS's built-in menus.	51
World's Fastest Typist by Tom Benford	At 170 words per minute, Barbara Blackburn typed her way into the <i>Guinness Book of</i> <i>World Records</i> with the Dvorak keyboard and her //c.	61
4 the Fun of It! by Steven Rypkema Free Listing!	Challenge your Apple to build four boxes in a row before you do. It's all just FOURFUN.	66

April 1985 Vol. 3 No. 4





DEPARTMENTS

6

8

10

12

43

69

77

84

Fermentations Apple Misses the Boat	
Letters	
Correction	
The Cider Press Making Music; Public Domain Mac Software; Core Improvements	
Hints 'n' Techniques Turn the Page; File Compactor Free Listing!	i
The Applesoft Adviser The Simulation Game: Part 1 Free Listing!	2
O'Brien's Journal See It in Print	
Software Reviews Murder on the Zinderneuf; Dollars and \$ense; Blazing Paddles Take 1; Mind Prober; The Incredible Labo- ratory; Ramdrive e/c; Value/Screen; Halley's Comet	

inCider (ISSN #0740-0101) is published monthly by CW Communications/Peterborough, Inc., 80 Pine Street, Peterborough, NH 03458. Phone: (603) 924-9471. Application to mail at second class postage rates is pending at Peterborough, NH, and additional mailing offices. (Canadian second class mail registration number 9590.) Subscription rates in U.S. are \$24.97 for one year. \$38.00 for two years and \$53.00 for three years. In Canada and Mexico, \$27.97-one year only, U.S. funds drawn on a U.S. bank. Nationally distributed by International Circulation Distributors. Foreign subscriptions (surface mail), \$44.97-one year only, U.S. funds drawn on a U.S. bank. Foreign subscriptions (air mail), please inquire. All U.S. and Canadian subscription correspondence should be addressed to *inCider*, Subscription Department, P.O. Box 911, Farmingdale, NY 11737. Please include your address label with any correspondence. For questions concerning your subscription and to place subscription orders, please call us toll free at 1-800-645-9559 between 9 a.m. and 5 p.m. or write to *inCider*, Subscription Department, P.O. Box 911, Farmingdale, NY 11737. Postmaster: Send address changes to *inCider*, Subscription Services, P.O. Box 911, Farmingdale, NY 11737. (Send Canadian changes of address to: InCider, Pob Su 1051, Fort Erle, Ontario L2A 5N8.) Entire contents copyright 1985 by CW Communications/Peterborough, Inc.

Hardware Reviews The Sider; SpeeDemon; Muppet Learning Keys	93
New Software	99
New Products	105
Beginner's Cookbook Step-by-step instructions on how to type in <i>inCider</i> 's program listings	110
The Learning Machine Data Bases for Kids	113
Apple Clinic Answers to your hardware and firmware questions	117
Ask inCider Answers to your software and pro- gramming questions	124
Reader Services 126	
Data-Gram 127 A new column featuring free on-line data bases and money-saving tips	
Editors' Choice 128 inCider editors cast their vote for the product of the month: The	

Hitchhiker's Guide to the Galaxy

Downloaded from www.Apple2Online.com

Cover photo by White/Packert Studio

FERMENTATIONS



Apple Misses the Boat

hat a bummer! There was no Apple booth at the 1985 Consumer Electronics Show this year in Las Vegas. So what? Well, CES is no rummage sale. As a showcase for new audio, video, and microcomputer consumer products, it's in a class all by itself. Hundreds of domestic and foreign exhibitors flock to this show of shows to introduce new products, size up the competition, renew contacts, and make friendships.

Ironically, despite no official Apple entourage at CES, plenty of companies displayed Apple-related products-software, mainly-interspersed with some interesting new hardware. (Our reviewers are already at work investigating the most promising of these new offerings.) And at CES there was little doubt as to which Apple computer line received the most attention from third-party developers: Apple //e's and //c's were everywhere, modeling those new products. You had to be sharp-eyed, however, to find a Macintosh; our decidedly informal survey revealed only seven.

Apple's absence at CES seems to indicate a cavalier attitude toward the consumer market. Too bad; other companies are taking dead aim at it. Consider IBM's PCjr. Through sheer

will, and deep pockets, IBM defied defeat and rebuilt jr into the machine it should have been. Oh yes, they also lowered the price.

Apple has managed to prosper despite competition from Commodore, Atari, and Radio Shack. An Apple is, well, an Apple. And for the discriminating buyer, those other machines just won't do. But an IBM might. . .especially if the price is right.

But for now, Apple //c's and //e's are on a roll, with Apple production lines hard-pressed to keep up with the demand. My gripe—concern, actually—is that without more aggressive marketing techniques and renewed commitment to the high-end consumer/low-end business market, Apple is going to see interlopers stealing large wedges of its pie.

Sibling Rivalry

Is it just me or is Apple pushing the Macintosh harder than the //e and the //c? It seems that somewhere between free Mac "test drives," being *Newsweek*'s patron for a week (Apple ads hyping nothing but the Macintosh), and sponsoring a Mac/ Lisa ad during Super Bowl XIX that

scored lower than the Dolphins, Apple is treating its 8-bit products like poor relations. This is odd, since the Apple II product line continues to be the company's bread and butter.

All is not lost, however. Apple has announced solid refinements to the II line—primarily to the //e—so that even though they continue to be upstaged, at least they'll be updated. First, the venerable 6502 chip is being retired in favor of the 65C02, a standard on the //c. This move should resolve the annoying partial incompatibility problem between the //e and the //c—good news for both consumers and software developers.

Other important improvements include a new ROM with mouse-text characters and the substitution of a monitor ROM that will facilitate the use of a mouse on the //e. The modification supports multiple windowing, better animated graphics, and smoother mouse-cursor movement.

The new ROMs, coupled with the 65C02, will allow users to boot from hard disks, write BASIC programs in upper- and lowercase, and (by virtue of the additional instruction sets in the 65C02) write tighter code. Another bit of good news is the return of the mini-assembler to the //e.

by Paul Quinn

Rumor has it that other good stuff for the Apple II is in the works. We'll keep you posted on any developments. Meanwhile, let's hope that the promotional considerations for the //e and //c are punched up a little.

Can We Talk On-line Services?

In November, we published an unusual list of "alternate" data bases for modem users who grow weary of offerings from The Source and CompuServe. The list, "Priceless Data Bases for (Almost) Nothing," was compiled by Matthew Lesko, author of several best-selling books on consumer information resources and founder of Information, USA, a data service that assists businesses in computer decision making. The article included on-line sources for career information. free weather data, financial data bases, and commercially available software.

Many of you liked these items, so we asked Mr. Lesko if he had any more. Plenty, he assured us, and he would be more than pleased to give us a monthly supply if we so desired. We did. Thus was born a new column, Data-Gram. You'll find it on page 127.


You'll be amazed not only at the rich variety of consumer and business data bases already on-line, but also at the surprisingly low cost often just the price of a phone call that delivers extraordinary and useful information.

And when you've exhausted the data mentioned in that column, why not access the *inCider* Bulletin Board at (603) 924-9801 and download a free program or two. Nothing like a modem, eh?

And finally, for fans of The Game Reserve, I'd like to share with you now a cryptic dispatch from the bush, hand-delivered to Peterborough by a Masai warrior:

"This is my last safari. Alter egos, too, shall pass. Brian walks among us.

God save the Queen, Warden Shiftky"■



The people at Apple[®] should know a good peripheral when they see one. And when they developed ProDOS[™] to upgrade the Apple II line, they made it automatically recognize and read Thunderclock.

Not surprising, when you consider Thunderclock's long list of useful applications. In the office, the lab and at home. It starts with time and date stamping disk files and just keeps growing. To automatically accessing data bases, sending electronic mail, timing experiments, controlling your sprinklers and even tracking satellites.

The fact is, the better you are with your Apple, the more useful Thunderclock becomes.

*Apple and the Apple logo are registered trademarks of Apple Computer, Inc. **ProDOS and APPLEWORKS are trademarks of Apple Computer, Inc. **WORD JUGGLER Ite is a trademark of Quark Incorporated. Thunderclock adds a new dimension to all the new ProDOSbased software (like APPLE-WORKS[™] and WORD JUGGLER IIe[™]). And gives you access to the time from years down to milliseconds. It comes with a one-year warranty and never misses a tick. On-board batteries keep it running for up to four years before you snap in a new pair.

So if you want to make Pro-DOS really produce, turn to page 36 in the *Basic Programming With*

ProDOS manual. Then get yourself a Thunderclock. You'll see why somebody up there likes us.

See your dealer or contact us today.



Circle 129 on Reader Service Card.

LETTERS

Assembly Assistance

I have an Apple II Plus and would like to learn assembly programming. I've checked with my local Apple user group, but it hasn't been much help. No one in this small group knows much about assembly programming. Perhaps *inCider* readers can point me in the right direction.

I've read in several reference books, and I agree that one of the best ways to learn assembly is to view working programs written by other people. Does anyone know of disks that contain tested and assembler-ready assembly source code, with comments that explain various programs? Or, can someone recommend books or magazines that list complete programs? (I don't mean general reference books that contain bits of theory. I want to look at, use, and modify programs that do something, not just ring the bell.) I'm particularly interested in the assembly code for a word processor, a data-base manager, utilities, and an accounting system. I'm not at all interested in games.

Tom Smith 1416 NE 98th Avenue Vancouver, WA 98664

Sorry, Tom, we can't give you the information you're looking for either. The books we know of on assembly language are tutorial, not practical, in nature. But maybe somebody else has one up on our staff. If so, they can drop us a line: Letters, inCider. 80 Pine Street, Peterborough, NH 03458. —eds.

Advanced Reading

My new Apple//c's *Owner's Guide*, page 88, recommends *inCider* as a magazine for new users.

In your December 1984 issue, page 58, you recommend a Christmas gift peripheral of a mobile power supply— AKA a \$98,500 Rolls Royce complete with cigarette lighter. Hey, people, give us new users on the block a break. Can't you save the advanced stuff till later?

George Kuck 9700 Highway 101 North Redwood Valley, CA 95470

Believe it or not, even editors have a sense of humor. Seriously, it should be possible to plug your computer into your car. We're looking into it. Have computer, will travel. —eds.

Too Many Frills

The computer is an exciting new learning tool, and I think its potential is beyond what many imagined. However, I feel that the trend in educational software development may be moving in the wrong direction.

I'm a high-school senior. Last year, I developed an educational software package that drills students on the exact values of trigonometric functions. When I tried to market the program, I learned a lot about the educational software industry.

Several classes at my school tested the program, Trig Tutor, to make sure it really was a useful product that it was actually possible for the student to learn the subject with my program. It was. I made nine copies and sent them out with complete documentation to top distributors and to some smaller distributors as a back-up. All but one of the companies turned the product down. These were some of their reasons:

"We liked the program a lot, but it doesn't meet our marketing needs at this time."

"Your program is good, but it's too short for us to market."

"Trig Tutor would work well as part of a larger program, but it isn't enough on its own."

The gist was that I had a good, wellwritten program that simply didn't take up enough sectors on the disk to make it a marketable product. Trig Tutor has no flashy graphics or sound effects. These companies market their products on store shelves. Pcople come in, look at the air-brushed cover, test out the graphics and sound effects on the store computer, and decide how they're going to learn math.

The company that did buy my program doesn't sell its products in stores. It sells them to schools and libraries through the mail. Trig Tutor is a short program because it doesn't need to be any longer to get its point across. Should an educational tool be judged on its length or on its ability to communicate a complicated idea?

It's important for educational software designers to realize that the computer isn't a textbook. It's much easier to flip through 50 pages in a book than to scan through 50 computer screens full of blurry words and poor pictures. Poor pictures take up disk space and may take hours to browse through. But since books fill the same need, these textbook programs are a waste of time and money.

For educational programs to reach their full potential, we must start by writing programs that teach. The program doesn't need to be long: it doesn't need to draw colorful pictures: it doesn't even have to make any noise. All it has to do is teach. I hope to see more products of educational value and not as many flashy toys.

Michael Katz 1318 North Orange Grove Los Angeles, CA 90046

You state a **well**-presented case, Michael. You'**re** right to say programs should be accepted on their educational merit—but those flashy, noisy programs don't lack educational value. Sometimes, it isn't enough just to sit the student down with a computer program. "Flashy" graphics and "noisy" sounds often improve student attention and performance. They don't just fill disk space. —eds.

Simple Addition.

our Apple[®] II+ Or II[®] And Our 10 MB Sider.



For thousands of individuals and businesses, that addition has been very simple indeed. Particularly when you consider these two simple facts. One, The Sider

is the highest quality, 10-megabyte hard disk subsystem on the market today. And two, at \$695, it is the unquestioned value-leader on the market today.

And little wonder. It's from First Class Peripherals, a company dedicated to quality, cost savings, customer convenience and support. And a company backed by Xebec, the computer industry's leading manufacturer of disk controllers, whose decade-long reputation for system-engineered solutions has resulted in customers like IBM, HP, ITT, AT&T, Texas Instruments and Toshiba, to name just a few. But the most important customers we have are the thousands of Apple users who've already, in a few short months, bought The Sider—and the thousands, like yourself, who are perhaps just learning about the finest, easiest-to-install Winchester subsystem going. Using only top-of-the-line components. Running four operating systems (more than the ProFile). Backed by a top-of-the-line one year warranty. And supported through a toll-free hotline, in place now, to answer your technical questions. You can even take The Sider for a test drive with our 15-day, no-hassle return policy.

Add up the plusses. Then pick up the phone. Order The Sider today and we'll pick up the freight. There are really only two numbers you need to remember. 1-800-538-1307. And, oh yes, \$695.



2158 Avenue C P.O. Box 6187 Bethlehem. PA 18001

THE STATISTICS SERIES FLEXIBLE · ACCURATE

EASY-TO-USE

Human Systems Dynamics programs are used by leading universities and medical centers. Any program that doesn't suit your needs can be returned within 10 days for full refund. Designed for use with Apple II 48K, 1 or 2 Disk Drives, 3.3 DOS, ROM Applesoft.



REGRESS II \$150

\$200

\$150

Complete Multiple Regression Series Stepwise, Simultaneous Solutions Forward, Backward Solutions Auto Power Polynomial Solutions Data Smoothing, Transformations Correlation and Covariance Matrices Residuals Analysis, Partial Correlation Research Data Base Management Count, Search, Sort, Review/Edit Add, Delete, Merge Files Curve Fit. Hi-Res X-Y Plot

STATS PLUS

Complete General Statistics Package Research Data Base Management Count, Search, Sort, Review/Edit Add, Delete, Merge Files Compute Data Fields, Create Subfiles Produce Hi-Res Bargraphs, Plots 1-5 Way Crosstabulation **Descriptive Statistics for All Fields** Chi-Square, Fisher Exact, Signed Ranks Mann-Whitney, Kruskal-Wallis, Rank Sum Friedman Anova by Ranks 10 Data Transformations **Frequency Distribution** Correlation Matrix, 2 Way Anova r, Rho, Tau, Partial Correlation 3 Variable Regression, 3 t-Tests

ANOVA II

Complete Analysis of Variance Package Analysis of Covariance, Randomized Designs Repeated Measures, Split Plot Designs 1 to 5 Factors, 2 to 36 Levels Per Factor Equal N or Unequal N, Anova Table Descriptive Statistics, Marginal Means Cell Sums of Squares, Data File Creation Data Review/Edit, Data Transformations File Combinations, All Interactions Tested High Resolution Mean Plots, Bargraphs



ETTERS

Reset and Reboot

In your November 1984 issue, the article by Kerry J. Lanz, "Capturing Big Game Screens" (p. 62), is one of the most useful techniques that I have read in a while. I've tried it on my Apple //e and I think that it's fabulous.

If I follow the directions, however, I can't print out every screen—only half of them. I have a suggestion to help an Apple //e owner print out anything on the screen at any time. On the Apple //e, instead of pressing control-reset, press control-open apple-reset to reboot the computer and print out any image on the screen.

> Jason Koornick 59 Baxter Road Brookline, MA 02146

Correction

O'Brien's Journal in January 1985, page 86, contains the following misleading passage:

"The usual way of reconciling two-prong outlets and three-prong power cords is to take a pair of pliers and yank out the circular grounding lug from the cord. Alternately, in a fit of devious intellect, some have used extension cords that allow the grounding plug to pass harmlessly, and ineffectually, over the outlet.

Though suitable for power drills, saws, and sanders, such tactics are tantamount to Apple homicide."

The author's original second paragraph, however, begins as follows:

"These may seem [our emphasis] like suitable tactics for power drills, saws, and sanders, but, the intelligence of such logic aside, they are tantamount to homicide for your Apple."

We apologize to our readers and to Mr. O'Brien for any misunderstanding created by the edited version.



 Publisher
 David B. Schissler

 Editor In Chief
 Paul C. Quinn

 Managing Editor
 Susan Gubernat

 Technical Editor
 Robert M. Ryan

 Senior Editor
 Peg LePage

 Review/New Products
 Kerry J. Lanz

 Editor
 Cynthia K. Carr

 Copy Editor
 Robin Florence

 Proofreader
 Peter Bjornsen

 West Coast Editor
 James Forbes

Advertising

(415) 328-3470

Sales Manager/Northeast Paul Boulé Sales Representative (800) 441-4403 (603) 924-7138 Southeast and Central Barbara Alvarez Sales Representative (800) 441-4403 Northwest Sales Donna Pomponi Representative 1060 Marsh Road Menio Park, CA 94025 (415) 328-3470 Southwest Sales Charles Durham Representative 2082 South East Bristol Street Santa Ana, CA 92707 (714) 756-1984 Advertising Coordinator Kim Labbe (800) 441-4403 Marketing Services Michael Duran Manager

Design

Art Director Holly Fuette Production Supervisor Phyllis Pittet Production Assistant Cindy Boucher Ad/Graphics Production Fiona Davies

Production

 Manufacturing Manager
 Susan Gross

 Typesetting Manager
 Dennis Christensen

 Darkroom Manager
 Nathaniel Haynes


 Flim Preparation
 Robert M. Villeneuve Manager

 Graphic Services
 Dawn Matthews

 Supervisor
 Supervisor

CW Communications/Peterborough

Vice President/General Debra Wetherbee Manager Vice President/Finance Roger Murphy Assistant to VP/GM Matt Smith Assistant to VP/Finance Dominique Smith Director of Circulation William P. Howard Assistant Circulation Frank S. Smith Manager Direct & Newsstand Raino Wirein Sales Manager (800) 343-0728 Director of Credit, Sales, William M. Boyer and Collection Executive Creative Christine Destrempes Director Director of Public Michele Christian Relations Founder Wayne Green



The idea behind choosing a computerized SAT program over a manual is to save you from piles of paperwork. But surprisingly, two of the best-known programs come with big, fat manuals and only 2 or 3 double-sided disks.

When that much information is put into the manual, what's left to put into the computer?

Why not buy a computer program that's really a computer program? Buy The Perfect Score from Mindscape for just \$69.95.* It has 6 double-sided disks and a real skinny manual. It even has printout capability and a continuous on-screen clock. All this makes The Perfect Score more computerized


than those others.

Now, if this cold logic fails to convince you, perhaps an emotional appeal to your sense of patriotism and social consciousness will. Your choice is this. Either you buy their SAT, which kills innocent trees to make all that paper. Or you

buy our SAT with 6 disks and Save America's Trees.

The Perfect Score, \$69.95, from Mindscape

Circle 539 on Reader Service Card.



I D

The

E

R

New and Improved Apple

What could the folks in Cupertino do to make the Apple //e any better? It's already the computer of choice among educators and more than holding its own in the marketplace. Try adding three new ROMs and a 65C02 microprocessor. That's what Apple Computer is doing to improve //c and //e software compatibility, according to Peter Levy, Apple II Division Marketing Manager.

Dealers will begin to receive the upgraded //e system as soon as Apple exhausts its remaining 6502 inventory. The new //e will contain the //c's 65C02 microprocessor, and have two new monitor ROM chips and one new character-generator ROM chip. There will be no external changes.

Apple's hardware changes are meant to encourage software developers to write for the II family by making the Apple Mouse universal. The new ROMs will contain mouse-text characters and more graphics symbols. The ROMs and the 65C02 will let users size windows and create smoother animated graphics, imitating the Macintosh and Lisa.

Other new features these chips will provide are the ability to boot from a hard disk, support for BASIC programs written in upper- and lowercase, and the return of a miniassembler as a standard feature on the II.

According to Apple's marketing department, registered Apple //e owners will be able to purchase a field upgrade for the improvements for \$90.

Beep to the Beat

Care to make a little music? The International Musical Instrument Digital Interface (MIDI) Association can set the tempo. MIDI, a nonprofit organization, promotes the development of music/computer interfacing. According to President Karen Rockey Morin, the group serves as a clearinghouse for information for those interested in combining musical skills with computer technology.

With more and more musicians taking advantage of the computer—for composition or performance—many have technical questions, but don't know where to turn for the answers.

"[Salespeople] at a computer store don't necessarily know music, and people who know music don't necessarily know computers. We put it together," Morin says.

Morin's organization also tells members what music software or hardware is available for the Apple and where they can find it. "[The response] has been just positive," she says. "No one else can do this for them."

S

R

E

Manufacturers, software developers, retailers, musicians, and computer users comprise MIDI's worldwide membership. Members receive a monthly newsletter that reviews the latest hardware and software for musical interfacing. It also features special events, a question-and-answer column, and other MIDI-related topics.

A technical hot line, accessible on Mondays, Wednesdays, and Thursdays, answers callers' questions. For those with less immediate problems. MIDI sponsors a data base and an electronic library filled with musical interfacing information. Special services, publications, and materials are available at an additional charge.

If you're a computer musician and interested in MIDI, contact Morin at 11857 Hartsook Street, North Hollywood, CA 91607, (818) 505-8964.



edited by Cynthia Carr



Yours for the Asking

Mac owners take heart. InfoWorld recently voted the Apple Macintosh 1984's "Hardware Product of the Year." But while the machine receives plaudits, its lack of available software is enough to discourage the most enthusiastic owner. All is far from lost, however, because The Public Domain Exchange has been hard at work collecting software for the Mac.

Judy Rosenthal of The Public Domain Exchange says her project started after people at computer shows kept asking for hard-to-find Apple and Macintosh public-domain software. She notes that while there was a lot for IBM computers, there was very little for the Apple and even less for the Mac.

Rosenthal's listings differ from other public-domain sources in that they don't merely list filenames; they describe each program on the disks. That way there are no surprises or disappointments after you order.

"People want to know what does it [the program] really do," she says. "The description tells them exactly what programs are on the disk. This is the uniqueness of our publicdomain software catalog."

The Public Domain Exchange offers 30 disks, at \$10 each, for the Mac. Rosenthal says the most popular programs include business- and home-finance, communications. code-cracking, and font styles. For \$1, the organization will send you a listing of its Mac software. An introductory set of three disks and a catalog costs \$28. The Exchange has also written a book, scheduled for May release, entitled The Best of Apple Public Domain Software-programs for the Mac and the Apple.

If you'd like the Mac listing, or one for the Apple II family, write to The Public Domain Exchange at 673 Hermitage Place, San Jose, CA 95134, or call (408) 942-0309.

Ionic Health Hazard

There was a time when behavioral changes were explained by psychological disorders. Not any longer. A Swedish occupational hygienist attributes some behavioral change patterns and diseases to video display terminal (VDT) use.

Dr. Eugen Ungethum at the Centre for Occupational Hygiene Physical Branch, Sahlgren Hospital, Gothenburg, Sweden, reports that VDT use forms a high-voltage static electric field between the screen and the operator. According to Ungethum's research, the voltages cause measurable atmospheric effects in the workspace.

His study also shows that this highly charged field decreases small air ion density—an imbalance some scientists consider responsible for disease and behavioral change patterns.

Ungethum, who has been studying the effects of VDTs in the workplace since 1978, considers his findings "of fundamental importance in the field of occupational air hygiene."



Keep 'Em Rolling

Things are moving at Apple Computer where the two-millionth Apple II personal computer has rolled off the assembly line at Apple's Carrollton, Texas, manufacturing plant.

Demand for the trusty II keeps business hopping. According to Del Yocam, executive vice-president and general manager of the Apple II division, one Apple II comes off the line every six seconds each working day. "Production and sales of the Apple II product line are currently at all-time highs in the product's seven-year history," Yocam says. "Both the Apple //c and the Apple //e are selling strongly in the consumer-retail channel, while the Apple //e continues to be the computer of choice in the education market.

Making news of interest to inCider readers? Alert The Cider Press at 80 Pine Street, Peterborough, NH 03458.

How to Buy a Printer

by Jon Voskuil

he salesperson was right. Look at those sleek lines, the dynamic design, the options galore. But don't get drawn in by looks. Check under the hood. Take it for a test spin. How do you turn this printer on, anyway?

Buying a printer, like buying a car, is no easy task, and you should sit down and think about what you want before you set foot in a store. No printer does everything well. If it prints graphics, it probably isn't good for formal correspondence. If it's good for correspondence, it may be agonizingly slow for long program listings.

We've gathered information on printers that cost \$500 or less—money that buys a lot more printer now than it did a few years ago. The more you know about printers, the better you'll be able to choose the one for your needs. So before you go shopping, bone up on basic terminology, printer features, and options.

The Choice Is Yours

A printer produces a character as a pattern (matrix) of dots that resembles the character or as the complete character formed by a molded piece of metal or plastic. Although dot-matrix printers are usually strong on speed, economy, and versatility, they have difficulty making a pattern of dots look as sharp and refined as a molded character. A dot-matrix printing head contains rows of pins, wires, or ink jets, one just above another, facing the paper. In the pin version, the most common, an electromagnet behind each pin makes it strike the paper through a ribbon. By moving the head across the paper and "firing" the pins, the printer forms a line of characters.

At worst, dot-matrix characters are crude, distinctly dotty, and hard to read. Some printers don't even have a pin that prints below the line, so characters with descenders (g, j, p, q, y) are raised up.

Most matrix characters aren't that bad, however, and some are quite good. A printhead with many small pins can form a better-looking character than one with fewer, larger pins. Most heads have at least eight; some have the rows staggered to print overlapping dots. Even those with a single column of pins may overlap dots by reprinting the line one-half dot lower on the paper.

Among the available printing modes, the crudest and fastest is draft mode. Other modes produce sharper characters, but at a slower speed. Such enhanced modes are often called report, correspondence, or near-letter-quality. If a matrix printer claims letterquality status (the highest praise), don't believe it until you see it.

The other way to print characters is by making an imprint of a molded

Before you leave for the computer store, know exactly what you need in a printer. Here's a pre-purchase guide written by veteran *inCider* reviewer, JonVoskuil.

Centimonics of

perente three different application realing the paper through the parts character, most often found on a daisy wheel-a light plastic or metal wheel with dozens of flat, flexible spokes radiating out from a central hub. It looks like, well, a daisy. At the end of each spoke is a molded character or two. The wheel is mounted vertically on a shaft that spins to put any character in the 12 o'clock position, facing the paper. An electromagnetic hammer then strikes the spoke from behind to print the character.

When it comes to print quality, the one area where dot-matrix printers struggle, daisy-wheel printers excel. In contrast, their weak areas tend to be those where matrix printers are strong: speed, versatility, and economy.

Let's Talk Numbers

Printer speed is measured in characters per second (cps). Slower daisy printers chug along at around 10 cps; faster ones reach up to 50 cps. Matrix printers rank in a different class. The slowest ones match the fastest daisies; the fastest clock in at about 200 cps.

Speed ratings are generally accurate, but you must understand what they mean: Printers with the same speed rating are not always equal. Take a matrix printer rated at 100 cps. That number doesn't reflect its sustained printing speed but its maximum printing speed. Once it starts printing across a line at highest speed (and lowest print quality), it can continue at that rate until it stops for breath at the end of the line.

That leaves much unsaid. How long does it take to stop, change direction, and begin to print the next line? How quickly does the paper advance to the next line? Does the printhead waste time returning all the way to the left side before it starts to print the next line? Or can it print bi-directionally, so the next line starts printing right-toleft without delay? How many characters per inch is it pumping out at maximum speed? Is the speed different for various print densities?

And don't forget character quality. If the printer can produce 100 draft-quality characters per second, how many near-letter-quality characters can it produce in the same second? Many matrix printers make two passes in the same direction across a line to produce clearer characters, but that slows them down a lot-50 to 75 percent.

Besides mechanical speed constraints, there's one of another kind. Most printers have a buffer-a small amount of memory that holds characters to be printed while the printhead

"In print quality, matrix printers struggle, but daisies excel. In contrast. daisies are weak and matrixes strong in speed, versatility, and economy."

catches up. In a small buffer-just a single line's worth of characters-the printer may have to pause after every line while the buffer stocks new characters from the computer. A larger buffer avoids this problem.

Sprinting speed, then, is only a general indicator of true printing speed, or throughput. Determining the time it takes to churn out a 5000-word document isn't an easy task.

Of course, speed isn't your only concern. You need to consider three other features, closely related to each other: paper width, character spacing, and columns.

All printers handle standard, 81/2inch typing paper. Some have wider platens for 11-inch or 14-inch paper. Platen width may be an important consideration when you print spreadsheets or items that need to cram a lot of information onto each line.

Character spacing, or pitch, determines how many characters you can print on a line. Character clarity and readability are affected by character spacing.

How Much Fits in an Inch?

Most printers offer both 10 and 12 characters per inch (cpi), and others supply an additional compressed pitch of about 16 cpi. There are printers that can double each character's width so the pitch becomes 5, 6, or 8 cpi. Proportional spacing, another feature, gives work a typeset appearance.

A printer may be rated according to the number of columns, or characters, it prints on a line. At 10 cpi, an 81/2inch page holds 85 characters or columns across. Usually the maximum is 80 columns, leaving a ¹/₄-inch margin on each side. At 12 cpi, the same 8inch line holds 96 characters. And at 16.5 cpi, you get 132 columns. This last is a kind of magic number, carried over from larger machines that print 132 columns at 10 cpi on 14-inch paper. Note that 16.5 cpi isn't the easiest pitch to read, but it's useful when you need to compress large charts onto standard paper.

Up for the Pitch

With most printers, your computer must send one or more special control characters to change from one pitch to another-and there's little standardization. Also, some printers let you flip a panel switch to change pitch.

Line spacing doesn't mean double or single spacing; rather, it's the distance between each single-spaced line. In other words, it's the number of single-spaced lines per inch. The usual spacing is 1/6 inch, for six lines per inch or 66 lines on 11-inch paper. You may have the option to change this to 1/8 inch. Depending on your printer, you may specify any spacing up to a limit-say, up to an inch in increments of 1/48 inch.

Pick a Character

On daisy printers, you can change the style of the printed characters by changing the print wheel. Wheels, available in 10, 12, and 15 pitch, come in a variety of typefaces or fonts-even foreign alphabets and scientific symbols. Matrix printers may also be able to print more than one font. Some print italics; others let you define new characters not included in the printer's memory or in a font.

By means of control characters sent by the computer, most printers can underline characters or print in boldface. Printers capable of superscripts or subscripts back up or advance the paper a half-line, print the characters, and then return to the base line. Others can print half-height characters in the upper or lower half of the normal line space.

Feeding Time

There are three different approaches to feeding the paper through the printer: friction, pin, and tractor. Friction feeding is most useful with single sheets and with continuous rolls of paper. Spring-loaded rollers press the paper against the rubber platen on its under side, just like a typewriter. A retractable bail holds the paper against the platen just above the printhead.

Not all friction-feed mechanisms are alike. You won't want one that makes it hard to align the paper or that doesn't keep the paper straight.





YOUR FAITHFUL **NEW** COMPANION

SOFTYME, THE MAGAZINE ON A **DISK, BRINGS EXCITING NEW PROGRAMS AND** FEATURES TO YOUR HOME EVERY SINGLE MONTH.

Now, for about the price of a disk, you can receive a floppy that's chock full of fascinating programs for personal enrichment of the whole family. Monthly programs include: home finance, education, utilities, tutorials, entertainment, even adventure. Every SOFTYME issue brings you at least 12 new programs, plus plenty of electronic news and features. What's more, each program is unlocked, opening the door to fuller enjoyment of your Apple computer.

SOFTYME makes ordinary magazines seem, well, pretty ordinary. SOFTYME is friendly, interactive and totally absorbing. Like no other magazine, SOFTYME lets you evaluate your stock portfolio, write your own cookbook, learn a winning sports strategy or challenge a master in a quick hand

of cards. With SOFTYME you can follow the adventures of a fellow user charting new keyboard territory.

Start getting more out of your Apple II Series computer. Every single month.

Get SOFTYME. We deliver two sides of fun!

GUARANTEE

If for any reason SOFTYME doesn't meet your expectations, return your first issue to us for a full refund.

Take Advantage Of This Introductory Offer!

For immediate delivery, call us anytime at (401) 849-4925. MasterCard or Visa accepted.

MAIL YOUR ORDER TO:	Softyme Circulations PO Box 299 Newport, RI 02840
YES! I'd like to join the S	OFTYME family of users.
Please send me 🔲 1 month fo	r only \$8.50
3 months \$24.00	months \$36.00

2 monuis \$24.00	
12 months \$54.00 -	- save \$48.00!

(Add \$12.00 per year in foreign countries, except Canada and APO)

Name

Street _____

City___

State_____

Payment enclosed (please make checks payable to SOFTYME).

MasterCard Visa Card No. _____ Exp. Date ____

Zip___

Circle 314 on Reader Service Card.

SOFTYME is the registered trademark of Viking Data Base Technologies, Inc. Apple is the registered trademark of Apple Computer, Inc. SOFTYME uses DOS 3.3 and runs on Apple II+, Ile and Ilc.

Pin feeding is used with fan-folded paper that has holes along the sides. The holes mate with pins at both ends of the platen, so the paper is pulled through evenly. (The paper width must match the pin spacing.)

Tractor feeding, although similar to pin feeding, is a bit more elaborate and versatile. The tractors mate with the same paper holes that pins do, but the

> tractor mechanism is separate from the platen roller and adjusts to fit paper widths. This is the best mechanism if your printing tasks vary to include things like mailing labels and multipart forms.

> All printers can feed paper by friction. Some come with a pin feeder as well, but usually tractor feeding is an extra-cost option. If you need tractor feeding, be sure it's available for the printer you're considering. A few printers also offer automatic feeders for sheets of paper.

The Graphics Touch

Most matrix printers print graphics as well as characters. Daisy printers can print crude graphics using the period to form a pattern of dots, but aren't really suited to graphics. To print graphics, you need the right printer and the right interface card and program. Printers differ in the way they form dot patterns, and you must be sure your computer, program, printer card, and printer are all compatible.

Since color printing is new, not many users or companies have had much experience with it. A few matrix printers can use multicolor ribbons to add color to characters and graphics. Remember: Even if you have a color printer, you must have the appropriate program to generate the printout or the color feature is worthless.

How Do I Plug It In?

There are two kinds of printer interfaces, or ways to connect your printer to the computer. The parallel, or Centronics-compatible, interface is pretty standard. You need a parallel printer interface for your computer and a connecting cable with parallel-type connectors at each end. The serial, or RS-232, interface can be trickier. Not only do you need a serial interface for your computer and a connecting cable with serial-type connectors, but the cable may need to be specially wired. Make sure all the parts work together before you take them home.

One kind of interface is as good as another; many printers come with both though rarely with cables or the interface card. Plan to spend at least \$75 for these items.

Things That Go Wrong

Ribbons wear out, daisy wheels break, and printheads eventually die of exhaustion. Ribbon cartridges are easy to replace, but may be expensive. Ribbon spools are harder to replace, but less expensive than cartridges. Every printer takes a specific ribbon, so you have no choice about the ribbon type—just be aware of the cost. Manufacturers may quote an estimated ribbon life, but that depends on how dim the printing is before you consider the ribbon worn out.

Matrix printheads are durable, but not immortal. You may be able to replace matrix printheads yourself and save on labor cost.

Does It Bite?

You can only judge some things about a printer in person:

• How easy are the controls? Are they conveniently placed and clearly marked? Are seldom-used switches still accessible without disassembling the printer?

• How smoothly does the feeding mechanism work? Does it fight you or help you? Does the paper tend to stick or jam?

How much noise does the printer make, and is the pitch bothersome to your ears? How much does it vibrate?
How easy is it to replace the ribbon and the daisy wheel? Is it a messy job?

Decision Making

Any printer you buy will involve a compromise between its advantages and disadvantages. If letter-quality appearance is a must, you need a daisy printer, but you'll sacrifice a matrix printer's speed and versatility. If you're after letter quality but can't tolerate 10 or 15 cps, you'll have to spend more for a higher-speed daisy printer. If draft quality or near-letter quality is good enough, you'll be happiest with a matrix printer.

When you shop, print samples from different machines. Keep in mind what you need as you size up their features, so you don't buy more or less than you need.

Write to Jon Voskuil at 75 Union Street, Milford, NH 03055.

"Even if you have a color printer, you must have the appropriate program to generate the printout."

Manufacturers

Alphacom 2323 South Bascom Avenue Campbell, CA 95008 (408) 559-8000

Apple Computer 20525 Mariani Avenue Cupertino, CA 95014 (408) 996-1010

Axiom 1014 Griswold Avenue San Fernando, CA 91340 (213) 365-9521

Blue Chip Electronics 2 West Alameda Drive Tempe, AZ 85282 (602) 829-7217

BMC Computer 16830 South Avalon Boulevard Carson, CA 90746 (213) 515-6005

Brother International 8 Corporate Place Piscataway, NJ 08854 (201) 981-0300

C. Itoh Electronics 5301 Beethoven Street Los Angeles, CA 90066 (213) 306-6700

Centronics Data Computer One Wall Street Hudson, NH 03051 (603) 883-0111

Comrex International 3415 Kashiwa Street Torrance, CA 90505 (213) 530-2528

DataPort 5525 Olinda Road Building A El Sobrante, CA 94803 (415) 223-3658

Dynax 6070 Rickenbacker Road Commerce, CA 90040 (213) 727-1227

Epson America 2780 Lomita Boulevard Torrance, CA 90505 (213) 539-9140

Ergo Systems 26254 Eden Landing Road Hayward, CA 94545 (415) 786-3746

Facit 9 Executive Park Drive Merrimack, NH 03054 (603) 424-8000 Fujitsu America 3055 Orchard Drive San Jose, CA 95134 (408) 946-8777

Hewlett-Packard 1020 Northeast Circle Boulevard Palo Alto, CA 94304 (408) 257-7000 ext. 2447

Inforunner 431 North Oak Street Inglewood, CA 90302 (213) 672-4848

Juki Office Machine 299 Market Street Saddle Brook, NJ 07662 (201) 368-3666

Mannesmann Tally 8301 South 180th Street Kent, WA 98032 (206) 251-5507

NCR 1700 South Patterson Boulevard Dayton, OH 45479 (513) 445-5000

Okidata 532 Fellowship Road Mt. Laurel, NJ 08054 1-800-OKIDATA

Panasonic Industrial Information Systems 1 Panasonic Way Secaucus, NJ 07094 (201) 348-5337

Personal Micro Computers 275 Santa Ana Court Sunnyvale, CA 94086 (408) 737-8444

Smith-Corona 65 Locust Avenue New Canaan, CT 06840 (203) 972-1471

Star Micronics #3 Oldfield Irvine, CA 92714 (714) 768-4340

TTX 3420 East Third Avenue Foster City, CA 94404 (415) 341-1300

Xerox P.O. Box 24 Rochester, NY 14692 (716) 423-5078

Buyer's Guide to

			dard face		ſī	nide Stranger	i Surandi Milanda Kongari		
Daisy-Wheel	Price	Parallel	Serial	Optional Interface	Maximum Speed (Characters Per Second)	Characters Per Inch'	Proportional Spacing	Memory Buffer	Variable Line Spacing
Alphacom Alphapro	\$399.95		- The	P,S	20	10, 12, 15	•	.1K	•
Brother HR-15	\$499.00	•	•	0.4542	17	10, 12, 15	•	ЗК	•
Comrex CR2	\$499.00	•	alore a	S	20	10, 12, 15	•	ЗК	•
DataPort LQ	\$295.00	•	1. 1949	S. Conto.	15.3	12	•	8K	٠
Juki Model 6000	\$295.00	•		S	10	10, 12, 15	Sora a	Set et et	•
Star PowerType	\$499.00	•	•	stubrd	18	10, 12, 15	•	1 line	-
TTX 1014	\$499.00	•	•		14	12, 13, 14	•	est onthe	•
Thermal/Other									
Alphacom Traveler ⁴	\$199.95	ekare (U		P,S	60	10	i createi Sarite	1 line	•
814	\$169.95	Slage		P,S	80	10	C.S.C.	1 line	•
Apple Silentype	\$395.00		•		40	10		Doles Per	•
Scribe ⁵	\$299.00	States (•		80	10, 17		1 line	•
Brother HR-55	\$225.00	•	•	1.1	30	10, 12, 15		1K	•
Dynax Fortis DX5 ⁵	\$225.00	•	•		30	10, 12			•
Ergo Hush 804	\$159.00	•	•	1413	80	4.5, 6, 9	•	1 line	•
Hewlett-Packard ThinkJet®	\$495.00	•			150	6, 10.7, 12, 21.3		1K	
Okidata Okimate-205	\$268.00	•	ding.	(that it	80				
Star Micronics STX-804	\$199.00	•		S	60	5.5, 11		1 line	A second
TTXpress ⁴	\$199.00	•	•	Then	40	5, 10, 20	•	.5K	•

1 All these printers use standard 8.5" wide paper. To calculate the number of columns of print, multiply the characters per inch by 8.5.

2 K = thousand; M = million

4 Thermal

5 Thermal transfer

6 Ink-jet7 Ink cartridge

Under-\$500 Printers

	Standard aper Fee							Rib	bon		not bar which to a topom
Friction	Tractor	Sheet	Boldface	Italics	Underlining	Superscript/Subscript	Graphics	Character Life ²	Cost	Weight in Pounds	Other Features
•			•	•	•	•		300K	\$6.50	18	
•			•	•	•	•		150M	\$5.95	19	AND IN THE REAL PROPERTY OF
•			•	•	•	•		60K	\$5-6	20	Converts to typewriter
•			•	•	•					6.3	No ribbon, but inked rollers; alternate character sets
•			•		•	•				15	Alternate character sets
•									\$5.00	22	Alternate character sets
•	•				•	•	•	80K	\$6.49	17.2	Alternate character sets

•					•		•			5.5	No ribbon, but special paper; rechargeable batteries; AC adapter
•					•		•			7	No ribbon, but special paper
al a		•			•	•				6	No ribbon, but special paper
	•		•	•	•	•	•	85K	\$7.00	14.1	Alternate character sets; color compatible
•			•	•	•	•	•	50M	\$3.50	4.5	Four D batteries; AC adapter
•						•	•	50K	\$3.50	3.5	Alternate character sets; four D batteries
			•				•			2.5	No ribbon, but special paper; alternate character sets
•	•		•		•		•	1M7	\$7.95	5.5	Foreign language sets
•	•	•	•			•	•			6	Color printing
•							•			7.7	No ribbon, but special paper
•					•		•			2.2	No ribbon, but special paper; four C batteries; AC adapter

			dard face		6				
Impact Dot-Matrix	Price	Parallel	Serial	Optional Interface	Maximum Speed (Characters Per Second)	Characters Per Inch ⁴	Proportional Spacing	Memory Buffer	Variable Line Spacing
Axiom-Seikosha GP-550AP	\$369.00	•			86	12, 17	•	1 line	
GP-250X	\$499.00	•	•		50	10	•		•
Blue Chip M120/10	\$240.00	•		S	120	10, 12		3 lines	•
BMC BX1000	\$299.00	•	•		100	10		2К	•
Brother M-1009	\$249.00	•	•		50	10, 12, 15		1K	•
C. Itoh 8510B	\$495.00		10	P,S	120	5, 6, 8.5, 10, 12, 17	•	2K	•
Centronics GLP	\$299.00	•		S	50	5, 8.5, 10, 17		2К	•
DataPort DM	\$225.00	•	•	N.S.A	30	10	•	5K	•
Dynax DM5	\$235.00	•	1.100	1.	50	5, 8.5, 10, 17			•
Epson RX-80	\$269.00	•		S	100	10, 12, 17.6		1 line	•
RX-80 FT +	\$369.00	•		S	100	10, 12, 17.6		1 line	•
RX-100	\$499.00	•	-04.55	S	100	10, 12, 17.6		1 line	•
Facit 4510	\$495.00	•	•		120	10, 12, 17		2K	•
Fujitsu DotMax-9	\$499.00			P,S	180	10, 12, 17.1	•	2K	•
Inforunner Riteman 2C	\$349.00	P 363	•		120	5, 8.5, 10, 17	-	1 line	•
Riteman R64	\$399.00	•			120	5, 8.5, 10, 17		1 line	•
Riteman F +	\$399.00	•		S	105	5, 6, 8.5, 10, 12, 17	•	2K	•
Mannesmann MT80 Spirit	\$269.00	•		S	80	10, 16.5		2К	•
NCR 6411	\$495.00	•			120	5, 6, 8.5, 10, 12		2K	•
Okidata Microline 92	\$499.00	•	- Call Col	S	160	10, 12, 17.1			•
Microline 182	\$299.00	•		S	120	10, 12, 17.1	•		
Panasonic KXP-1090	\$349.00	•			96	10	•	1 line	
KXP-1091	\$449.00	•			120	10, 12	•	1K	
Personal Micro Computers DMP-85	\$395.00	•			120	10, 12, 17	•	1.3K	•
Smith-Corona D100	\$295.00	•		S	120	5, 6, 8.3, 10, 12, 16, 17	•	1 line	•
Fastext-80	\$259.00	•		S	80	5, 6, 8.3, 10, 12, 16, 17		1 line	•
Star Micronics Gemini 10X	\$399.00	•		S	120	5, 6, 8.5, 10, 12, 17	1	10 lines	.•
Xerox Diablo P101	\$499.00	•			80	5, 10, 16.5	•	1K	•

All these printers use standard 8.5" wide paper. To calculate the number of columns of print, multiply the characters per inch by 8.5.
 K = thousand; M = million
 Pinfeed

	itandaro Iper Fee							Ribl	bon		
Friction	Tractor	Sheet	Boldface	Italics	Underlining	Superscript/Subscript	Graphics	Character Life ²	Cost	Weight in Pounds	Other Features
•	•	•	•	•	•	•	•	8000	\$14.95	16	Alternate character sets
	•						•			8.5	
•	•		•	•	•	•	•	1M	\$9-12	11	
•				•		•	•		\$4.25	18	
•	•		•		•	•	•	200M	\$4.25	6.6	
•	•		•	•	•		•	1M	\$7.50	18.1	
•		•	•	•	•	•	•	500K	\$4.25	6.6	Alternate character sets
•			•	•	•	•	•	162K	\$4.30	5.5	Four D batteries; AC adapter; alternate character sets
	•					•	•		\$3.80	6.6	Alternate character sets
	•		•	•	•	•	•	3M	\$14.00	13	Alternate character sets
•	•		•	•	•	•	•	3M	\$14.00	13	Alternate character sets
•	•		•	•	•	• .	•	3M	\$24.00	19.8	15.5-inch carriage; 15-inch computer paper
•	•				•		•	4M	\$4-12	20	Foreign character sets
•	•		•	•	•	•	•	2M	\$13.00	19	
•	• 3		•	•	•	•	•	1M	\$9.00	11	
•	• 3		•	•	•	•	•	1M	\$9.00	11	
•	•	•	•	•	•	•	•	500K		8.6	
•	•		•	•	•	•	•		\$12.00	11	
•	•	•	•		•		•	2M	\$4.00	18.7	Alternate character sets; optional communications interface
•			•	•	•	•	•			16	Alternate character sets
•			•	•	•	•	•			8.8	
•	•	•	•	•	•	•	•	4M	\$9.95	15.5	Foreign character sets
•	•	•	•	•	•	•	•	4M	\$9.95	15	Alternate character sets
•	•		•	2 Million	•	•	•		\$7.00	19	Foreign character sets
•	•				•	•	•	4M	\$16.95	18	Alternate character sets
•					•		•	1M	\$9.50	8.8	Alternate character sets
•				•	•	•	in the		\$2.49	15.4	Alternate character sets
•	•		•		•	•	•	2M	\$8.00	20.5	Foreign character sets

Flight Simulator II

Put yourself in the pilot's seat of a Piper 181 Cherokee Archer for an awe-inspiring flight over realistic scenery from New York to Los Angeles. High speed color-filled 3D graphics will give you a beautiful panoramic view as you practice takeoffs, landings, and aerobatics. Complete documentation will get you airborne quickly even if you've never flown before. When you think you're ready, you can play the World War I Ace aerial battle game. Flight Simulator II features include animated color 3D graphics aday, dusk, and night flying mode over 80 airports in four scenery areas: New York, Chicago, Los Angeles, Seattle, with additional scenery areas available = user-variable weather, from clear blue skies to grey cloudy conditions = complete flight instrumentation = VOR, ILS, ADF, and DME radio equipped = navigation facilities and course plotting = World War I Ace aerial battle game a complete information manual and flight handbook.

See your dealer... or write or call for more information. For direct orders enclose \$49.95 plus \$2.00 for shipping and specify UPS or first class mail delivery. American Express, Diner's Club, MasterCard, and Visa accepted.



SubLOGIC Corporatio 713 Edgebrook Drive Champaign IL 61820 (217) 359-8482 Telex: 206995

Apple or Apple II × Apple II × Apple IIc

Circle 156 on Reader Service Card.

Circle 190 on Reader Service Card.

When Bucky Fuller talked about doing more with less, he didn't mean less information. Quite the contrary: he thought there was far too much guessing going on, and precious little finding out. His idea was to find out everything possible about a subject, every fact from every conceivable point of view, and then make sense out of it. He abhorred the time-honored practice of making decisions with half baked information. Bucky saw this clearly: if you have the wrong information ... you will solve the wrong problem. Or you will blow the whole thing. The trick is to have the information. More not less. That's what the computer age is all about—fast abundant information. Most of us just keep using computers as turbo typewriters or calculators, though, and never think once about information power. Only 20% of the people with Apples even have modems. (It's enough to make Bucky stir in his grave.) Computers talk very fast to other computers. They talk on the phone through modems. Most of the important and/or rare information in the world is in a computer somewhere, and you can reach it from your desk. The question is: why do you sit there missing it ... when you could be Zooming into it?

R. BUCKMINSTER FULLER, Architect, Inventor, Author, Educator and Early Data Freak.

ONLY THE ZOOM/MODEM IIe gives you all the bardware and software you need to go online, in one package: 1) Plug-in 300-baud modem board includes auto-dial in tone or rotary, auto-answer, monitor speaker, 100% Micromodem IIe compatibility, and more. 2) Communications software provides text trapping and disk storage, with DOS and ProDOS compatibility. 3) Over \$200 worth of memberships and connect-time for three of the best, most useful information services: Dow Jones, NewsNet, and Delphi. 4) A Directory of 100 ways to use your modem (just for starters!) 5) A ZOOM Hot Line operator, to belp you personally, if you bave a question you can't answer yourself. ("How do I turn on the modem?" or "How can I find out about five-legged astropoids?") 6) Suggested Retail Price \$179. With Advanced Communications Software \$229. 7) Full 2 year warranty.

Call us for the name of your nearest Authorized ZOOM Dealer: 800-631-3116 or 617-423-4236 in Massachusetts.



ZOOM/MODEM IIe D For the Apple II, II + and IIe Computers © 1985 ZOOM Telephonics. Inc., 20⁻⁷ South Street, Boston, MA 02111

Select-a-File

This DOS 3.3 utility makes program selection automatic—even for the new computer user.

🌈 by Paul Van Bloem

f you have ever been deep in a project when someone in your family has needed help to get a program running, you know it can be an aggravation to both you and to them. I decided to put my Apple itself to work to solve this problem. I wrote a program that, when booted up, presents a clear and descriptive list of the programs on the disk and provides a simple way to run them.

Of course, several programs on the market already perform this task in different ways. Beagle Bros has a couple, for example, and your user's group probably has several, too. But I decided that writing my own would allow more versatility, and, besides, the programming would be fun.

The finished program, Hello Menu (see the **Program listing**), is saved as the hello program on a disk; when the disk is booted, it automatically presents a menu of the programs on the disk. Then, selecting an item on the menu automatically RUNs, BRUNs, or EXECs the corresponding program.

Let's say you have a disk with a number of games on it. Figure 1 shows the catalog of such a disk: one hello program, one binary game, three Applesoft games, and three Applesoft games with subsidiary files (TANK uses TANK.NOISE and TANK.PIC, ANI-MALS uses ANIMALS.FILE, and CHICKEN uses OBJ.CHICKEN and CHICKEN.PROG). Note that the 13 files in Figure 1 do not mean there are 13 menu choices. You want your family and friends to choose from a menu similar to the one shown in Figure 2, which doesn't include the subsidiary files listed in Figure 1.

What You Do

Type in Hello Menu, following the line descriptions in the **Table** to understand how the program works. (Note that lines 80–99 and 9999 involve choices as you type.) Save the program as the hello program on your disks. Then, lock all the programs you want to show up on the menu, and make sure all the others—including the hello menu—are unlocked. Now, when your friends boot the disk, Hellc Menu will load and display a menu for them to choose from. To choose a pro gram, they just press its letter, or X to exit the program (see **Figure 2**). Note that the options are shown in inverse.

I suggest you give your files descriptive names. These names will help your friends decide if this is the game they want, and since your friends don't have to type the name of the file to run it, the longer name won't slow them down.

An Added Feature: A Prompted Reset-Boot

If you or your friend accidentally boots the wrong disk or decides to switcn from one program to another in midstream, it simplifies things if there is an easy way to boot another disk. If you have an Apple //e or //c, you can reboot with an open-apple-control-re-



Looks like a Ferrari. Drives like a Rolls. Parks like a Beetle.



Ask your computer dealer to let you test drive the all new Indus GT.™

The most advanced, most handsome disk drive in the world.

Flip its power switch and ... Turn your Atari into Ferrari. Unleash your Apple. And now turbocharge your Commodore.

Looks like a Ferrari.

The Indus GT is only 2.65" high. But under its front-loading front end is slimline engineering with a distinctive European-Gran flair.

Engaging its AccuTouch[™] buttons lets you control the LED-lit CommandPost[™] Marvel at how responsive it makes every Commodore, Apple and Atari personal computer.

Drives like a Rolls.

Nestled into its soundproofed chassis is the quietest and most powerful disk drive system money can buy. At top speed, it's virtually inaudible...whisper quiet.

Built into each Indus GT is a perfect combination of craftsmanship and advanced engineering. Luxurious styling reflects the personal tastes of each GT owner. And each GT comes with the exclusive GT DrivingSystem[™] of software programs.* Worldclass word processing is a breeze with the GT Estate WordProcessor.[™] Your dealer will describe the two additional programs that allow GT owners to accelerate their computer driving skills.

Now Available For APPLE IIC

Also, the Indus GT is covered with the GT PortaCase.[™] A stylish case that conveniently doubles as a 80-disk storage file.*

Parks like a Beetle.

The GT's small, sleek, condensed size makes it easy to park.

A WarrantyPlus[™] package is included with every Indus GT, featuring full year parts and labor on the complete drive train.

Drive home a winner and park an Indus GT next to your personal computer.



The most advanced, most handsome disk drive in the world.

© 1985 Indus Systems, 9304 Deering Avenue, Chatsworth, CA 91311. The Indus GT is a product of Indus Systems. Atari is a registered trademark of Atari, Inc. Apple is a registered trademark of Apple Computer, Inc. Commodore is a registered trademark of Commodore Business Machines, Inc.

^{*}Included as standard equipment.

For dealer information, call (818) 882-9600.

Circle 87 on Reader Service Card.

Program listing. Hello Menu. Lines 80–99 are the optional routine providing the reset-boot.

REM ***** ø REM * HELLO MENU 1 REM * 2 REM * COPYRIGHT (C) 1984 * 4 REM * PAUL VAN BLOEM 5 6 REM * PO BOX 459 REM * GLENWOOD LANDING, 7 REM * 8 NEW YORK 11547 9 REM PROGRAM GIVES MENU OF 10 ALL LOCKED FILES ON A 11 REM 12 REM DOS 3.3 DISK, AND ALLOWS ONE TO BE RUN 13 REM WITH A SINGLE KEYPRESS REM 14 POKE 1010,0: POKE 1011,3: POKE 1012,166 80 90 FOR I = 768 TO 834 91 READ J: POKE I,J NEXT I 92 DATA 32, 88,252,169, 11,133, 37, 32, 36,252 DATA 169, 15,133, 36,169,194, 32,237,253,169 DATA 207, 32,237,253, 32,237,253,169,212, 32 93 94 95 DATA 237,253,169,191, 32,237,253, 32, 12,253 DATA 201,217,208, 6, 32,237,253, 76, 0,198 DATA 201,206,208,239, 32,237,253,169, 22,133 DATA 37, 32, 36,252, 76,208, 3 96 97 98 99 REM GET CATALOG ON SCREEN 100 HOME : GOSUB 1000 11Ø POKE 44452,255: POKE 44513,67 12Ø PRINT CHR\$ (4)"CATALOG" POKE 44452,22: POKE 44513,2 130 14Ø REM FIND FILE LIST ON SCREEN 200 210 B = PEEK (37):T = 5IF B = 23 THEN FOR T = 1 TO 5:V = T: IF FN SC(5 22Ø) = 160 THEN NEXT T REM WRITE TITLE (A\$) 25Ø READ A\$ 26Ø IF T > 2 THEN VTAB 1: POKE 35, T - 1: CALL - 958 270 : POKE 35,24: VTAB T - 2: HTAB 21 - (LEN (A\$) / 2): INVERSE : PRINT A\$: NORMAL IF T < = 2 THEN AS = LEFTS (A\$,23):A\$ = MID\$ (SP\$,1, INT ((23 - LEN (A\$)) / 2)) + A\$ + SP\$: INVERSE : FOR I = 1 TO 23: VTAB I: HTAB 38: PRINT " ; MID\$ (A\$,I,1);" ";: NEXT : NORMAL 280 REM GIVE EACH FILE A LETTER 300 31Ø FOR $I = \emptyset$ TO B - T VTAB I + T: HTAB 3: PRINT "..";: INVERSE 320 PRINT CHR\$ (I + ASC ("A"));: NORMAL : PRINT ".. 33Ø NEXT 340 400 REM GET CHOICE VTAB 24: IF B < 23 THEN VTAB B + 2 410 PRINT "PICK ONE (OR ";: INVERSE : PRINT "X";: NORMAL : PRINT " TO EXIT) ->"; 42Ø GET H\$: IF H\$ = "X" THEN PRINT "EXIT";: VTAB 23: 43Ø END IF HS < "A" OR HS > CHRS (B - T + ASC ("A")) GOTO **44**Ø 43Ø 450 PRINT H;:R = ASC (H\$) - ASC ("A") + 500 REM GET FILE TYPE OF CHOICE 510 V = R:F\$ = CHR\$ (FN SC(2) - 128) 520 C\$ = "RUN": IF F\$ = "B" THEN C\$ = "BRUN" ASC ("A") + T IF F = "T" THEN C\$ = "EXEC" 53Ø REM GET NAME OF CHOICE 600 REM FIND OUT HOW LONG NAME IS BY CHECKING BACKWAR 61Ø DS FROM RIGHT SCREEN EDGE 620 V = R: FOR E = 37 TO 9 STEP -(E) - 128) = " " THEN NEXT E - 1: IF CHR\$ (FN SC REM READ NAME IN ONE CHAR AT A TIME 63Ø 64Ø N\$ = "": INVERSE : FOR I = 8 TO E 65Ø N\$ = N\$ + CHR\$ (FN SC(I) - 128) VTAB R: HTAB 8: PRINT N\$: NEXT 660 67Ø NORMAL REM CLEAR SCREEN & RUN CHOICE 7ØØ Listing continued.

N(0:1=D)|:] DATABA Powerful, Flexible, Versatile -A FULL VersaForm DATABASE at a **Fantastic Price!** Everyone knows how effective a database can be. But until now, they've either been powerful but hard to use, or just simple personal filing systems. Now VersaForm has made the database both powerful AND easy to use. Because it's based on your own knowledge of business forms, you can tailor it to your own needs. And because it's a full-featured database, it can do the jobs that lightweights just can't handle **Proven In Thousands of Offices** For over 3 years, VersaForm has been used by manufacturers, bankers, doctors, farmers, and many others. It's THE program for serious business tasks such as invoicing, to your own needs. And because it's a fullfeatured database, it can do the jobs that lightweights just can't handle. VersaForm can: Prevent errors by checking entries before accepting them. Save time by doing calculations automatically. Print on existing pre-printed forms -· Sort on any item, indexed or not. Store up to 4,000 characters in each . record, up to 4,000,000 bytes per file. Produce the reports you need to manage your business. 30 Day/1 Year Guarantee If you're not fully satisfied with VersaForm, return it within 30 days and we'll refund your money Upgrade to our multi-file system, VersaForm XL, within one year, and get Full Credit for the price! Compare at over S Multi-File \$300. version \$99 (IBM PC Only) Note: Prices subject to change after 60 days. credit card members can order by phone Toll-Free: 1-800-538-8157 x: 880 In California, call: Toll-Free: 1-800-672-3470 x: 880 Applied Software Technology 1350 Dell Ave. Suite #206, Campbell, CA 95008 (408) 370-2662 Dept, IC-4 for the IBM PC (\$99) _____*(196K, 2 drives) Enclose check or money order with coupon Include \$4.50 for U.S. postage and handling, \$7.00 for C.O.D. California residents add 6.5% tax. (Allow 3-4 weeks for delivery. ____ My check or money order is enclosed. Charge my: ___ MasterCard ___ Visa __ C.O.D. Acct. No.: Expires: PLEASE PRINT CLEARLY Name _ Address _____ City ____ _____ State ____ Zip __ Phone _____ Sign here ____

set combination (or control-reset if you have disabled the reset key); but if you have a II or a II Plus, you need something to save wear on the on/off switch. My answer is a reset-boot, a technique used (for other reasons) in a lot of commercial programs.

The following line demonstrates the simplest form of reset-boot:

90 POKE 1012, PEEK (1011)

This fools the Apple into thinking it has just been turned on when you press the reset key. The Apple then boots a disk as it always does when it has just been turned on, and brings you to the menu. (Page 37 of the Apple II Reference Manual provides more information on this topic.)

Hello Menu uses a more complex version of the reset-boot. Hitting the reset key activates a machine-code program that is POKEd into memory by lines 80–99. The machine code is roughly equivalent to the following BASIC program:

10 HOME: VTAB 10: HTAB 18 20 PRINT "BOOT?"; 30 GET H\$: IF H\$ < > "Y" AND H\$ < > "N" GOTO 30 40 IF H\$ = "Y" THEN PR#6 50 END

This prompted reset-boot, unlike the one-line version, boots only if you answer Y to the BOOT? question. Otherwise it works like a normal reset.

It's very important that you type in the DATA statements in lines 80–99 correctly. To check your work, I suggest you add a temporary line 70 as follows:

```
70 X = 0: FOR I = 1 TO 67:
READ J: X = X + J:
NEXT: ?X: END
```

The correct value for X is 9554. If you get another value, you've made a typo somewhere. If you do get 9554, you have probably entered the DATA statements correctly.

If you don't reset-boot out of a program that is equipped with it, but run the program to its normal conclusion, the reset-boot will carry over into any program you run next. Watch out, because if reset-boot is in effect when you're writing a program and you hit reset before saving the program, all will be lost. Of course, including the reset-boot routine in the new program will avoid this problem.■

If you'd like a source listing of the reset-boot routine, or want other technical information, write to Paul Van Bloem at P.O. Box 459, Glenwood Landing, NY 11547. Reader response is also welcome.

DISK VO A 003 *A 030 *A 024 B 002 B 034 *B 084 *A 012 *A 028 *A 028 *A 028 *A 028 *A 028 *A 029 *T 003 B 011 A 022	LUME 254 HELLO STAR WARS SHOOT OUT TANK TANK.NOISE TANK.PIC SPACE INVADERS MONKEYS ANIMALS ANIMALS ANIMALS.FILE CHICKEN OBJ.CHICKEN CHICKEN.PROG	INCIDER PROGRAMS
	The second sector submittee descriptions	

Figure 1. The disk catalog as it normally appears.

Figure 2. The converted catalog that Hello Menu displays.

Listing continued.

IF R > 1 THEN FOR I = 1 TO R - 1: VTAB I: CALL -710 868: NEXT VTAB R: HTAB 38: PRINT " ": REM 3 SPACES 720 730 FOR I = R + 1 TO 24: VTAB I: CALL - 868: NEXT VTAB R: HTAB 1: PRINT SPC(7); HTAB 1: PRINT C\$ 740 75Ø PRINT : PRINT CHR\$ (4)C\$N\$ 999 END 1000 REM INITIALIZE FN SC(H) = PEEK (1024 + 128 * (V - 1) - 98)1010 DEF 4 * INT ((V - 1) / 8) + H - 1)": REM 20 SPACES 1020 SP\$ = 1099 RETURN 9999 DATA INCIDER PROGRAMS End of listing.

Table. Detailed program description.

Lines	Description
80-99	The reset-boot routine. These lines are optional.
100-140	Puts a catalog on the screen. POKE 44452,255 changes the number
	of files the Apple displays before awaiting a keypress. Usually it
	shows 22 and then waits; changing the number to 255 effectively
	eliminates the keypress wait. POKEing 44513 with 67 makes the
	Apple print only locked files in the catalog. Once these two POKEs
	are done, type CATALOG and then restore the two memory loca-
	tions to their usual values.
200-220	Determines the number of files on the screen and where they are
	located. B is set to the bottom row with a file on it, and T to the top
	row.
250-280	Writes the title (from the DATA statement on line 9999) across the
	top of the screen if there's room, or down the right side if there isn't.
	It's a good idea to limit your title to 23 characters, so it will fit along the right edge.
300-340	Starting with A, prints a letter next to each filename.
400-450	Gets your choice. If you choose X (to exit), the program ends; other-
400-400	wise, R is set equal to the row of your choice.
500-530	Gets the file type (A, I, B, or T) from the screen, and sets C\$ equal to
	the command necessary to execute that file type (RUN, BRUN, or
	EXEC).
600-670	Reads the filename (stored in N\$) from the screen and displays the
	name in inverse.
700-750	Clears the screen and then runs the selected program.
1000-1099	An initializing subroutine. The function in line 1010 will return the
	ASCII value of the character at line V, column H. To find what is at
	line 10, column 20, for instance, you would type:
	V = 10: PRINT FN PK (20)
9999	Put the title of your disk after this line, or leave it blank if you don't
	want a title.

Circle 86 on Reader Service Card.

What made over 100,000 Apple II owners fall in love with System Saver?

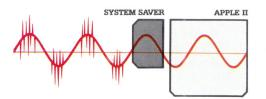
It's the most versatile, most convenient, most useful peripheral ever made for the Apple."

System Saver^{*} filters out damaging AC line noise and power surges.

70-90% of all microcomputer malfunctions can be traced to power line problems.^{*} Problems your System Saver guards against.

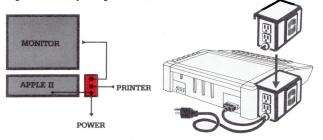
Power line noise can often be interpreted as data. This confuses your computer and produces system errors. Power surges and spikes can cause severe damage to your Apple's delicate circuitry and lead to costly servicing.

System Saver clips surges and spikes at a 130 Volts RMS/175 Volts dc level. A PI type filter attenuates common and transverse mode noise by a minimum of 30 dB from 600 kHz to 20 mHz with a maximum attenuation of 50 dB. You end up with an Apple that's more accurate, more efficient and more reliable



System Saver makes your Apple more convenient to use.

No more reaching around to the back of your Apple to turn it on. No more fumbling for outlets and cords to plug in your monitor and printer. System Saver organizes all your power needs.



It functions as a multi-outlet power strip with two switched outlets. Plus System Saver offers the ultimate convenience; a front mounted power switch for fingertip control of your entire system.

*PC Magazine: March 1983

System Saver is UL Listed. System Saver's surge suppression circuitry conforms to IEEE specification 507 1980, Category A. Available in 220/240 Volts, 50/60 Hz.

System Saver lets your Apple keep its cool.

Today's advanced peripheral cards generate heat. In addition, the cards block any natural air flow through the Apple IIe creating high temperature conditions that shorten the life of the Apple and peripheral cards.

System Saver's efficient, quiet fan draws fresh air across the mother board, over the power supply and out the side ventilation



slots. It leaves your Apple cool, calm and running at top speed.

So if you want to keep

damaging heat, line noise and power surges out of your system for good, pick up the only peripheral that's in use every second your computer is in use. The System Saver. You'll soon come to think of it as the piece Apple forgot.

Compatible with Apple stand



\$89.95 at Apple dealers everywhere.



251 Park Avenue South, New York, NY 10010 (212) 475-5200 Telex: 467383 KML NY

System Saver is a registered trademark of Kensington Microware Ltd. © 1984 Kensington Microware Ltd. System Saver is patent pending.

Note
than
than
than
than
than
than
than
than
than
than
than
than
than
than
than
than
than
than
than
than
than
than
than
than
than
than
than
than
than
than
than
than
than
than
than
than
than
than
than
than
than
than
than
than
than
than
than
than
than
than
than
than
than
than
than
than
than
than
than
than
than
than
than
than
than
than
than
than
than
than
than
than
than
than
than
than
than
than
than
than
than
than
than
than
than
than
than
than
than
than
than
than
than
than
than
than
than
than
than
than
than
than
than
than
than
than
than
than
than
than
than
than
than
than
than
than
than
than
than
than
than
than
than
than
than
than
than
than
than
than
than
than
than
than
than
than
than
than
than
than
than
than
than
than
than
than
than
than
than
than
than
than
than
than
than
than
than
than
than
than
than
than
than
than
than
than
than
than
than
than
than
than
than
than
than
than
than
than
than
than
than
than
than
than
than
than
than
than
than
than
than
than
than
than
than
than
than
than
than
than
than
than
than
than
than
than
than
than
than
than
than
than
than
than
than
than
than
than
than
than
than
than
than
than
than<

by Viktor Rubenfeld roDOS, the newest operating system for the Apple II family, offers powerful enhancements to both DOS 3.3 and Applesoft. Just as a variety of powerful disk utilities sprang up to assist DOS 3.3 users, many others will also become available for ProDOS users.

The ProDOS CATALOG command displays only the files contained in a single disk directory. Files in other disk directories, or in subdirectories of the directory being cataloged, are not displayed. For instance, Figure 1 shows a catalog of the primary disk directory (called the volume directory) on the EXAMPLES disk distributed by Apple with the reference manual Basic Programming with ProDOS. To find a given file, such as E.S.P., on this disk, you must individually catalog up to six directories: the volume directory and the subdirectories DIREC-TORY, PRACTICE, PROGRAMS, DATA, and EXTRAS. However, with PROCAT you can simultaneously display on screen or on a printer the names

of all the files on the disk, with each file indented under its own directory. The pathname required to find every file on the disk is also conveniently displayed. PROCAT will also let you locate any program on your disk, then load and run it with a single keystroke.

Type in PROCAT from the **Program listing**. Then, to use it simply respond to the following prompts as they appear on the screen:

• NAME OF VOLUME? Type in the name of the disk to be cataloged.


•80 COLUMNS? (Y/N) Type Y if you are using an 80-column display, N if you are using a 40-column display.

• SEEK PATHNAME FOR A SPE-CIFIC FILE? (Y/N) Type Y to seek a specific file, or N to catalog the entire disk. If you respond with Y, when PROCAT prompts NAME OF FILE?, type in the name of the file you are seeking.

• DIRECT OUTPUT TO PRINTER? (Y/ N) Type Y for a printed copy of PRO-CAT output, N for a screen display only. If you are a first-time user of Pro-DOS, when to use the leading and trailing slashes around volume names and filenames may confuse you. With PROCAT this isn't a problem: regardless of how you place the slashes, the program will reformat the input to meet its own requirements.

PROCAT begins by listing the files contained in the disk's volume directory. If it encounters a new directory file during this process, it will open it and list the files it contains, then return to listing the remaining files in the previous directory. Should the subdirectory itself contain directory files, PROCAT will open and list them in the same way.

Whenever PROCAT begins reading a new directory, it prints a row of asterisks to mark the point clearly. Immediately below this it prints the pathname it is using to find the files. The name of the directory file being listed is printed next, followed by the names of the files it contains. Subdirectory filenames are indented two columns:



Circle 40 on Reader Service Card. 26469994489966899 264691111116164816 N. The HBJ Computer Test **Preparation Series** This proven study method has helped thousands of students score higher on the SAT, GRE, and ACT. Each package contains: double-sided diskettes, a comprehensive review textbook, and a 50-page User's Manual. COMPUTER PREPARATION for the SAT® \$79.95 Available for: Apple, Atari, Commodore, IBM-PC, IBM-PCjr, and TRS-80. COMPUTER PREPARATION for the GRE® \$89.95 Available for Apple, IBM-PC, and IBM-PCjr. **COMPUTER PREPARATION**

for the ACT NEW! \$89.95 Available for Apple.

ORDER NOW! Ask for these HBJ programs at

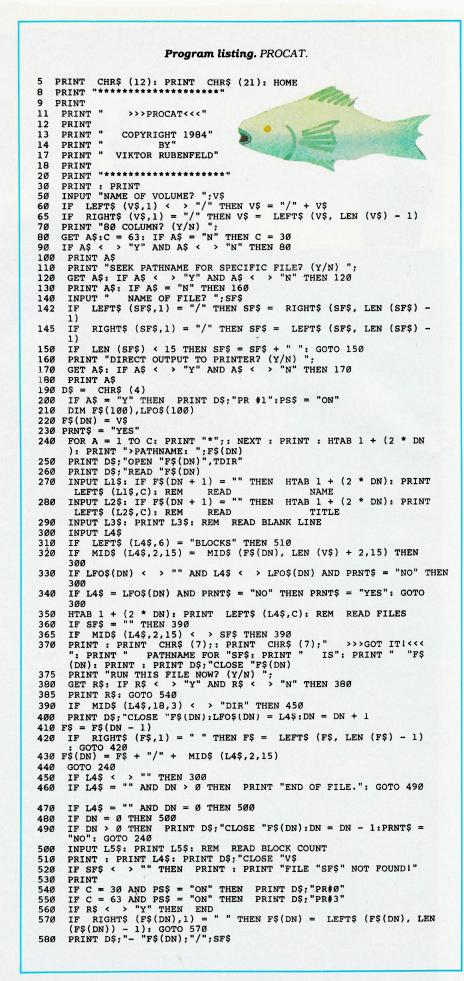
your local computer store or bookstore or call

800-54

for major credit card orders. In CA call collect 619-699-6335.

HARCOURT BRACE JOVANOVICH





ANNOUNCING. The easiest-ever database and graphing programs for kids.



Easy Graph™

A computer graphing program as easy to use as Bank Street Writer.™

- makes graphing as simple as filling in the blanks
- the entertaining tutorial leads you through each step in creating graphs
- creates and prints colorful bar graphs, pie charts, and pictographs
- the Resource Book offers a variety of interesting uses of Easy Graph for home, business, and school
- no commands or mathematics to know or memorize

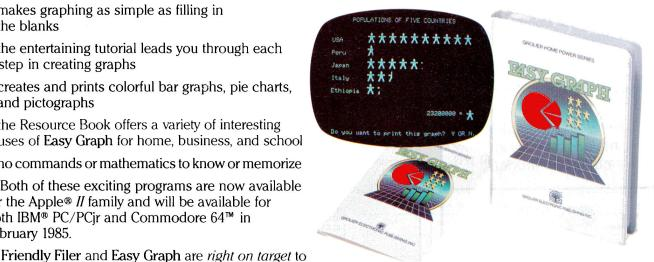
Both of these exciting programs are now available for the Apple® II family and will be available for both IBM[®] PC/PCir and Commodore 64[™] in February 1985.

Friendly Filer[™]

The easy-to-use yet powerful database management program that teaches kids (and adults) how simple database management can really be.

What sets Friendly Filer apart from other filing programs?

- the entertaining tutorial that takes the "mystery" out of database management by showing what it means to "manage data"
- the built-in practice database that uses interesting facts about animals-you "sort" and "select" curious facts and learn-by-doing
- the screen prompts there is never a question of what do I do next. Each screen tells you the next step.
- the easy-to-read documentation that answers questions and suggests new and interesting uses for Friendly Filer for home and school
- the bonus "Presidents File" on the reverse of the disk-valuable for history or government home study



meet the tremendous current interest in practical educational applications and productivity software. These programs are educationally sound and technically accurate - your guarantee of quality from Grolier Electronic Publishing, Inc. Call Toll Free (800) 858-8858.

Grolier Electronic Publishing, Inc.

SHERMAN TURNPIKE, DANBURY, CONNECTICUT, 06816 • (800) 858-8858 Apple is a registered trademark of Apple Computer, Inc. IBM is a registered trademark of International Business Machines. Bank Street Writer is a registered trademark of Bank Street College. Commodore is a registered trademark of Commodore Business Machines, Inc. Friendly Filer and Easy Graph are trademarks of Grolier Electronic Publishing, Inc.

Circle 198 on Reader Service Card.






Figure 1. A sample ProDOS volume directory from Apple's EXAMPLES disk.

NAME	TYPE	BLOCKS	MODIFIED		CREATED		ENDFILE	SUBTYP
PRODOS	SYS	29	1-SEP-83	0:00	3-SEP-83	11:50	14336	
BASIC.SYSTEM	SYS	21	1-SEP-83	0:00	3-SEP-83	11:49	10240	
STARTUP	BAS	7	22-JUL-83	11:41	22-JUL-83	0:00	2750	
HELP	BAS	1	22-JUL-83	11:27	22-JUL-83	11:27	54	
DIRECTORY	DIR	1	28-MAR-83	0:00	28-MAR-83	0:00	512	
PRACTICE	DIR	1	18-JUL-83	0:00	18-JUL-83	0:00	512	
PROGRAMS	DIR	3	29-AUG-83	17:51	28-MAR-83	0:00	1536	
DATA	DIR	1	29-AUG-83	18:07	28-MAR-83	0:00	512	
EXTRAS	DIR	1	29-AUG-83	17:53	28-MAR-83	0:00	512	
POSTAGE . RATES	BAS	8	17-JUL-83	0:00	17-JUL-83	0:00	3273	

Figure 2. PROCAT disk directory in 80-column mode.

NAME TYPE BLOCKS MODIFIED CREATED *PRODOS SYS 29 1-SEP-83 0:00 3-SEP-83 11:49 *BASIC.SYSTEM SYS 21 1-SEP-83 0:00 3-SEP-83 11:49 *BASIC.SYSTEM SYS 21 1-SEP-83 0:00 3-SEP-83 0:06 *BASIC.SYSTEM SYS 21 1-SEP-83 0:00 3-SEP-83 0:06 STARTUP BAS 1 22-JUL-83 11:41 22-JUL-83 0:00 DIRECTORY DIR 1 22-JUL-83 0:00 22-JUL-83 0:00 *PATHNAME: /EXAMPLES/DIRECTORY DIRECTORY DIRECTORY 11:8-MAR-83 11:31 18-JUL-83 15:10 MAME TYPE BLOCKS MODIFIED CREATED 11:31 18-JUL-83 15:10 USER.DEFINED.1 \$F1 1 18-MAR-83 11:32 18-JUL-83 15:10 ENA FERST PRACTICE REATE DIR 18-JUL-83 6:00 <th>NAME</th> <th></th> <th></th> <th></th> <th></th> <th></th> <th></th>	NAME						
NASIC.SYSTEM SYS 21 1-SEP-83 0:00 3-SEP-83 1:49 STARTUP BAS 1 22-JUL-83 1:12 22-JUL-83 1:12 22-JUL-83 1:27 22-JUL-83 1:27 DIRECTORY DIR 1 22-MUL-83 1:27 22-JUL-83 0:00 >>ATHNAME: /EXAMPLES/DIRECTORY DIRECTORY 0:00 0:00 0:00 NAME TYPE BLOCKS MODIFIED CREATED TEXT TXT 1 18-MAR-83 11:31 18-JUL-83 15:09 APPLESOFT.VARS VAR 1 18-MAR-83 11:31 18-JUL-83 15:10 SYSTEM.PROGRAM SYS 1 10-MAR-83 11:32 18-JUL-83 15:10 SYSTEM.PROGRAM SYS 1 10-MAR-83 11:32 18-JUL-83 15:10 SYSTEM.PROGRAM SYS 1 18-MAR-83 11:32 18-JUL-83 15:10 RENAME.PROGRAM SYS 1 18-MAR-83 11:32 18-JUL-83 0:00 WEXTORE RENAME BEN 1	MANE	TYPE B	LOCKS M	ODIFIED	C	REATED	
*ARSIC.SYSTEM SYS 21 1-SEP-83 0:00 3-SEP-83 1:49 STARTUP BAS 7 22-JUL-83 11:41 22-JUL-83 11:40 DIRECTORY DIR 1 28-MAR-83 0:00 28-MAR-83 0:00 >>ATHNAME: /EXAMPLES/DIRECTORY DIRECTORY NAME TYPE BLOCKS MODIFIED CREATED TEXT TXT 1 18-MAR-83 11:31 18-JUL-83 15:09 APPLESOFT.PROG BAS 1 18-MAR-83 11:31 18-JUL-83 15:10 SYSTEM.PROGRAM SYS 1 4ND DATE> 18-JUL-83 15:10 SYSTEM.PROGRAM SYS 1 4ND DATE> 18-JUL-83 15:10 SYSTEM.PROGRAM SYS 1 4ND DATE> 18-JUL-83 15:10 BINARY BIN 1 18-MAR-83 11:32 18-JUL-83 15:10 SYSTEM.PROGRAM SYS 1 4ND DATE> 18-JUL-83 15:10 USER.DEFINED.1 \$F1 1 18-MAR-83 11:32 18-JUL-83 15:10 WER.DEFINED.1 \$F1 1 18-MAR-83 11:32 18-JUL-83 15:11 END OF FILE. >>PATHNAME: /EXAMPLES/PRACTICE PRACTICE DIR 1 18-JUL-83 0:00 18-JUL-83 15:11 RENAME: ME.1 BAS 1 18-MAR-83 11:41 18-JUL-83 15:11 RENAME.ME.2 BAS 1 18-MAR-83 11:42 18-JUL-83 15:11 RENAME.ME.3 BAS 1 18-MAR-83 11:42 18-JUL-83 15:11 RENAME.ME.3 BAS 1 18-MAR-83 11:42 18-JUL-83 15:11 RENAME.ME.3 BAS 1 18-MAR-83 11:42 18-JUL-83 15:11 DELETE.ME.3 BAS 1 18-MAR-83 11:42 18-JUL-83 15:11 RENAME.ME.3 BAS 1 18-MAR-83 11:42 18-JUL-83 15:11 RENAME.ME.3 BAS 1 18-MAR-83 11:42 18-JUL-83 15:11 DELETE.ME.3 BAS 1 18-MAR-83 11:42 18-JUL-83 15:12 LOCK.ME.2 BAS 1 18-MAR-83 11:42 18-JUL-83 15:12 DCK.ME.1 BAS 1 18-MAR-83 11:42 18-JUL-83 15:12 DCK.ME.2 BAS 1 18-MAR-83 11:43 18-JUL-83 15:13 *LOCKED.UP.1 BAS 1 29-AUG-83 17:51 28-MAR-83 0:60 *PATHNAME: /EXAMPLES/PROGRAMS PROGRAMS NAME TYPE BLOCKS MODIFIED CREATED WHIZBOOM BAS 1 29-AUG-83 16:46 18-JUL-83 15:13 *MAC TYPE BLOCKS MODIFIED CREATED WHIZBOOM BAS 1 29-AUG-83 16:46 18-JUL-83 15:13	*PRODOS	SYS	29	1-SEP-83	0:00	3-SEP-83 11	: 50
STARTUP BAS 7 22-JUL-83 11:41 22-JUL-83 11:27 BIRCTORY DIR 1 28-MAR-83 0:60 28-MAR-83 0:60 >PATHNAME: /EXAMPLES/DIRECTORY DIRECTORY DIRECTORY 0:60 28-MAR-83 0:60 >PATHNAME: /EXAMPLES/DIRECTORY DIRECTORY NAME TYPE BLOCKS MODIFIED CREATED TEXT TXT 1 18-MAR-83 11:31 18-JUL-83 15:69 APPLESOFT.PROG BAS 1 18-MAR-83 11:32 18-JUL-83 15:10 SYSTEM.PROGRAM SYS 1 NO DATE> 18-JUL-83 15:10 BINARY BIN 1 NO DATE> 18-JUL-83 15:10 BINARY BIN 1 NO DATE> 18-JUL-83 15:10 BINARY BIN 1 NO DATE> 18-JUL-83 15:10 BAS 1 18-MAR-83 11:33 18-JUL-83 15:10 VER.OFFINED.1 \$FI 1 18-MAR-83 11:33 18-JUL-83 0:00 PATHN	*BASIC.SYSTEM	SYS	21	1-SEP-83	0:00	3-SEP-83 11	:49
HELP BAS 1 22-JUL-63 11:27 22-JUL-63 11:27 DIRECTORY DIR 1 28-MAR-83 6:60 28-MAR-83 6:60 >>ATHNAME: /EXAMPLES/DIRECTORY DIRECTORY 0:60 28-MAR-83 1:31 18-JUL-83 15:69 APPLESOFT.PROG BAS 1 18-MAR-83 11:31 18-JUL-83 15:69 APPLESOFT.VARS VAR 1 18-MAR-83 11:32 18-JUL-83 15:16 SVSTEM.PROGRAM SYS 1 NO DATE> 18-JUL-83 15:16 SVSTEM.PROGRAM SYS 1 NO DATE> 18-JUL-83 15:16 SYSTEM.PROGRAM SYS 1 NO DATE> 18-JUL-83 15:16 USER.DEFINED.1 \$F1 1 18-MAR-83 11:32 18-JUL-83 15:11 END OF FILE. SPATHNAME: /EXAMPLES PRACTICE DIR 1 18-JUL-83 0:60 18-JUL-83 15:11 RENAME.ME.1 BAS 1 18-MAR-83 11:41 18-JUL-83 15:11 RENAME.ME.2 BAS <			7 2	2-JUL-83 1	1:41 2		:00
DIRECTORY DIR 1 28-MAR-83 0:00 28-MAR-83 0:00 >PATHNAME: /EXAMPLES/DIRECTORY DIRECTORY NAME TYPE BLOCKS MODIFIED CREATED TEXT TXT 1 18-MAR-83 11:31 18-JUL-83 15:00 APPLESOFT.PROG BAS 1 18-MAR-83 11:31 18-JUL-83 15:10 APPLESOFT.VARS VAR 1 18-MAR-83 11:32 18-JUL-83 15:10 SYSTEM.PROGRAM SYS 1 (NO DATE> 18-JUL-83 15:10 BINARY BIN 1 (NO DATE> 18-JUL-83 15:10 RELOC.CODE REL 1 18-MAR-83 11:32 18-JUL-83 15:10 USER.DEFINED.1 \$FI 1 18-MAR-83 11:32 18-JUL-83 15:11 END OF FILE. PRACTICE DIR 1 18-MAR-83 11:33 18-JUL-83 0:00 NAME TYPE BLOCKS MODIFIED CREATED RENAME.ME.2 BAS 1 18-MAR-83 11:41 18-JUL-83 0:00 RENAME.ME.2 BAS 1 18-MAR-83 11:41 18-JUL-83 15:11 RENAME.ME.3 BAS 1 18-MAR-83 11:41 18-JUL-83 15:11 RENAME.ME.3 BAS 1 18-MAR-83 11:42 18-JUL-83 15:11 RENAME.ME.3 BAS 1 18-MAR-83 11:42 18-JUL-83 15:11 DELETE.ME.3 BAS 1 18-MAR-83 11:42 18-JUL-83 15:12 DELETE.ME.3 BAS 1 18-MAR-83 11:43 18-JUL-83 15:12 PROGRAMS DIR 3 29-AUG-83 17:51 28-MAR-83 0:00 PROGRAMS DIR 3 29-AUG-83 17:51 28-MAR-83 0:00 PATHNAME: /EXAMPLES/PROGRAMS PATHNAME: /EXAMPLES/PROGRAMS PATHNAME: /EXAMPLES/PROGRAMS NAME TYPE BLOCKS MODIFIED CREATED WHIZBOOM BAS 1 29-AUG-83 16:46 18-JUL-83 15:13						2-JUL-83 11	:27
>>PATHNAME: /EXAMPLES/DIRECTORY DIRECTORY NAME TYPE BLOCKS MODIFIED CREATED TENT TXT 1 18-MAR-83 11:31 18-JUL-83 15:49 APPLESOFT.PROG BAS 1 18-MAR-83 11:31 18-JUL-83 15:10 APPLESOFT.VARS VAR 1 18-MAR-83 11:32 18-JUL-83 15:10 SYSTEM.PROGRAM SYS 1 NO DATE> IB-JUL-83 15:10 SYSTEM.PROGRAM SYS INO DATE> 18-JUL-83 15:10 USER.DEFINED.1 \$FI I 18-MAR-83 11:32 18-JUL-83 15:11 RELOC.CODE REL 1 ISER.DEFINED.1 \$FI I 18-MAR-83 11:32 18-JUL-83 15:11 END OF FILE. >PATHNAME: /EXAMPLES PRACTICE DIR NAME TYPE BLOCKS MODIFIED RENAME.ME.1 BAS 1 18-MAR-83 11:41 18-JUL-83 15:11 RENAME.ME.2 BAS 1 18-MAR-83 11:41 18-JUL-83 15:11 RENAME.ME.3 BAS 1 18-MAR-83 11:42 18-JUL-83 15:11 DELETE.ME.1 BAS 1 18-MAR-83 11:42 18-JUL-83 15:11 DELETE.ME.1 BAS 1 18-MAR-83 11:42 18-JUL-83 15:12 DCK.ME.1 BAS 1 18-MAR-83 11:42 18-JUL-83 15:12							
>PATHNAME: /EXAMPLES/DIRECTORY DIRECTORY TYPE BLOCKS MODIFIED CREATED TEXT TXT 1 18-MAR-83 11:31 18-JUL-83 15:09 APPLESOFT.PROG BAS 1 18-MAR-83 11:31 18-JUL-83 15:10 APPLESOFT.VARS VAR 1 18-MAR-83 11:32 18-JUL-83 15:10 SYSTEM.PROGRAM SYS 1 (NO DATE> 18-JUL-83 15:10 BINARY BIN 1 (NO DATE> 18-JUL-83 15:10 USER.DEFINED.1 \$F1 1 18-MAR-83 11:33 18-JUL-83 5:10 USER.DEFINED.1 \$F1 1 18-JUL-83 9:00 18-JUL-83 6:00 PACTICE DIR 1 18-JUL-83 9:00 18-JUL-83 9:00 PACTICE DIR 1 18-JUL-83 9:00 18-JUL-83 9:00 PACTICE DIR 1 18-JUL-83 19:0 19:01 19:01	*****************	********	*******	********			****
DIRECTORY NAME TYPE BLOCKS MODIFIED CREATED TEXT TXT 1 18-MAR-83 11:31 18-JUL-83 15:09 APPLESOFT.VARS VAR 1 18-MAR-83 11:32 18-JUL-83 15:10 APPLESOFT.VARS VAR 1 18-MAR-83 11:32 18-JUL-83 15:10 BINARY BIN 1 (NO DATE> 18-JUL-83 15:10 BINARY BIN 1 (NO DATE> 18-JUL-83 15:10 USER.DEFINED.1 \$F1 1 18-MAR-83 11:33 18-JUL-83 5:10 USER.DEFINED.1 \$F1 1 18-MAR-83 11:33 18-JUL-83 5:10 VSATHNAME: /EXAMPLES ////////////////////////////////////							
NAME TYPE BLOCKS MODIFIED CREATED TEXT TXT 1 18-MAR-83 11:31 18-JUL-83 15:89 APPLESOFT.VROG BAS 1 18-MAR-83 11:31 18-JUL-83 15:18 SYSTEM.PROGRAM SYS 1 (NO DATE) 18-JUL-83 15:18 SYSTEM.PROGRAM SYS 1 (NO DATE) 18-JUL-83 15:18 BINARY BIN 1 (NO DATE) 18-JUL-83 15:18 RELOC.CODE REL 1 18-MAR-83 11:33 18-JUL-83 9:60 VBATHNAME: /EXAMPLES PRACTICE DIR 1 18-JUL-83 0:60 18-JUL-83 9:60 YPATHNAME: /EXAMPLES/PRACTICE PRACTICE DIR 1 18-MAR-83 11:41 18-JUL-83 15:11 RENAME.ME.1 BAS 1 18-MAR-83 11:41 18-JUL-83 15:11 RENAME.ME.2 BAS 1 18-MAR-83 11:41 18-JUL-83 15:11		MARE LEST	DIRECTOR				
TEXT TXT 1 18-MAR-83 11:31 18-JUL-83 15:39 APPLESOFT.PROG BAS 1 18-MAR-83 11:31 18-JUL-83 15:10 APPLESOFT.YARS VAR 1 18-MAR-83 11:32 18-JUL-83 15:10 SYSTEM.PROGRAM SYS 1 (NO DATE> 18-JUL-83 15:10 BINARY BIN 1 (NO DATE> 18-JUL-83 15:10 BINARY BIN 1 (NO DATE> 18-JUL-83 15:11 RELOC.CODE REL 1 18-MAR-83 11:32 18-JUL-83 15:11 END OF FILE.		-	DI OGVO	MODIFIED		CREATED	
APPLESOFT.PROG BAS 1 18-MAR-83 11:31 18-JUL-83 15:10 APPLESOFT.VARS VAR 1 18-MAR-83 11:32 18-JUL-83 15:10 SYSTEM.PROGRAM SYS 1 (NO DATE) 18-JUL-83 15:10 BINARY BIN 1 (NO DATE) 18-JUL-83 15:10 BINARY BIN 1 (NO DATE) 18-JUL-83 15:10 USER.CODE REL 1 18-MAR-83 11:32 18-JUL-83 15:11 USER.CODF REL 1 18-MAR-83 11:33 18-JUL-83 15:11 USER.CODF REL 1 18-MAR-83 11:33 18-JUL-83 15:11 END OF FILE.	NAME	TIPE	BLUCKS	MODIFIED		CREATED	
APPLESOFT.PROG BAS 1 18-MAR-83 11:31 18-JUL-83 15:10 APPLESOFT.VARS VAR 1 18-MAR-83 11:32 18-JUL-83 15:10 SYSTEM.PROGRAM SYS 1 (NO DATE) 18-JUL-83 15:10 BINARY BIN 1 (NO DATE) 18-JUL-83 15:10 BINARY BIN 1 (NO DATE) 18-JUL-83 15:10 USER.CODE REL 1 18-MAR-83 11:32 18-JUL-83 15:11 USER.CODF REL 1 18-MAR-83 11:33 18-JUL-83 15:11 USER.CODF REL 1 18-MAR-83 11:33 18-JUL-83 15:11 END OF FILE.		-		10 10 0	11.21	10-111-02	15.00
APPLESOFT.VARS VAR 1 18-MAR-83 11:32 18-JUL-83 15:18 SYSTEM.PROGRAM SYS 1 (NO DATE> 18-JUL-83 15:18 BINARY BIN 1 (NO DATE> 18-JUL-83 15:18 BINARY BIN 1 (NO DATE> 18-JUL-83 15:18 BINARY BIN 1 18-MAR-83 11:32 18-JUL-83 15:11 RELOC.CODE REL 1 18-MAR-83 11:33 18-JUL-83 15:11 END OF FILE.							
SYSTEM.PROGRAM SYS 1 (NO DATE> 18-JUL-83 15:10 BINARY BIN 1 (NO DATE> 18-JUL-83 15:10 RELOC.CODE REL 1 18-MAR-83 11:33 18-JUL-83 15:10 USER.DEFINED.1 \$F1 1 18-MAR-83 11:33 18-JUL-83 15:10 END OF FILE.							
BINARY BIN 1 (NO DATE> 18-JUL-83 15:18 RELOC.CODE REL 1 18-MAR-83 11:32 18-JUL-83 15:18 USER.DEFINED.1 \$F1 1 18-MAR-83 11:33 18-JUL-83 15:11 END OF FILE.							
RELOC.CODE REL 1 18-MAR-83 11:32 18-JUL-83 15:18 USER.DEFINED.1 \$F1 1 18-MAR-83 11:33 18-JUL-83 15:11 END OF FILE.							
USER.DEFINED.1 \$F1 1 18-MAR-83 11:33 18-JUL-83 15:11 END OF FILE. ************************************			1	(NO DATE)			
END OF FILE. >PATHNAME: /EXAMPLES PRACTICE DIR 1 18-JUL-83 0:00 18-JUL-83 0:00 >PATHNAME: /EXAMPLES/PRACTICE PRACTICE NAME TYPE BLOCKS MODIFIED RENAME.ME.1 BAS 1 18-MAR-83 11:41 18-JUL-83 15:11 RENAME.ME.2 BAS 1 18-MAR-83 11:41 18-JUL-83 15:11 RENAME.ME.3 BAS 1 18-MAR-83 11:42 18-JUL-83 15:11 DELETE.ME.1 BAS 1 18-MAR-83 11:42 18-JUL-83 15:11 DELETE.ME.2 BAS 1 18-MAR-83 11:42 18-JUL-83 15:12 DELETE.ME.3 BAS 1 18-MAR-83 11:42 18-JUL-83 15:12 LOCK.ME.1 BAS 1 18-MAR-83 11:42 18-JUL-83 15:12 LOCK.ME.2 BAS 1 18-MAR-83 11:43 18-JUL-83 15:12 LOCK.ME.2 BAS 1 18-MAR-83 11:43 18-JUL-83 15:12 LOCK.ME.2 BAS 1 18-MAR-83 11:43 18-JUL-83 15:13 *LOCKED.UP.1 BAS 1 21-MAR-83 11:43 18-JUL-83 15:13 *LOCKED.UP.2 BAS 1 18-MAR-83 11:43 18-JUL-83 15:13 *LOCKED.UP.2 BAS 1 18-MAR-83 11:43 18-JUL-83 15:13 *DOCKED.UP.2 BAS 1 18-MAR-83 17:51 28-MAR-83 0:60 *PATHINAME: /EXAMPLES/PROGRAMS PROG			1	18-MAR-83	11:32	18-JUL-83	
>PATHNAME: /EXAMPLES PRACTICE DIR 1 18-JUL-83 0:00 18-JUL-83 0:00 >PATHNAME: /EXAMPLES/PRACTICE PRACTICE NAME TYPE BLOCKS MODIFIED CREATED RENAME.ME.1 BAS 1 18-MAR-83 11:41 18-JUL-83 15:11 RENAME.ME.2 BAS 1 18-MAR-83 11:41 18-JUL-83 15:11 RENAME.ME.3 BAS 1 18-MAR-83 11:42 18-JUL-83 15:11 DELETE.ME.2 BAS 1 18-MAR-83 11:42 18-JUL-83 15:12 DELETE.ME.2 BAS 1 18-MAR-83 11:42 18-JUL-83 15:12 LOCK.ME.1 BAS 1 18-MAR-83 11:42 18-JUL-83 15:12 LOCK.ME.2 BAS 1 18-MAR-83 11:43 18-JUL-83 15:12 LOCK.ME.1 BAS 1 18-MAR-83 11:43 18-JUL-83 15:12 LOCK.ME.2 BAS 1 18-MAR-83 11:43 18-JUL-83 15:13 *LOCKED.UP.1	USER.DEFINED.	.1 \$F1	1	18-MAR-83	3 11:33	18-JUL-83	15:11
>PATHNAME: /EXAMPLES PRACTICE DIR 1 18-JUL-83 0:00 18-JUL-83 0:00 >PATHNAME: /EXAMPLES/PRACTICE PRACTICE NAME TYPE BLOCKS MODIFIED CREATED RENAME.ME.1 BAS 1 18-MAR-83 11:41 18-JUL-83 15:11 RENAME.ME.2 BAS 1 18-MAR-83 11:41 18-JUL-83 15:11 RENAME.ME.3 BAS 1 18-MAR-83 11:42 18-JUL-83 15:11 DELETE.ME.2 BAS 1 18-MAR-83 11:42 18-JUL-83 15:12 DELETE.ME.2 BAS 1 18-MAR-83 11:42 18-JUL-83 15:12 LOCK.ME.1 BAS 1 18-MAR-83 11:42 18-JUL-83 15:12 LOCK.ME.2 BAS 1 18-MAR-83 11:43 18-JUL-83 15:12 LOCK.ME.1 BAS 1 18-MAR-83 11:43 18-JUL-83 15:12 LOCK.ME.2 BAS 1 18-MAR-83 11:43 18-JUL-83 15:13 *LOCKED.UP.1							
>PATHNAME: /EXAMPLES PRACTICE DIR 1 18-JUL-83 0:00 18-JUL-83 0:00 >PATHNAME: /EXAMPLES/PRACTICE PRACTICE NAME TYPE BLOCKS MODIFIED CREATED RENAME.ME.1 BAS 1 18-MAR-83 11:41 18-JUL-83 15:11 RENAME.ME.2 BAS 1 18-MAR-83 11:41 18-JUL-83 15:11 RENAME.ME.3 BAS 1 18-MAR-83 11:42 18-JUL-83 15:11 DELETE.ME.2 BAS 1 18-MAR-83 11:42 18-JUL-83 15:12 DELETE.ME.2 BAS 1 18-MAR-83 11:42 18-JUL-83 15:12 LOCK.ME.1 BAS 1 18-MAR-83 11:42 18-JUL-83 15:12 LOCK.ME.2 BAS 1 18-MAR-83 11:43 18-JUL-83 15:12 LOCK.ME.1 BAS 1 18-MAR-83 11:43 18-JUL-83 15:12 LOCK.ME.2 BAS 1 18-MAR-83 11:43 18-JUL-83 15:13 *LOCKED.UP.1	END OF FILE.						and a set of the
PRACTICE DIR 1 18-JUL-83 0:00 18-JUL-83 0:00 18-JUL-83 0:00 18-JUL-83 0:00 >PATHINAME: /EXAMPLES/PRACTICE PRACTICE	************	*******	*******	********	*******	*******	****
PRACTICE DIR 1 18-JUL-83 0:00 18-JUL-83 0:00 18-JUL-83 0:00 18-JUL-83 0:00 >PATHINAME: /EXAMPLES/PRACTICE PRACTICE	>PATHNAME: /EXAM	IPLES					
>PATHNAME: /EXAMPLES/PRACTICE PRACTICE NAME TYPE BLOCKS MODIFIED CREATED RENAME.ME.1 BAS 1 18-MAR-83 11:41 18-JUL-83 15:11 RENAME.ME.2 BAS 1 18-MAR-83 11:41 18-JUL-83 15:11 RENAME.ME.2 BAS 1 18-MAR-83 11:41 18-JUL-83 15:11 DELETE.ME.2 BAS 1 18-MAR-83 11:42 18-JUL-83 15:12 DELETE.ME.2 BAS 1 18-MAR-83 11:42 18-JUL-83 15:12 LOCK.ME.1 BAS 1 18-MAR-83 11:42 18-JUL-83 15:12 LOCK.ME.2 BAS 1 18-MAR-83 11:43 18-JUL-83 15:12 LOCK.ME.1 BAS 1 21-MAR-83 13:23 18-JUL-83 15:12 LOCK.ME.2 BAS 1 18-MAR-83 11:43 18-JUL-83 15:13 *LOCKED.UP.1 BAS 1 21-MAR-83 11:43 18-JUL-83 15:13 *LOCKED.UP.2 BAS							
>PATHNAME: /EXAMPLES/PRACTICE PRACTICE TYPE BLOCKS MODIFIED CREATED RENAME.ME.1 BAS 1 18-MAR-63 11:41 18-JUL-63 15:11 RENAME.ME.2 BAS 1 18-MAR-63 11:41 18-JUL-63 15:11 RENAME.ME.3 BAS 1 18-MAR-63 11:42 18-JUL-63 15:11 DELETE.ME.1 BAS 1 18-MAR-63 11:42 18-JUL-63 15:11 DELETE.ME.2 BAS 1 18-MAR-63 11:42 18-JUL-63 15:12 DELETE.ME.2 BAS 1 18-MAR-63 11:42 18-JUL-63 15:12 LOCK.ME.1 BAS 1 18-MAR-63 11:42 18-JUL-63 15:12 LOCK.ME.2 BAS 1 18-MAR-63 11:43 18-JUL-63 15:12 LOCK.ME.1 BAS 1 18-MAR-63 11:43 18-JUL-63 15:13 *LOCKED.UP.1 BAS 1 18-MAR-63 11:43 18-JUL-63 15:13 *DOCF FILE. ************************************	PRACTICE	DIR	1 1	8-JUL-83	0:00 1	8-JUL-83 f	0:00
PRACTICE NAME TYPE BLOCKS MODIFIED CREATED RENAME.ME.1 BAS 1 18-MAR-83 11:41 18-JUL-83 15:11 RENAME.ME.2 BAS 1 18-MAR-83 11:41 18-JUL-83 15:11 RENAME.ME.3 BAS 1 18-MAR-83 11:42 18-JUL-83 15:11 DELETE.ME.1 BAS 1 18-MAR-83 11:42 18-JUL-83 15:11 DELETE.ME.3 BAS 1 18-MAR-83 11:42 18-JUL-83 15:12 DOCK ME.1 BAS 1 18-MAR-83 11:42 18-JUL-83 15:12 LOCK.ME.1 BAS 1 18-MAR-83 11:43 18-JUL-83 15:12 LOCK ME.2 BAS 1 18-MAR-83 11:43 18-JUL-83 15:12 LOCK ME.2 BAS 1 18-MAR-83 11:43 18-JUL-83 15:13 *LOCKED.UP.1 BAS 1 21-MAR-83 11:43 18-JUL-83 15:13 *DA	************	*******	*******	********	*******	********	*****
PRACTICE NAME TYPE BLOCKS MODIFIED CREATED RENAME.ME.1 BAS 1 18-MAR-83 11:41 18-JUL-83 15:11 RENAME.ME.2 BAS 1 18-MAR-83 11:41 18-JUL-83 15:11 RENAME.ME.3 BAS 1 18-MAR-83 11:42 18-JUL-83 15:11 DELETE.ME.1 BAS 1 18-MAR-83 11:42 18-JUL-83 15:11 DELETE.ME.3 BAS 1 18-MAR-83 11:42 18-JUL-83 15:12 DOCK ME.1 BAS 1 18-MAR-83 11:42 18-JUL-83 15:12 LOCK.ME.1 BAS 1 18-MAR-83 11:43 18-JUL-83 15:12 LOCK ME.2 BAS 1 18-MAR-83 11:43 18-JUL-83 15:12 LOCK ME.2 BAS 1 18-MAR-83 11:43 18-JUL-83 15:13 *LOCKED.UP.1 BAS 1 21-MAR-83 11:43 18-JUL-83 15:13 *DA	>PATHNAME: /EX	KAMPLES /	PRACTICE				
NAME TYPE BLOCKS MODIFIED CREATED RENAME.ME.1 BAS 1 18-MAR-83 11:41 18-JUL-83 15:11 RENAME.ME.2 BAS 1 18-MAR-83 11:41 18-JUL-83 15:11 RENAME.ME.3 BAS 1 18-MAR-83 11:41 18-JUL-83 15:11 RENAME.ME.3 BAS 1 18-MAR-83 11:42 18-JUL-83 15:11 DELETE.ME.3 BAS 1 18-MAR-83 11:42 18-JUL-83 15:12 DELETE.ME.3 BAS 1 18-MAR-83 11:42 18-JUL-83 15:12 LOCK.ME.1 BAS 1 18-MAR-83 11:43 18-JUL-83 15:12 LOCK.ME.2 BAS 1 18-MAR-83 11:43 18-JUL-83 15:13 *LOCKED.UP.1 BAS 1 18-MAR-83 11:43 18-JUL-83 15:13 *LOCKED.UP.2 BAS 1 18-MAR-83 11:43 18-JUL-83 15:13 *PATHNA		,					
RENAME.ME.1 BAS 1 18-MAR-83 11:41 18-JUL-83 15:11 RENAME.ME.2 BAS 1 18-MAR-83 11:41 18-JUL-83 15:11 RENAME.ME.3 BAS 1 18-MAR-83 11:41 18-JUL-83 15:11 DELETE.ME.3 BAS 1 18-MAR-83 11:42 18-JUL-83 15:11 DELETE.ME.2 BAS 1 18-MAR-83 11:42 18-JUL-83 15:12 DELETE.ME.3 BAS 1 18-MAR-83 11:42 18-JUL-83 15:12 LOCK.ME.1 BAS 1 18-MAR-83 11:42 18-JUL-83 15:12 LOCK.ME.2 BAS 1 18-MAR-83 11:43 18-JUL-83 15:12 LOCK.ME.2 BAS 1 18-MAR-83 11:43 18-JUL-83 15:12 LOCK.ME.2 BAS 1 18-MAR-83 11:43 18-JUL-83 15:12 LOCKED.UP.1 BAS 1 18-MAR-83 11:43 18-JUL-83 15:13 *LOCKED.UP.2 BAS 1 18-MAR-83 11:43 <td< td=""><td></td><td>TYPE</td><td>BLOCKS</td><td>MODIFIED</td><td></td><td>CREATED</td><td></td></td<>		TYPE	BLOCKS	MODIFIED		CREATED	
RENAME.ME.2 BAS 1 18-MAR-83 11:41 18-JUL-83 15:11 RENAME.ME.3 BAS 1 18-MAR-83 11:42 18-JUL-83 15:11 DELETE.ME.1 BAS 1 18-MAR-83 11:42 18-JUL-83 15:11 DELETE.ME.2 BAS 1 18-MAR-83 11:42 18-JUL-83 15:12 DELETE.ME.3 BAS 1 18-MAR-83 11:42 18-JUL-83 15:12 LOCK.ME.1 BAS 1 18-MAR-83 11:42 18-JUL-83 15:12 LOCK.ME.2 BAS 1 18-MAR-83 11:43 18-JUL-83 15:12 LOCK.ME.2 BAS 1 18-MAR-83 11:43 18-JUL-83 15:12 LOCKED.UP.1 BAS 1 21-MAR-83 13:23 18-JUL-83 15:13 *LOCKED.UP.2 BAS 1 18-MAR-83 11:43 18-JUL-83 15:13 *LOCKED.UP.2 BAS 1 18-MAR-83 11:43 18-JUL-83 15:13 *PATHNAME: /EXAMPLES PROGRAMS DIR 3 29-AUG-83							
RENAME.ME.2 BAS 1 18-MAR-83 11:41 18-JUL-83 15:11 RENAME.ME.3 BAS 1 18-MAR-83 11:42 18-JUL-83 15:11 DELETE.ME.1 BAS 1 18-MAR-83 11:42 18-JUL-83 15:11 DELETE.ME.2 BAS 1 18-MAR-83 11:42 18-JUL-83 15:12 DELETE.ME.3 BAS 1 18-MAR-83 11:42 18-JUL-83 15:12 LOCK.ME.1 BAS 1 18-MAR-83 11:42 18-JUL-83 15:12 LOCK.ME.2 BAS 1 18-MAR-83 11:43 18-JUL-83 15:12 LOCK.ME.2 BAS 1 18-MAR-83 11:43 18-JUL-83 15:12 LOCKED.UP.1 BAS 1 21-MAR-83 13:23 18-JUL-83 15:13 *LOCKED.UP.2 BAS 1 18-MAR-83 11:43 18-JUL-83 15:13 *LOCKED.UP.2 BAS 1 18-MAR-83 11:43 18-JUL-83 15:13 *PATHNAME: /EXAMPLES PROGRAMS DIR 3 29-AUG-83	PENAME ME. 1	BAS	1	18-MAR-83	3 11:41	18-JUL-83	15:11
RENAME.ME.3 DAS 1 18-MAR-83 11:42 18-JUL-83 15:11 DELETE.ME.1 BAS 1 18-MAR-83 11:42 18-JUL-83 15:11 DELETE.ME.2 BAS 1 18-MAR-83 11:42 18-JUL-83 15:11 DELETE.ME.3 BAS 1 18-MAR-83 11:42 18-JUL-83 15:12 DELETE.ME.3 BAS 1 18-MAR-83 11:42 18-JUL-83 15:12 LOCK.ME.1 BAS 1 18-MAR-83 11:43 18-JUL-83 15:12 LOCK.ME.2 BAS 1 18-MAR-83 11:43 18-JUL-83 15:12 LOCK.ME.2 BAS 1 18-MAR-83 13:23 18-JUL-83 15:13 *LOCKED.UP.1 BAS 1 18-MAR-83 11:43 18-JUL-83 15:13 *DO OF FILE. ************************************							15:11
DELETE.ME.1 BAS 1 18-MAR-83 11:42 18-JUL-83 15:11 DELETE.ME.2 BAS 1 18-MAR-83 11:42 18-JUL-83 15:12 DELETE.ME.3 BAS 1 18-MAR-83 11:42 18-JUL-83 15:12 DELETE.ME.3 BAS 1 18-MAR-83 11:42 18-JUL-83 15:12 LOCK.ME.1 BAS 1 18-MAR-83 11:43 18-JUL-83 15:12 LOCK.ME.2 BAS 1 18-MAR-83 11:43 18-JUL-83 15:12 *LOCKED.UP.1 BAS 1 21-MAR-83 11:43 18-JUL-83 15:13 END OF FILE. ************************************							
DELETE.ME.2 Das 1 18-MAR-63 11:42 18-JUL-63 15:12 DELETE.ME.3 BAS 1 18-MAR-63 11:42 18-JUL-63 15:12 LOCK.ME.1 BAS 1 18-MAR-63 11:42 18-JUL-63 15:12 LOCK.ME.1 BAS 1 18-MAR-63 11:43 18-JUL-63 15:12 LOCK.ME.2 BAS 1 18-MAR-63 11:43 18-JUL-63 15:12 *LOCKED.UP.1 BAS 1 21-MAR-63 13:23 18-JUL-63 15:13 *LOCKED.UP.2 BAS 1 18-MAR-63 11:43 18-JUL-63 15:13 *LOCKED.UP.2 BAS 1 18-MAR-63 11:43 18-JUL-63 15:13 *PATHNAME: /EXAMPLES PROGRAMS DIR 3 29-AUG-63 17:51 28-MAR-63 0:60 *PATHNAME: /EXAMPLES/PROGRAMS PROGRAMS NAME TYPE ELOCKS MODIFIED CREATED WHIZBOOM BAS 1 29-AUG-63							
DELETE.ME.3 DAS 1 18-MAR-83 11:42 18-JUL-83 15:12 LOCK.ME.1 BAS 1 18-MAR-83 11:43 18-JUL-83 15:12 LOCK.ME.2 BAS 1 18-MAR-83 11:43 18-JUL-83 15:12 LOCK.ME.2 BAS 1 18-MAR-83 11:43 18-JUL-83 15:12 *LOCKED.UP.1 BAS 1 21-MAR-83 13:23 18-JUL-83 15:13 *LOCKED.UP.2 BAS 1 18-MAR-83 11:43 18-JUL-83 15:13 *LOCKED.UP.2 BAS 1 18-MAR-83 11:43 18-JUL-83 15:13 *DOF FILE. ************************************							
LOCK.ME.1 BAS 1 18-MAR-83 11:43 18-JUL-83 15:12 LOCK.ME.2 BAS 1 18-MAR-83 11:43 18-JUL-83 15:12 *LOCKED.UP.1 BAS 1 12-MAR-83 11:43 18-JUL-83 15:13 *LOCKED.UP.2 BAS 1 18-MAR-83 11:43 18-JUL-83 15:13 END OF FILE. PROGRAMS DIR 3 29-AUG-83 17:51 28-MAR-83 0:00 >PATHNAME: /EXAMPLES/PROGRAMS PROGRAMS DIR 3 29-AUG-83 17:51 28-MAR-83 0:00 >PATHNAME: /EXAMPLES/PROGRAMS PROGRAMS MAME TYPE BLOCKS MODIFIED CREATED WHIZBOOM BAS 1 29-AUG-83 16:46 18-JUL-83 15:13							
LOCK.ME.2 DAS 1 18-MAR-83 11:43 18-JUL-83 15:12 *LOCKED.UP.1 BAS 1 21-MAR-83 13:23 18-JUL-83 15:13 *LOCKED.UP.2 BAS 1 21-MAR-83 13:23 18-JUL-83 15:13 *LOCKED.UP.2 BAS 1 18-MAR-83 11:43 18-JUL-83 15:13 *END OF FILE. ************************************	DELETE.ME.3						
*LOCKED. UP.1 BAS 1 21-MAR-83 13:23 18-JUL-83 15:13 *LOCKED. UP.2 BAS 1 18-MAR-83 13:23 18-JUL-83 15:13 END OF FILE. >PATHNAME: /EXAMPLES PROGRAMS DIR 3 29-AUG-83 17:51 28-MAR-83 0:00 >PATHNAME: /EXAMPLES/PROGRAMS PROGRAMS NAME TYPE BLOCKS MODIFIED CREATED WHIZBOOM BAS 1 29-AUG-83 16:46 18-JUL-83 15:13							
*LOCKED.UP.2 BAS 1 18-MAR-83 11:43 18-JUL-83 15:13 END OF FILE. >PATHNAME: /EXAMPLES PROGRAMS DIR 3 29-AUG-83 17:51 28-MAR-83 0:00 >PATHNAME: /EXAMPLES/PROGRAMS PROGRAMS NAME TYPE BLOCKS MODIFIED CREATED WHIZBOOM BAS 1 29-AUG-83 16:46 18-JUL-83 15:13		BAS	1	18-MAR-83			
END OF FILE. >PATHNAME: /EXAMPLES PROGRAMS DIR 3 29-AUG-83 17:51 28-MAR-83 0:00 >PATHNAME: /EXAMPLES/PROGRAMS PROGRAMS NAME TYPE BLOCKS MODIFIED CREATED WHIZBOOM BAS 1 29-AUG-83 16:46 18-JUL-83 15:13	LOCK . ME . 2						
<pre>>PATHNAME: /EXAMPLES PROGRAMS DIR 3 29-AUG-83 17:51 28-MAR-83 0:00 >PATHNAME: /EXAMPLES/PROGRAMS PROGRAMS NAME TYPE BLOCKS MODIFIED CREATED WHIZBOOM BAS 1 29-AUG-83 16:46 18-JUL-83 15:13</pre>	LOCK.ME.2 *LOCKED.UP.1	BAS		21-MAR-83			
<pre>>PATHNAME: /EXAMPLES PROGRAMS DIR 3 29-AUG-83 17:51 28-MAR-83 0:00 >PATHNAME: /EXAMPLES/PROGRAMS PROGRAMS NAME TYPE BLOCKS MODIFIED CREATED WHIZBOOM BAS 1 29-AUG-83 16:46 18-JUL-83 15:13</pre>	LOCK.ME.2 *LOCKED.UP.1	BAS		21-MAR-83			
>PATHNAME: /EXAMPLES PROGRAMS DIR 3 29-AUG-83 17:51 28-MAR-83 0:00 >PATHNAME: /EXAMPLES/PROGRAMS PROGRAMS NAME TYPE BLOCKS MODIFIED CREATED WHIZBOOM BAS 1 29-AUG-83 16:46 18-JUL-83 15:13	LOCK.ME.2 *LOCKED.UP.1	BAS		21-MAR-83			
PROGRAMS DIR 3 29-AUG-83 17:51 28-MAR-83 0:00 >PATHNAME: /EXAMPLES/PROGRAMS PROGRAMS NAME TYPE BLOCKS MODIFIED CREATED WHIZBOOM BAS 1 29-AUG-83 16:46 18-JUL-83 15:13	LOCK.ME.2 *LOCKED.UP.1 *LOCKED.UP.2	BAS BAS	1	21-MAR-83 18-MAR-83	3 11:43	18-JUL-83	15:13
PROGRAMS DIR 3 29-AUG-83 17:51 28-MAR-83 0:00 >PATHNAME: /EXAMPLES/PROGRAMS PROGRAMS NAME TYPE BLOCKS MODIFIED CREATED WHIZBOOM BAS 1 29-AUG-83 16:46 18-JUL-83 15:13	LOCK.ME.2 *LOCKED.UP.1 *LOCKED.UP.2	BAS BAS	1	21-MAR-83 18-MAR-83	3 11:43	18-JUL-83	15:13
>PATHNAME: /EXAMPLES/PROGRAMS PROGRAMS NAME TYPE BLOCKS MODIFIED CREATED WHIZBOOM BAS 1 29-AUG-83 16:46 18-JUL-83 15:13	LOCK.ME.2 *LOCKED.UP.1 *LOCKED.UP.2 END OF FILE.	BAS BAS	1	21-MAR-83 18-MAR-83	3 11:43	18-JUL-83	15:13
>PATHNAME: /EXAMPLES/PROGRAMS PROGRAMS NAME TYPE BLOCKS MODIFIED CREATED WHIZBOOM BAS 1 29-AUG-83 16:46 18-JUL-83 15:13	LOCK.ME.2 *LOCKED.UP.1 *LOCKED.UP.2 END OF FILE.	BAS BAS	1	21-MAR-83 18-MAR-83	3 11:43	18-JUL-83	15:13
PROGRAMS NAME TYPE BLOCKS MODIFIED CREATED WHIZBOOM BAS 1 29-AUG-83 16:46 18-JUL-83 15:13	LOCK.ME.2 *LOCKED.UP.1 *LOCKED.UP.2 END OF FILE. ************************************	BAS BAS MPLES DIR	1	21-MAR-83 18-MAR-83	3 11:43 *********	18-JUL-83	15:13 ***** 0:00
PROGRAMS NAME TYPE BLOCKS MODIFIED CREATED WHIZBOOM BAS 1 29-AUG-83 16:46 18-JUL-83 15:13	LOCK.ME.2 *LOCKED.UP.1 *LOCKED.UP.2 END OF FILE. >PATHNAME: /EXAMP PROGRAMS	BAS BAS MPLES DIR	1	21-MAR-83 18-MAR-83	3 11:43 *********	18-JUL-83	15:13 ***** 0:00
NAME TYPE BLOCKS MODIFIED CREATED WHIZBOOM BAS 1 29-AUG-83 16:46 18-JUL-83 15:13	LOCK.ME.2 *LOCKED.UP.1 *LOCKED.UP.2 END OF FILE. >PATHNAME: /EXAMP PROGRAMS	BAS BAS MPLES DIR	1 *********	21-MAR-83 18-MAR-83	3 11:43 *********	18-JUL-83	15:13 ***** 0:00
WHIZBOOM BAS 1 29-AUG-83 16:46 18-JUL-83 15:13	LOCK.ME.2 *LOCKED.UP.1 *LOCKED.UP.2 END OF FILE. ************************************	BAS BAS MPLES DIR	1 *********	21-MAR-83 18-MAR-83	3 11:43 *********	18-JUL-83	15:13 ***** 0:00
	LOCK.ME.2 *LOCKED.UP.1 *LOCKED.UP.2 END OF FILE. >PATHNAME: /EXAI PROGRAMS >PATHNAME: /EXAI PROGRAMS	BAS BAS MPLES DIR XAMPLES/	1 3 2 PROGRAMS	21-MAR-83 18-MAR-83 29-AUG-83	3 11:43	18-JUL-83	15:13 ***** 0:00
	LOCK.ME.2 *LOCKED.UP.1 *LOCKED.UP.2 END OF FILE. >PATHNAME: /EXAI PROGRAMS >PATHNAME: /EXAI PROGRAMS	BAS BAS MPLES DIR XAMPLES/	1 3 2 PROGRAMS	21-MAR-83 18-MAR-83 29-AUG-83	3 11:43	18-JUL-83	15:13 ***** 0:00
	LOCK.ME.2 *LOCKED.UP.1 *LOCKED.UP.2 END OF FILE. ************************************	BAS BAS MPLES DIR XAMPLES/ TYPE	1 3 2 PROGRAMS BLOCKS	21-MAR-83 18-MAR-83 29-AUG-83 3 MODIFIED	3 11:43	18-JUL-83	15:13
INCOLINER DAS I NO DAILS IS-COLOG ISING	LOCK.ME.2 *LOCKED.UP.1 *LOCKED.UP.2 END OF FILE. >PATHNAME: /EXAI PROGRAMS >PATHNAME: /EXAI PROGRAMS NAME WHIZBOOM	BAS BAS MPLES DIR XAMPLES/ TYPE BAS	1 3 2 PROGRAMS BLOCKS 1	21-MAR-8: 18-MAR-8: 29-AUG-83 1 MODIFIED 29-AUG-8:	3 11:43	18-JUL-83	15:13 ***** 8:00 ***** 15:13

What you should know about the International Apple Core.

If you're like most Apple users, you don't realize the many benefits of an IAC membership. Or what it can do for you and your computer.

So what's an IAC?

International Apple Core[™] is a nonprofit organization of Apple users and user groups. We are dedicated to providing education, information and support to users of Apple and Apple-compatible products.

We aren't just for clubs. An individual can enjoy all the special benefits we have been providing user groups since 1979. You may share information on new applications. Or learn the latest on products. Or keep up on Apple events. Even receive specialized training.

If you'd like to join a local user group or contact other Apple enthusiasts, we can help you find them A membership

That pays you.

As a member of IAC you nearly get paid with what you will save. By joining you will save nearly \$20 on our electronic spreadsheet, IACcalc[™]. Not to mention all the other benefits only available to you as a member.

Information, please.

IAC provides many sources of information. Your \$30 yearly membership fee brings a 12-issue subscription to Nibble magazine devoted to Apple systems and compatibles. Nibble features more than \$50 worth of readyto-run Apple programs in each issue. The programs focus on home, business, education and entertainment. Nibble also features new products, reviews, tips and techniques for learning more about your Apple and having fun doing it!

You will be eligible to receive the IAC Disk of the Month, a subscription to user contributed software. Each disk presents themes like games, education, or a potpourri.

Get an education.

You'll receive many educational benefits from our software programs. Our 3Pak[™] series of theme packaged programs includes Educational, Financial, Games and the popular Logo. We have an Applesoft Tutorial and Education disk which is great for children.

Support for your Apple and you.


For as little as \$50 annually and no deductible, you can protect your hardware, software and disks for up to \$15,000.

Attach-Bios and $CP/M \rightarrow SOS$ Converter are ideal disks for Apple II Pascal and Apple III CP/M® application writers, vendors and users. All documentation is on the disks and no softcard is required to run Converter.

Invite your friends and save.

IAC offers user groups a special package. For \$90 your group receives a full year IAC membership and a subscription to Nibble. Included are the Disks of the Month and a listing of other IAC affiliated user groups world wide.

Individually or as a group you can't lose. So fill out the membership coupon below. And don't forget to ask for our product catalog.



The companies we keep.

Here is a list of the corporations that support and sponsor the International Apple Core.

Apple Computer Inc., Cupertino, CA Brock Software Products, Crystal Lake, IL Burtronix, Orange, CA Digital Research, Pacific Grove, CA East Side Software Co., New York, NY Educational Software Products, Glencoe, IL Electronic Arts, San Mateo, CA General Microcomputer, Inc., Michigan City, IN Hayes Microcomputer, Norcross, GA Houston Instrument Division, Austin, TX Howard D Sams Co. Inc., Indianapolis, IN M&R Enterprises, Santa Clara, CA Macworld, San Francisco, CA Multi-Tech Systems, Inc., New Bilghton, MN Nestar Systems, Inc., Palo Alto, CA Nibble/microSPARC, Inc., Lincoln, MA Source Telecomputing, McLean, VA Sundex Software Corporation, Boulder, CO Turning Point Software, Watertown, MA Vagabondo Enterprises, Aptos, CA Verbatim Corporation, Sunnyvale, CA

Apple, Apple II, Apple III and SOS are registered trademarks of Apple Computer, Inc.

International Apple Core is Licensed by Apple Computer, Inc. to use certain of the latter's trademarks.

Membership Application

□ \$30 U.S. Individual S40 Canada & Mexico Individual □ \$72 International Individual □ \$90 U.S. User Group Package □ \$152 International User Group Package

IACcalc and 3Pak are trademarks of International Apple Core.

CP/M is a registered trademark of Digital Research.

Nibble is a registered trademark of microSPARC, Inc.

Name	
Name	

Address

City_

State/Zip ____

All Memberships Include a 12-Month Subscription to Nibble.

Please allow 6 to 8 weeks for the delivery of your first Nibble.



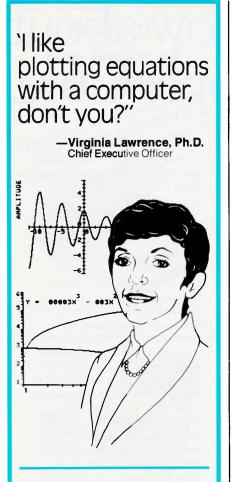
908 George Street Santa Clara, CA 95050

Circle 157 on Reader Service Card.

 Payment enclosed (U.S. funds only) VISA MasterCard Please send your product catalog.
Charge Card No.
Interbank No. Expiration Date
MO DAY YEAR

Country

Signature



If you're like me, you'd rather not plot data by hand. That's why I've made sure that **CALCU-PLOT™** can plot your data and equations quickly and easily.

CALCU-PLOT™ can graph your equations, their derivatives, and their integrals.

And if you think our equation plots are great, wait until you see our data plots. You can choose linear, semi-log, log-log, or polar coordinates.

CALCU-PLOTTM is the professional equation solver from Human Systems Dynamics, publishers of The Statistics Series. Like the other programs in The Series, **CALCU-PLOT**TM easily performs sophisticated work for professionals at an affordable price.

\$150.00

For more information, call me on our toll free number.



Figure continued.							
VEPV	.SHORT B	AS	1	NO DATES		18-JUL-83	15.13
	R.DEMO B	AS	i	<no date=""> <no date=""></no></no>		18-JUL-83	
PART		AS	ĩ	29-AUG-83	16:54		
PART	2 B	AS		(NO DATE)		18-JUL-83	
E.S.	P. F	AS	3	NO DATE>		10_111_02	15.14
	SELF E	AS .	ĩ	29-AUG-83	17:02	18-JUL-83	15:15
				29-AUG-83	17:09	18-JUL-83	15:15
	FRUIT E	BAS BAS BAS BAS BAS BAS	ī	29-AUG-83		18-JUL-83	
	UGATE E	BAS	1	29-AUG-83		18-JUL-83	
CONJ	UGEATEN E	BAS	1	29-AUG-83			
	UGEAT E	BAS	1	<no date=""></no>		18-JUL-83	
USE.	SUB E	BAS	1	29-AUG-83	17:25	18-JUL-83	15:16
	.TEXT E	BAS	3	29-AUG-83 29-AUG-83 29-AUG-83 29-AUG-83	17:26	18-JUL-83	15:16
	TEXT E	BAS	1	29-AUG-83	17:28	18-JUL-83	15:16
ADDR	ESS	BAS	4	29-AUG-83	17:31	18-JUL-83	15:17
MAKE	.BLACK.BOOK E	BAS	1	29-AUG-83	17:34	18-JUL-83	15:17
EXEC	DEMO E	SAS	0	29-AUG-83	17:39	18-JUL-83	15:17
AWAY	PROGRAM E	BAS	1	29-AUG-83 19-MAR-83	12.12	18-JUL-83	15.19
		280	1	29-AUG-83			
	EXEC 7	TXT BAS	i	29-AUG-83			
POKE	R F	BAS	1	29-AUG-83	17:43	18-JUL-83	15:18
		TXT		29-AUG-83			
SHOW	OFF.EXEC 7			29-AUG-83			
511011	orreader .						
END OF	FILE.	*****	*******	*******	*******	*******	****
	ME: /EXAMPLES						
DATA	DIF	2	1 29	-AUG-83 18	3:07 28	-MAR-83	0:00
				*********		********	
	NAME: /EXAMPI	LES/DA	ATA				
DATA NAME			T OCKE	MODIFIED		CREATED	
MAPPE:			BUCKO	HODITIED		CREATED	
FOUR	FRUITS 7	TXT	1	29-AUG-83	17:11	18-JUL-83	15:20
	LIST 7	TXT	ī	29-AUG-83	17:17	18-JUL-83	15:20
		TXT	1	29-AUG-83 29-AUG-83	17:27	18-JUL-83	15:20
BLAC	K.BOOK 7	TXT	3	29-AUG-83 29-AUG-83 18-MAR-83	17:34	18-JUL-83	15:20
PICT	'URE E	BIN	17	18-MAR-83	0:00	18-JUL-83	15:21
LIST	FILE	TXT	1	29-AUG-83	17:02	29-AUG-83	17:02
POKE	K.BOOK T URE E FILE T R.EXEC T OFF.EXEC T	TXT	1	29-AUG-83	17:28	29-AUG-83	17:28
SHOW	OFF.EXEC 7	TXT	1	29-AUG-83	17:29	29-AUG-83	17:29
END OF	FILE.						
	**********		*******	******	*******	*********	****
>PATHNA	ME: /EXAMPLES	5					
				-AUG-83 13			1.00
EXTRAS	DI!	*	1 29	-AUG-83 1	1:53 28	-MAK-83	0:00
EXTRA	INAME: /EXAMPI	ES/EZ	TRAS				
NAME			at ocks	MODIFIED		CREATED	
NAME	•	IFG I					
TIME		BAS	7	28-MAR-83 29-AUG-83	14:32	18-JUL-83	15:21
	DIRECTORY		í	29-AUG-83	17:53	18-JUL-83	15:21
Non Le				27 1100 00			
END OF	FILE.						
*****	*********	*****	*******	*******	*******	*******	****
>PATHNA	ME: /EXAMPLES	5					
POSTAG	E.RATES BAS	5	8 17	-JUL-83	0:00 17	-JUL-83 I	3:00
							State State
BLOCKS	FREE: 108	BLC	OCKS USE	D: 172	TOTAL	BLOCKS :	280
						A STANKING	End of figure.
						CITAL CALLS	

sub-subdirectory filenames, four columns; and so on.

PROCAT customizes its listing to the width of your screen. If you're using an 80-column display, PROCAT will list the name, type, length, date modified, and date created for each file. For a 40-column display, it displays only the name, type, and length information. See **Figure 2** for an example of 80-column PROCAT output.

If you want to examine the contents of any single directory or subdirectory on the disk, simply type in that directory's full pathname at the NAME OF VOLUME? prompt. For example, to examine the contents of the PRO-GRAMS directory in **Figure 2**, type EXAMPLES/PROGRAMS at that prompt. PROCAT will output only the contents of that directory and any subdirectories it contains. If you know a file exists on the disk but do not know its pathname, respond Y at the prompt SEEK PATH-NAME FOR A SPECIFIC FILE? and enter the name of the file you are seeking at the next prompt. PROCAT will locate the required pathname and display the following message:

>>>GOT IT! < < THE PATHNAME FOR E.S.P. IS EXAMPLES/EXTRAS/E.S.P. RUN THIS FILE NOW? (Y/N)

ProDOS brings new speed and capabilities to the Apple II family, and now PROCAT can help you use these improved features.


Write to Viktor Rubenfeld at 4012 Highland Avenue, Manhattan Beach, CA 90266.

CP/M for the APPLE IIC

Apple IIc owners can now run the single largest body of software in existence. Enter the CP/M world with the new Z-80c from Applied Engineering and introduce your IIc to thousands of new programs. With the Z-80c, vou'll be able to run Wordstar, dBase II, Turbo Pascal and thousands of other programs that require CP/M. But your IIc will still be your IIc because the Z-80c only turns on when using a CP/M disk. The Z-80c comes standard with the new 4.0 software, the most advanced system for running CP/M programs ever. But it also runs other versions of CP/M including the popular 2.2 and 2.23 and is fully compatible with Microsoft disks with no preboot.

But naturally you'd expect top performance from the Z-80c. After all, it's from Applied Engineering and we've got years of experience with Z-80 cards for the II+ and IIe.

The Z-80c can use all 128K in the IIc, or 64K can be



reserved as a RAM disk. The Z-80c fits neatly inside the IIc. Installation is easy and only takes about 10 minutes (it just plugs in). After installation, your IIc will act and look just like other IIc's, only now you can run all that great CP/M software that others can only dream about.



The Z-80c comes complete with Z-80 card, 4.0 operating system, utility disk, a plain English owners manual and a 3 YEAR WARRANTY. And although the Z-80c is the only CP/M interface on the market for the IIc, we've priced it as though the competition was fierce.

When you consider the fact that many people spend 2 or 3 thousand dollars on a CP/M only computer, our price of \$159 is an offer that's practically irresistible. The Z-80c will give you two computers in one and the advantages of both, all at an unbelievably low price.

Call (214) 492-2027

9 a.m. to 11 p.m. 7 days a week Send check or money order P. O. Box 798 Carrollton, Texas 75006

VISA



MasterCard, Visa and C.O.D. welcome. No extra charge for credit cards. Texas residents add 51% sales tax. Add \$10.00 if outside U.S.A.

CAP it all off

Shift the burden of switching the capslock key on and off to your computer.



by Richard P. Winslow

witching the caps-lock key on and off

while programming or when going from Pascal to DOS is bothersome. If you operate a DOS/BASIC program development system and also frequently use other operating systems such as Pascal, you can inhibit the caps-lock hassle when you switch between systems by implementing the DOS/BA-SIC environment described in this article.

All BASIC programs using printers require some modifications for maximum effectiveness in this environment. However, since the implementing routines are standard, inserting them in your programs is an easy task and doesn't require re-invention for every program. Also, only those BA-SIC programs that output data to locations other than the screen will require modification. A little programming is not a high price to pay for a keyboard environment that is consistent from one operating system to another.

What I want is a system with a keyboard that gives me shifted upper/low-40 inCider April 1985

ercase for Pascal, word processing, data entry, and display literals in BASIC, and automatic caps lock for DOS and BASIC keywords. Then the caps-lock key could remain in the up position most of the time, so I wouldn't have to remember to check its status when switching from one operating system to another.

The Restricted-Case Environment

The //e has an operating mode that provides this kind of operation when running DOS and entering BASIC programs. Apple refers to it as "restricted case" mode. To enter this mode, you must first activate the //e's built-in 80column firmware, which is present whether or not the machine contains an 80-column card. If your //e doesn't have an 80-column card, you activate the firmware by typing POKE 49162,0 then PR#3. Typing PR#3 activates the firmware if you have an 80-column card.

After activating the firmware, invoke the restricted-case mode by pressing the escape key, then the R key. Nothing happens on the screen, but internally some gear shifting takes place. Now, with the caps-lock key up, type in the DOS command, CATALOG, and see the word "CATALOG" displayed in all caps.

Next try typing in a line of BASIC that contains a display literal—something between quotation marks-such as 10 PRINT "Hi Mom!". The BASIC keyword PRINT will appear in all caps without having to shift for it. Also notice that between the quotation marks the keyboard automatically switches into lowercase with an active shift key.

A further bonus from activating the 80-column firmware is a special "escape mode" cursor when you're using the escape and arrow (or I, J, K, M) keys to move the cursor around during program editing. This special cursor contains an inverse plus sign (+) while escape mode is active. Press the escape key once to see the new cursor, and again to return to the normal cursor.

Establishing the **Operating Environment**

Now that you know the //e is capable of the type of operation you want, all that remains is to make invoking restricted mode automatic in a program. **Listing 1** is a short BASIC routine that serves this purpose. As shown, it assumes an 80-column card is installed. If your //e doesn't have an 80-column card, be sure to include POKE 49162,0 before issuing the PR#3.

A convenient way to use the routine to establish your programming environment is to include it as part of your hello program. Once the routine runs, the environment is set until the system is re-booted, you hit control-reset, you or your program issues some other PR# command (like PR#1 to turn on your printer), or the 80-column firmware is deactivated.

Programming Considerations

The routine shown in **Listing 1** is set up to enter and execute a short (9byte) machine-language routine in page 3 of memory (\$0300 hex, 768 decimal). The routine itself may be placed in any convenient location in the Apple's memory. All you need to do is change the 768 and 767 in the FOR statement and the subsequent CALL statement to reflect the new location. As an example, to locate the routine in page 40 of memory (\$4000 hex, 16384 decimal) the FOR statement becomes FOR I = 16384 to 16383 + 9 and the CALL becomes CALL 16384.

If you decide to use your hello program to establish the restricted-case operating environment, you will want to preserve that environment as you run your various programs. Without incorporating some precautions, running a program that contains PR# commands will result in bizarre screen effects, especially if your machine has an 80-column card.

•80-Column Programs. Those programs that use both the printer and the screen will need some modifications at program entry, program exit, and whenever the program switches its output from screen to printer and back again.

Listing 2, the routine used at entry and exit, is similar to **Listing 1** with the addition of a PEEK statement to check if the 80-column firmware is active. If the answer is no, the routine turns it on and sets up the restrictedcase environment as in **Listing 1**.

Having established the 80-column screen and restricted-case operation, issuing a PR#1 to access the printer without first deactivating the 80-column firmware will result in a "sprained" screen display. To deactivate the 80column firmware, your program simply issues a PRINT CHR\$(21).

Use the routine in **Listing 3** to switch from sending output to the screen to sending it to an Epson-compatible printer. When the printing is done and you wish to switch back to screen output, issue a PR#3 and CALL the machine-language routine previously POKEd into memory to re-establish the restricted-case environment.

When exiting the program, it's a good idea to use the PEEK in **Listing 2** to determine if the operating environment is still intact. If necessary, issue a PR#3 and again CALL the machine-language routine to re-establish the restricted-case environment.

• 40-Column Programs. Those programs that run best with a 40-column screen can still operate in this environment. After using the routine in Listing 2 at the start to check for, and if necessary establish, the 80-column restricted-case environment, your program should issue a CALL 52569 to switch from an 80-column display to a 40-column display. This CALL leaves all other operating parameters intact. You will also need to use this CALL when switching back from printer output to screen output within a program. Programming Without an 80-Column Card. Machines that don't have an 80-column card will use the same programming considerations just discussed, with the requirement that the POKE 49162,0 be used just before issuing any PR#3 commands. Programming on these machines doesn't require the CALL 52569 to enable the 40-column display.

Using a hello program that establishes an 80-column environment and then running some system software supplied by Apple such as Master Create or FID without first manually switching to a 40-column screen produces some hard-to-read displays. To manually change from an 80-column display to a 40-column display, press the escape key followed by the 4 key. Pressing escape then 8 returns your display to 80 columns. Neither of these escape sequences affects the restricted-case environment.

Now you are set to try these procedures out on your printer. The caps lock is a problem no more.■

Write to Richard Winslow at Hall's Ranch Rt., Box 8455, Wheatland, WY 82201.

Listing 1. This BASIC routine invokes the restricted-case mode. Line numbers will depend on where you insert the routine in your program.

```
PRINT CHR$(4);"PR#3"
FOR I = 768 TO 767 + 9
READ J
POKE I, J
NEXT I
DATA 173, 251, 4, 9, 128,
141, 251, 4, 96
PRINT
CALL 768
```

Listing 2. Listing 1 modified for programs that use both a printer and the screen. IF PEEK (-16353) < 128 THEN PRINT CHR\$(4); "PR#3" FOR I = 768 TO 767 + 9 READ J POKE I, J NEXT I DATA 173, 251, 4, 9, 128, 141, 251, 4, 96 PRINT CALL 768

Listing 3. This routine switches from sending output to the screen to sending it to an Epson-compatible printer.


> PRINT CHR\$(21) PRINT CHR\$(4);"PR#1" PRINT CHR\$(9);"80N"

"...Damn near letter quality!"

The high quality, square dot technology used by Legend produces a character so clear, so crisp our users tell us it's "damn near letter quality!" We invite comparisons. In fact, we're so confident about our quality we'll be happy to send you an actual sample of legendary output, just for the asking. Legends are perfect for those important reports and proposals as well as regular office correspondence. The graphs and charts you create with Legend are stunningly good! All you have to choose is how fast you want to go. We use a top-quality carbon ribbon common to the world's most popular typewriter that makes each and every character clean and sharp. And we're so sure about the reliability of our Legends we guarantee our print head... for life!



The LEGEND 880 provides over forty fonts, all software-selectable and is rated at 80 cps but purs along at a comfortable RTS of 104 characters per second. It's designed to work with all popular computers including IBM, most of the IBM-compatibles as well as Apple, TI and Commodore. And all this can be yours today at a really affordable price!



The LEGEND 1080, rated at 100 cps gives you the quality of the 880 at a faster RTS of 140 characters per second. And simple, easy-to-use switch settings bring forty fonts to your fingertips! True Epson compatibility means you can run all the popular software packages including Lotus 1-2-3, Symphony, Framework, Wordstar and more!



The LEGEND 1380 is perfect for high speed, high performance applications. Rated at 130 cps, it produces legendary print quality at an incredible RTS of 163 characters per second. Full IBM graphics compatibility along with downloadable character sets allows you to design your very own fonts and run all of the new IBM graphics software.

Upgrade your printer buffer for only \$1.00. For a limited time only you can upgrade the buffer in either your Legend 1080 or Legend 1380. See your dealer for all the details.

For more information about these and the full line of Legendary printers contact Legend Peripheral Products, 6041 Variel Avenue, Woodland Hills, Ca 91367. Telephone (818) 704-9100. Outside CA call toll-free 1-800-321-4484. Telex 662436.



Circle 428 on Reader Service Card.

Trademarks—IBM International Business Machines Corporation/Epson-Epson America/Lotus 1-2-3, Symphony/Lotus Development Corporation/Framework-Ashton-Tate/Wordstar-MicroPro Apple-Apple Computer/Commodore-Commodore Business Machines-TI-Texas Instruments Legend and RTS-Cal Abco, Legend Peripheral Products

HINTS 'N' TECHNIQUES

Apple users know that there's always an easier way to get the job done. A shortcut here, an elegant little twist there. That's what Hints 'n' Techniques is all about. It's a technical information swap for readers who want to share their programming pointers, DOS tips, hardware secrets, and all those other little insights that make you go "Ahal" in the night. So read on and see if you don't find just the solution you've been looking for.

Turn the Page

by Mark R. Craven

How many times have you read about text pages 1 and 2 and hi-res graphics pages 1 and 2? The hires pages you probably know. Text page 1 is for both text and lo-res graphics. But what about text page 2? All the Applesoft Programmer's Reference Manual says is, "It is not easily accessible to the user."

Well, that statement is not really true. It is quite accessible with only a couple of POKE statements. The two short Applesoft BASIC listings, FLIP-FLOP.1 and FLIPFLOP.2 (Listings 1 and 2), demonstrate a screen-flipping technique that displays screens from both text pages.

Using the Listings

Page 2 is stationary text; that is, you may not write on that screen. It's strictly to be BLOADed from another program to display a large body of text occasionally for reference.

Refer to the **Table** for line descriptions of the listings. FLIPFLOP.1 creates a screen display on text page 1. That portion of memory where page 1 resides (\$0400-\$07FF or 1024-2047) is then saved as a binary file named INSTR. FLIPFLOP.2 then resets the Applesoft-program LOAD vectors so it loads itself above page 2. Finally, the INSTR file is loaded into the memory range of text page 2 (\$0800-\$0BFF or

Listing 1. FLIPFLOP.1.

10 TEXT : HOME 20 FOR I = 1 TO 3: READ B\$(I): NEXT 30 FOR I = 1 TO 10: READ A\$(I): NEXT 90 V = 4:X\$ = "FIRST WE WILL CREATE THE INSTRUCTIONS": GOSUB 240 :V = 6:X\$ = "ON PAGE ONE OF TEXT, THEN WITH THE": GOSUB 240 :V = 8:X\$ = "STROKE OF A KEY, WE WILL SAVE PAGE ONE": GOSUB 240 100 V = 10:X\$ = "TO PAGE 2 (\$0800-0BFF) FOR USE WITHIN": GOSUB 2
40:V = 12:X\$ = "THE NEXT PROGRAM, FLIPFLOP.2": GOSUB 240
110 VTAB 23: HTAB 1: PRINT "PRESS ANY KEY WHEN READY...";: GET X\$: POKE - 16368,0 120 HOME FOR I = 1 TO 3: GOSUB 250: NEXT 130 FOR I = 1 TO 5: VTAB 6 + 2 * I: HTAB 1: PRINT A\$(I): NEXT FOR I = 1 TO 5: VTAB 6 + 2 * I: HTAB 21: PRINT A\$(5 + I): NEXT 140 150 PRINT : PRINT "^L MEANS CONTROL-L -=CONTROL KEY" 160 VTAB 23: PRINT "PRESS ANY KEY TO CONTINUE...";: GET X\$: POKE 170 - 16368,0 PRINT CHR\$ (13); PRINT CHR\$ (4);"BSAVE INSTR,A\$400,L\$400" DATA "INSTRUCTION PAGE FOR","YOUR SPECIAL PROGRAM","(FOR DE 180 190 200 MO PURPOSES ONLY)" DATA "^A=MOVE CURSOR UP", "^B=MOVE CURSOR DOWN", "C=CLEAR S CREEN", "^E=ENTER EDIT MODE", "^F='FIND' MODE", "^O=OPEN FILE" , "^L=MOVE CURSOR LEFT", "R=MOVE CURSOR RIGHT", "^S=NEXT SCRE 210 DATA EN", "^T=TERMINATE SESSION" 220 HOME : PRINT "YOUR INSTRUCTION SCREEN IS NOW COMPLETE": PRINT : PRINT "NOW YOU MUST RUN THE SECOND PROGRAM": PRINT : PRINT FLIPFLOP.2 230 VTAB 23: PRINT "END": END VTAB V: PRINT X\$: RETURN 240 250 VTAB I + 2: HTAB 20 - LEN (B\$(I)) / 2: PRINT B\$(I): RETURN

Listing 2. FLIPFLOP.2.

10 REM RESET PROGRAM POINTERS TO THE END OF PAGE 2 TEXT (\$0C01 --3073) 20 IF PEEK (104) < > 12 THEN POKE 103,1: POKE 104,12: POKE 3 072,0: PRINT CHR\$ (4); "RUN FLIP-FLOP.2" PRINT CHR\$ (4); "BLOAD INSTR,A\$800": REM LOAD PAGE 2 INSTRU 30 CTIONS INTO PAGE 2 TEXT MEMORY 40 TEXT : HOME REM SET UP SCREEN DISPLAY TEXT PAGE 1 50 FOR I = 1 TO 10: READ A\$(I): NEXT FOR I = 1 TO 10 60 70 VTAB 2 * I + 2: HTAB 10: PRINT A\$(I) 80 90 NEXT DATA ,"THIS IS AN EXAMPLE","OF USING PAGE 2","AS AN INSTRU CTION PAGE","AND FLIP FLOPPING","BETWEEN THE TEXT SCREENS", "UNDER THE CONTROL","OF THE USER."," ","ITS EASY!","P RESS ANY KEY TO CONTINUE..." 100 VTAB 24: HTAB 1: PRINT "<ESC> FOR INSTRUCTIONS...<Q> TO QUI T..";: GET X\$: POKE - 16368,0 IF X\$ = CHR\$ (27) THEN 150 IF X\$ = "Q" THEN 180 110 120 130 GOTO 110 14Ø 15Ø POKE - 16299,0: REM SOFT SWITCH FOR PAGE 2 GET AS: POKE - 16368,0 160 POKE - 16300,0: GOTO 100: REM SOFT SWITCH FOR PAGE 1 170 180 END

Table. Program line descriptions.				
Line(s)	Description			
FLIPFLOP.1				
90-110	List program information screen.			
170	Ensures that the screen display doesn't scroll before disk write.			
190	Saves page 1 text to binary file INSTR; sets parameters.			
200-210	Create a display screen of commands.			
FLIPFLOP.2				
10	Checks if program pointers are set above text page 2.			
100-170	A looping routine that displays text pages 1 and 2.			

2048–3071), making it a simple matter to flip between pages and display either one.

Type in the two listings as shown. If you need help, refer to "Beginner's Cookbook" on p. 110 of this magazine. Then RUN FLIPFLOP.1 (Listing 1). First you'll see a list of information about what the program will be doing. After you read the first screen, press any key to advance to the second. The screen of commands that follows is the display FLIPFLOP.1 creates. After the screen is full, the message PRESS ANY **KEY TO CONTINUE appears. Ob**viously, the message regulates program flow, but it also serves as a warning that the screen save is about to take place.

Creating the demonstration instruction page is the sole function of FLIP-FLOP.1. To create your own displays, you must use your own DATA statements or PRINT statements. When your screen is finished, save it by typing BSAVE INSTR,A\$400,L\$400. You can make as many screens as you want by BSAVEing under different names.

FLIPFLOP.2 (**Listing 2**) creates the page-flipping routine using INSTR. If the Applesoft-program LOAD vectors aren't set to the area above text page 2, they must be reset to load FLIP-FLOP.2 at \$OCO1 (3073), instead of \$0801 (2049), which happens to be the text page 2 area of memory. This is why your *Programmer's Manual* says that page 2 is not easily accessible. Page 2 is the normal Applesoft program loading address.

A looping routine enables you to display pages 1 and 2 of text. Note how fast the screen fills. You receive instant instructions at the press of a key. This page-flipping routine lends a professional look to programs where large blocks of text need to be displayed. You can BLOAD a new instruction screen at any time, as long as you created the appropriate screens to load.

A Graphics Bonus

This technique will work with lo-res graphics as well as text. As noted on page 132 in your *Programmer's Manual*, the soft switch for graphics is POKE – 16304,0. Once you create your lo-res graphics, you need only BSAVE as before. Just be sure that, before you display the screen, the POKE – 16304,0 is executed along with a POKE – 16299,0, the page 2 soft switch, so you'll display lo-res graphics from page 2.■

Write to Mark R. Craven at 662 Raygene Way, North Salt Lake, UT 84054.

File Compactor

by Dale A. Etheridge

Have you ever noticed that the more you modify the files on a disk, the slower disk access becomes and the noisier your drive gets? This occurs whether you're writing programs or using a word processor.

The reason is a little quirk in the DOS 3.3 (and earlier) operating system. When you save a changed file, DOS starts putting it at the same location previously used by the file. If the file is now larger, however, it may not all fit if something else is stored immediately following the original file. In that case, sectors of the new version get scattered around wherever there's room. Then, when the file is retrieved, DOS has to look for it in two or more locations, and that takes time—more time than if the sectors formed one contiguous block. The more you work with a disk, the more segmented and scattered the files become and the harder your disk drive must work.

The FID program on your DOS Master Disk is the answer. With it you can compact all the files on a disk into contiguous blocks. While this can be done with a one-drive system, two drives make it easier, and the following instructions are based on two drives.

Here are the steps to follow:

1) Copy the disk to be compacted onto a "work disk" using COPY, COPYA, or any similar copy program. (The work disk should be in drive 2.) If your copy program is one that displays the copied sectors, you'll see this procedure's dramatic before-and-after effects.

2) Remove the original disk from drive 1 and replace it with a disk that contains the FID program from your System Master disk. Then, type BRUN FID,D1.

3) With your work disk in drive 2. use the FID catalog function to check that all the files are unlocked. If not, unlock them with the FID unlock function. To speed things up, use the equals sign (=) wildcard for the filename and no prompting.


4) With FID's delete function, remove all of the files on the work disk (using the wildcard again). This retains DOS on the disk, but clears the segmented files.

5) Place the original disk in drive 1, and use FID to copy the files from the original disk onto the work disk. Again, the wildcard name makes it easier.

6) You can now quit FID and return to your copy program to copy the work disk back over the original disk.

You now have all the files on your disk stored in contiguous blocks. File retrieval should be faster and quieter, and, as a bonus, you have the "work disk" as a back-up of your original. ■

Address correspondence to Dale A. Etheridge at 5026 Roswell Street, Las Vegas, NV 89120.



Circle 11 on Reader Service Card.

THE ONLY NEWSLETTER

12 Pages a month of clear, concise, easy-to-read capsule reviews. Up-to-the minute and jam-packed with information guaranteed to help you make intelligent, informed software buying decisions.

... ONLY ON SOFTWARE

Reviews and Nothing But Reviews! No Articles! No Ads! No Hardware Evaluations! And not just the "Best Sellers', but the "Best Software" we can find in Education, Entertainment, Personal Productivity, and Home Management! PLUS "Special Reports" on categories like Math, Word Processing, Action Games, Typing, Astrology and more!

ONLY FOR APPLE

Covers the entire Apple II Family - II, II + , IIe, IIc PLUS a special "MacHome" section covering the best home software for the Macintosh.

All For Less Than An Average Piece of Software \$29.95 For 12 Issues

FREE SAMPLE ISSUE

Call or mail the coupon today and we will send you your first issue of SOFTWARE UPDATE **FREE!** You won't receive a bill until you've had plenty of time to read it and look it over, and even then, your satisfaction is **guaranteed.** If you don't want to continue receiving SOFTWARE UPDATE, just mark "Cancel" on the bill and send it back. The first issue is yours to keep.

1-800-841-8000 ext. 19

SOFTWARE UPDATE P.O. BOX 85 MERION, PA 19066

- □ Please BILL ME \$29.95 for 12 issues.
- SPECIAL OFFER I'd rather PAY NOW and receive 13 issues for the price of 12 \$29.95

□ Payment Enclosed □ Visa □ MasterCard

Name				
Address				
City	State		Zip	
Credit Card #		exp.		
ignature				

Add time-dating capability to your Apple II with an internal clock. We compare three of the most popular units.

ole

by Steven Williams pple Computer omitted an internal clock from its II series of computers, and for many applications such a device is, indeed, unnecessary. But a clock is essential to any software that handles chronological data. Ready access to time and date is necessary for business, bulletin board control, and building environment programs.

Put

To meet these needs, a number of independent manufacturers market Apple II clocks. Most of these devices come in the form of a card that fits into one of the computer's peripheral slots. In this article I'll take a look at three of the most popular of these clocks: Timemaster II, Thunderclock Plus, and Apple Clock.

Timemaster II

Applied Engineering, a seasoned firm that devotes its resources solely to Apple peripherals, has marketed three clock cards since 1980. The versatile Timemaster II is the latest addition to the firm's clock showcase. Timemaster II sports four modes of operation. Not only can it return the date and time in its own format, but it can simulate the formats of Apple Clock, Thunderclock, and the original Timemaster. Hence, Timemaster II may be used with software tailored for other clocks—programs such as ProDOS, which Apple designed with Thunderclock in mind. (According to Apple, future releases of ProDOS will support Timemaster II.)


Timemaster II's two DOS 3.3 disks contain routines in Applesoft BASIC, assembly language, and Pascal to locate the clock card's slot, setting, and reading. Demonstration programs such as a hi-res analog clock and a millisecond stopwatch are among the BASIC files that come on the disks. There is also a routine to interface the clock with CP/M.

Running a program called Install DOS Dater patches a DOS 3.3 disk to automatically stamp the date and time on the disk catalog whenever you SAVE, BSAVE, or RENAME files. While many Apple II users cherish Install DOS Dater, ProDOS owners need not use the utility. Since Timemaster II can simulate Thunderclock, it will date- and time-stamp a ProDOS file without a patch.

One of Timemaster II's most rewarding uses is to generate interrupts at established intervals. Periodic interrupts can do such things as check a modem for incoming calls or empty a buffer of data. The programmer may specify intervals of an hour, a minute, a second, or 1/1024 of a second by storing certain values in two control registers on the clock card.

A NiCad battery on the Timemaster II card manages the clock when the Apple is turned off or the power fails. Charging itself while the computer is on, the battery can maintain the clock for five to seven months before recharge is necessary.

Since Timemaster II simulates the Thunderclock and Apple Clock and functions under Applesoft BASIC. 6502 machine language, Pascal, and



CP/M, it's compatible with almost all clock-dependent software. Also, the programmer friendliness of the clock's interrupt capability and supplementary routines should encourage software authors to incorporate it into commercial programs.

Thunderclock Plus


Thunderclock Plus, the only clock mentioned in the ProDOS manual, has won Apple Computer's endorsement as the official ProDOS timepiece. It assumes, without modifications, Pro-DOS date- and time-stamping duties.

The single Thunderclock Plus disk contains 24 machine-language and **BASIC** (both Integer and Applesoft) programs. One binary utility called Screen maintains a time readout. Another program lets you read the time without using the on-card firmware. A demonstration highlights the clock's salient features.

Thunderclock's outstanding 56page, 8½-by-5½-inch User's Guide documents each program thoroughly. The "All About Interrupts" chapter, for instance, explains the manipulation of interrupts through CALL statements to a machine-language program. The documentation for Timemaster II and Apple Clock can't match the organization and thoroughness of Thunderclock's guide.

Thunderclock, unlike Timemaster

Circle 189 on Reader Service Card.



Data Defenders by Ring King. They're the finest quality protection you can buy for the 11" or 147%" x 11" unburst information you have stored on 51/4" mini-diskettes and printout.

The Ring King 070 Tray holds 70 mini-diskettes in a tough copolymer shell with security lock. The Ring King Flip File II binder holds 20 mini-diskettes and converts to a desktop index. Ring King Looseleaf Files are punched to fit standard 3-

ring binders. Ring King Data Binders hold up to 8" of 91/2" x printout.

Ask for Ring King Data Defenders at your computer supply dealer. Or send for our free, fullcolor catalog of computer support products. Write Ring King Visibles, Inc., 2210 Second Avenue, P.O. Box 599, Muscatine, Iowa 52761. For customer service, phone (800) 553-9647, in lowa (319) 263-8144.



II, lacks a program to date- and timestamp DOS 3.3 files. Instead, Thunderware sells a DOS-Dater utility separately for \$29.

Control characters, embedded within BASIC input statements, command the four different read modes. The clock card can return the date and time in numerics, ASCII a.m./p.m., and ASCII 24-hour formats. It can also simulate Apple Clock. Thunderclock can generate 64, 256, or 2048 interrupts per second, up to twice the rate of Timemaster II.

Two replaceable, size N alkaline batteries power the card. The batteries should last about four years regardless of how often you use the Apple.

One of Thunderclock's innovative applications is monitoring the BSR/X-10 Home Control System, a device that orchestrates remote control of lights and appliances linked to AC outlets. Thunderware markets a \$49 interface to the BSR/X-10. Scheduler Software drives the BSR/X-10 in the "background," which slightly reduces primary use of the Apple.

Thunderclock's chief advantages are its fine documentation, BSR/X-10 compatibility, and sanctioned ProDOS kinship. Apple's endorsement practically ensures software for this clock.

Apple Clock

If you study similarities between clocks, you may wonder why Timemaster II and Thunderclock offer modes that emulate Mountain Computer's Apple Clock. Do competitors recognize this clock as the industry standard?

Apple Clock offers nothing beyond the expected basics-generation of the date and time. Predating ProDOS, Apple Clock isn't equipped to work with the new operating system.

The tutorial and design sections of the Operating Manual, like the "Theory of Operation" chapter, guide the beginner through the workings of the clock. A third of the 51-page documentation describes the Pascal routines provided on the accompanying disk. BASIC software, including a program called Set the Time, is also included.

It takes a surgeon's skill to change the interrupt frequency from one per second to any of 31 other settings, because you must operate on the card with a razor knife and soldering iron. Timemaster II and Thunderclock owners need only POKE certain values into RAM locations.

An on-card NiCad battery draws two hours of charge for every one hour the

Therefore the subscription of the subscription

Introducing TIME is MONEY *personal*, a powerful software tool to help you manage your personal and small business finances.

Rather than tell you how quickly and easily TIME is MONEY can balance your checkbooks, calculate budgets, record tax deductible expenses, print checks, and determine your net worth, we'd like to show you the real program. FREE. Not a demo disk. Not a watered-down version of the

program. "THE REAL McCOY!"

A NO-RISK PROPOSITION

It's called the *TRIAL SIZE* and it comes complete with a tutorial-style manual to help you explore all the ways TIME is MONEY can make your life a little

easier. Best of all it comes to you FREE OF CHARGE! All you have to do to receive your free TIME is MONEY *TRIAL SIZE* is circle the appropriate reader service number below, write us, or call us.

HERE'S WHAT THE CRITICS SAY

• Family Computing, March 1984

"My search for a package that will help me keep track of my financial transactions is over. I have discovered TIME is MONEY."

• Nibble, October 1984

"In short, the main claims of the creators of TIME is MONEY, user friendliness, speed and flexibility, are fulfilled by the program."

• Business Software, July 1984

"I came across this little gem

a couple of months ago. It brings the order of corporate accounting to the chaos of home accounting.

• Software Review, March 1984

"I say that TIME is MONEY is simply the best value for the money."

Send for your free TRIAL SIZE today and decide for yourself.



Turning Point Software 11A Main Street Watertown, MA 02172 617-923-4441

Available for Apple][,][+, //e, //c, and IBM PC, PC/XT, PCjr and compatibles. Apple * is a registered trademark of Apple Computer, Inc. IBM* is a registered trademark of International Business Machines. TIME is MONEY" personal is a trademark of Turning Point Software, Incorporated.

For Apple trial size circle 544 on Reader Service card.

computer is on. Keeping the Apple on for four days, which the manual assures won't damage the computer, fully charges the battery. You can attach an external battery to keep the clock battery charged if you anticipate not using the computer for more than a week.

You might expect Mountain Computer to counter the competitive prices quoted by other hardware makers. On the contrary, they sell their peripheral for more than double Timemaster II's price.

Despite its lack of innovative features, Apple Clock reliably supplies the essential chronological information—the date and time.

Time's up. Now you know what makes three popular clock cards tick.

	Table. Cl	ock comparison chart.	
	Apple Clock	Thunderclock Plus*	Timemaster II
Emulation Mode	None	Apple Clock	Apple Clock, Thunder- clock
Date/Time Stamping	None	Stamps ProDOS; soft- ware stamps DOS 3.3, \$29 extra	Stamps ProDOS in Thunderclock mode; software included stamps DOS 3.3
Interrupts	31 settings from 0.1ms to 3.3×10^7 ms	64, 256, or 2048 per second	Once per hour, minute, second, or 1/1024 sec- ond
Compatibility		Integer and Applesoft BASIC, Binary, Pascal	Integer and Applesoft BASIC, Binary, Pascal, CP/M
Power Source	NiCad self-re- chargeable battery	Two size N alkaline batteries	NiCad self-rechargeable battery

Circle 207 on Reader Service Card.

SPEECH-MUSIC SOUND MASTER: \$39.95

OUND MASTER.

- Recorded Real Voice Talks in English/Chinese/Spanish (Numbers for your programs)
- Music Synthesis: 3 volces, 7 octaves, noise, envelope
 - Full demo disk, 40 page manual, Plug-in card with amplifier

Ask your dealer. Or write or call. Visa/MC accepted. Add \$3.00 for handling (\$10 foreign).

Make custom vocabularies in your own voice with separately available VOICE MASTER. Also with speech recognition and a new music form — Compose and perform by humming.

Tel: (503) 342-1271

covox co.

675-D Conger Street, Eugene, OR 97402 Telex 706017 (Av Alarm UD) Refer to the **Table** to see how each stands up against the other.

Write to Steven Williams at Melrose Drive, Chester, NJ 07930.

Product Information

Apple Clock

Mountain Computer 300 El Pueblo Road Scotts Valley, CA 95066 (408) 438-6650 \$280

Thunderclock Plus

Thunderware P.O. Box 13322 Oakland, CA 94661 (415) 652-1737 \$150

Timemaster II

Applied Engineering P.O. Box 470301 Dallas, TX 75247 (214) 492-2027 \$129

Circle 231 on Reader Service Card.





Menu Magic

by Lee Swoboda

sing ProDOS'' is a sixpart hands-on tutorial describing the use of Pro-DOS, Apple's newest disk operating system for the II family. In February, we examined the file structure of ProDOS. This month we'll start using ProDOS utilities (special-purpose programs) from the built-in menus.

ProDOS comes in two flavors. You get Version 1.0.1 when you buy a Disk II or a DuoDisk drive. It is found on the ProDOS User's Disk that comes bundled with the hardware. Version 1.0.2 is sold with Apple //c's. It comes on the disk called System Utilities. The differences between ProDOS 1.0.1 and 1.0.2 lie in the way you access the ProDOS utility programs. For the most part, however, they do not differ in the operations they perform.

In the discussion that follows, Version 1.0.1 will be synonymous with the User's Disk, Version 1.0.2 will be synonymous with the System Utilities disk, and the master disk will refer to both. Harness the power of Apple's new operating system through its menudriven utility programs.

You boot ProDOS using the same procedure used to boot DOS 3.3. If your computer is off, put the master disk into drive 1 (the internal drive on the //c) and turn the computer on. If it already is on, place the disk in drive 1, type PR#6, and hit the return key. Depending on the version of ProDOS you have, the computer will display either the menu shown in **Figure 1** or that shown in **Figure 2**.

The ProDOS Main Menu

DOS 3.3 starts you off with a "hello" program; so does ProDOS. However,

unlike DOS 3.3, which allows you to name the hello program, the initial ProDOS program is always called Startup. With your master disk, Startup loads the utility programs and then displays the main menu. This menu enables you to select ProDOS utility functions without having to know the ProDOS commands.

Copying Your Master Disk

The first thing you should do is copy your master disk. Like the DOS 3.3 COPYA utility, the ProDOS copy utility formats your disk automatically;



Figure 1. User's Disk main menu.

you don't need a formatted disk.

Here's the technique for Disk II and DuoDisk owners. (//c owners should skip to the section headed "Copying the System Utilities Disk.")

1) Insert the ProDOS User's Disk in drive 1 and start the system either by turning the computer on or by typing PR#6 and pressing the return key. The computer will display the main menu, shown in **Figure 1**, on the video screen.

2) From the main menu type F in upper- or lowercase to select the "Filer" utilities. The computer will display the "Filer" menu shown in **Figure 3**.

3) From the "Filer" menu, type V to select the "Volume" utilities. The computer will display the "Volume" menu shown in **Figure 4**.

4) From the "Volume" menu, type C to select the "Copy" utility. The computer will display the menu shown in **Figure 5**.

5) If you have two disk drives, place a blank disk in drive 2. Respond to the questions in the "Copy" menu by telling the computer to "Copy the volume in Slot 6, Drive 1 to the volume in Slot 6, Drive 2." Because these are the default values, you don't have to type the numbers; just press return and the computer will type the numbers for you.

6) If you have one disk drive, type in the numbers 6, 1, 6, and 1. Don't worry, the computer will tell you when to switch disks. The first three numbers are default values, so just press return to accept them. Type the final 1 before pressing return.

7) The "Copy" menu also allows you to specify a name for the new volume. Because you are making an exact copy of the User's Disk, simply press return. The computer will give the same name to the copy and display it in the screen area after the prompt "New Volume Name."

8) Press return again to accept the default name and start copying. The com-52 inCider April 1985



Figure 2. System Utilities main menu.

puter will first indicate that it is "Formatting" the blank disk. Then it will indicate that it is repeatedly "Reading" and "Writing" pieces of files from the old to the new disk. The in-use lights on the two drives will blink on and off accordingly. When it is done, the computer will return you to the "Copy" menu. For those with one disk drive, the computer will tell you when to switch disks.

9) Press the escape key twice to return to the "Filer" menu.

10) From the "Filer" menu, type Q to exit the menu. The computer will display the "Quit" menu and ask which program you want to load when you quit. It will suggest "BASIC.SYSTEM," which is the ProDOS-BASIC link.

11) Press the return key to accept the default. The computer will restart ProDOS and redisplay the User's Disk main menu. You have finished copying the disk.

Copying the System Utilities Disk

If you are an Apple //c owner, you employ a different method to copy your master disk.

1) Boot the System Utilities disk and wait until the menu shown in **Figure 2** appears.

2) Select the "Duplicate a Disk" option by typing 5 and hitting the return key.3) From the next menu, hit the return key to choose the built-in drive as the location of your source disk.

4) From the next menu, hit return if you have one disk drive, type 2 and hit return if you have an external drive.

5) Make sure that System Utilities is in the internal drive and hit return.

6) If you have two drives, put a blank disk into the external one. If you have only one drive, be sure to follow the prompts that tell you when to insert the blank disk (the destination disk) and when to put System Utilities (the



Figure 3. User's Disk "Filer" menu.

source disk) into the drive. When you reach the menu shown in **Figure 6**, select the default volume name "/UTIL-ITIES" by hitting the return key.

7) The computer will now format the blank disk and copy the contents of the System Utilities disk onto it. Owners of one-drive systems will have to do a lot of disk swapping, as directed by the computer.

8) When the "Duplicating. . .Done!" message appears, hit the escape key to get back to the main menu.

Now that you have a copy of your master disk, whether it is Version 1.0.1 or 1.0.2, label it and store the original in a safe place. Use the copy from now on.

Formatting a Disk

When you buy disks they are blank, but your Apple II can't use a blank disk. It must store information in a specific pattern on the disk so it knows where to find the information later. Therefore, before you can start to store information on a disk, you must *format* (initialize) it—that is, record a magnetic roadmap on the disk for the computer to follow.

In DOS 3.3, the INIT command formats the disk, but ProDOS doesn't have an INIT command (we will see why later in this series). Instead, your master disk contains a utility to format a blank disk.

It's good practice to format all the disks in a box as soon as you open it. That way you won't be caught in the middle of some important program without a formatted disk and without a way to create one.

To learn how to format a ProDOS disk, refer to "Beginner's Cookbook" on pages 110–111 of this month's *inCider*. It will tell you all you need to know.

ProDOS eases formatting by providing menus for you to follow, but the procedure is still not simple and not one you'll want to do often. The great-



Figure 4. User's Disk "Volume" menu.

er difficulty of formatting disks in Pro-DOS (compared to DOS 3.3) makes it all the more important that you keep several formatted disks available.

Other Volume Utilities

Formatting and copying are ProDOS volume (disk) utilities; there are other such utilities as well. Other Version 1.0.1 volume options include the following:

•List Volumes. Press the L key to list the slot number, drive number and volume name of all disks currently available to the computer. ProDOS automatically finds disk drives and determines the names of the disks in each.

•*Rename a Volume*. Press the R key to display a menu for changing the name of a volume.

• Detect Bad Blocks. Press the D key to test the integrity of a disk. ProDOS will analyze each block on the disk and tell you which, if any, are "bad" (contain defects). If the disk is "good," the computer will display the message "O BAD BLOCKS."

• Block Allocation. Press the B key to find the remaining capacity of a disk in any slot or drive. ProDOS will examine the directories on the disk you select to find the number of free (unused) and used blocks. As we will see in Part 4 of this series, the CAT and CATALOG commands also yield this information.

• Compare Volumes. Press the K key to make ProDOS compare two disks of your choice. ProDOS reads each block on each disk and compares them byteby-byte to make doubly sure you have copied a disk correctly. If the two disks are identical, the computer will display the message "Compare Complete."

Additional Version 1.0.2 volume options are accessed by selecting num-



Figure 5. User's Disk "Copy Volume" menu.

ber 8 from the main menu. The options are similar to those described for Version 1.0.1.

File Maintenance

When you format and copy an entire disk or use any of the utilities just listed, you work from a volume menu. Below the volume level lie subdirectories and files. ProDOS also allows you to manipulate these levels.

Version 1.0.1 File Commands

Go to the "Filer" menu again. Type F to select the "File Commands." The computer will display the menu shown in **Figure 7**. You may select one of the following options:

•List ProDOS Directory. Type L to list the files in a directory. The computer will ask for the pathname. If the User's Disk is still in drive 1, type /USERS.DISK and press return. The computer will list the User's Disk files on the video screen:

PRODOS BASIC.SYSTEM FILER CONVERT STARTUP MOIRE HYPNOSIS ANIMALS

It will also list information about the files, but we will defer our discussion of this feature until Part 4.

•*Copy Files.* Type C to copy a file from one volume to another or from one directory to another. You must type the complete pathname of the source and destination files (and don't forget the leading slash!).

• Delete Files. Type D to delete a file from a directory. Once again, you will have to type the complete pathname of the file you want to delete. As with DOS 3.3, you cannot delete locked files (see "Alter Write Protection" below).

• Compare Files. Type K to compare




Figure 6. System Utilities "Duplication" menu.

two files byte-by-byte to make sure they match exactly. As with the "Compare" option in the "Volume Command" menu, you can use this utility to make sure you copied a file correctly.

• Alter Write Protection. Type A to lock unlocked files and vice versa.

• Rename Files. Type R to change the name of a file. The computer will ask you for the pathname under which the file now resides and the pathname under which you want it to reside. One caution here: You cannot rename a file from one directory or volume to another (you must use the "Copy File" option for that), so the volume name and subdirectory names must be the same in both pathnames.

•*Make Directory.* Type M to create a new subdirectory. The computer will ask you to type the pathname. Unless you type the full pathname, the computer will assume you want to create a new directory on the startup disk (in this case, the ProDOS User's Disk). For example, to create a new subdirectory named TEST on the User's Disk, you may merely type TEST and press return. The computer will assume you want the directory on the User's Disk. You could also type /USERS.DISK/ TEST and press return.

• Set Prefix. Type P to set a prefix. The prefix "teaches" the computer part of a pathname for it to automatically use until you change the prefix.

Version 1.0.2 File Commands

//c owners can also copy, delete, rename, lock and unlock, and list files from the main menu. The "Set Prefix" and "Create a Subdirectory" options are accessed from the "Advanced Operations" item of the main menu.

Let's work through a sample exercise that uses some ProDOS file utili-

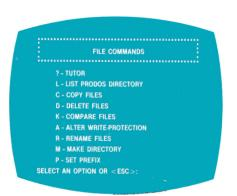


Figure 7. User's Disk "File" menu.

ties from the menus, first using Version 1.0.1 and then Version 1.0.2.

The ProDOS User's Disk contains three Applesoft BASIC programs: MOIRE, HYPNOSIS, and ANIMALS. We'll create a subdirectory and move those programs into it.

Here's how with Version 1.0.1:

1) Boot your User's Disk (follow step 1 of the "Copying Your Master Disk" instructions.)

2) From the main menu, type F to select the "Filer" utilities. The computer will display the "Filer" menu (Figure 3).
3) From the "Filer" menu, type F again to select the "File" utilities. The computer will display the "File Commands" menu (Figure 7).

4) From the "File Commands" menu type M to select the "Make Directory" option. The computer will ask you for the pathname.

5) The menu header displays the current prefix, "/USERS.DISK/." Because we want to make a subdirectory in the same volume, we don't need to specify the prefix in the pathname. Type the subdirectory name EXAMPLES (without the leading slash, because that is part of the prefix already) and press return. The disk drive will turn on and off, then the computer will display the message "MAKE DIRECTORY COM-PLETE," indicating the computer has added the new subdirectory /USERS .DISK/EXAMPLES on the volume USERS.DISK.

6) Press the escape key to return to the "File Commands" menu.

7) From the "File Commands" menu, type C to select the "Copy Files" option. The computer will display the "Copy Files" menu.

8) You must enter two pathnames: the pathname of the file you want to copy and the pathname of the file after you copy it. Note in the menu header that 54 inCider April 1985




Figure 8. System Utilities "Advanced Operations" menu.

the prefix is still "/USERS.DISK/." For the first pathname, type MOIRE—the first file you will copy—and press return.

9) The computer will ask you to type the second pathname. Type EXAMPLES/ MOIRE and press return twice. Drive 1 will come on, make some swooshing sounds, then go off. The computer will display the message "COPY COM-PLETE." You have copied the file MOIRE from the volume /USERS .DISK/ to the subdirectory /USERS .DISK/EXAMPLES.

10) Repeat steps 8 and 9, first using HYPNOSIS and EXAMPLES/HYPNO-SIS as the two pathnames, then ANI-MALS and EXAMPLES/ANIMALS. You have copied all three files to the subdirectory EXAMPLES.

11) Press the escape key to return to the "File Commands" menu.

12) From the "File Commands" menu, type L to select the "List ProDOS Directory" option.

13) Type the pathname EXAMPLES (the prefix is still /USERS.DISK/). The computer will list the files in the subdirectory EXAMPLES: "MOIRE," "HYPNOSIS," and "ANIMALS."

14) Press the escape key to return to the "File Commands" menu.

15) Press escape again to return to the "Filer" menu.

16) Type Q to quit the "Filer" menu. 17) Press return to accept the computer's suggestion that you quit to "BASIC.SYSTEM." The computer will display the ProDOS User's Disk main menu.

See how simple ProDOS is to use from the built-in menus? You now have two copies of each of the three programs, one in the /USERS.DISK volume directory and one in the /USERS.DISK/EXAMPLES subdirectory. Try using the "Delete Files" option to delete the three files in the /USERS.DISK directory.



Figure 9. System Utilities "File Copy" menu.

Creating a Subdirectory with Version 1.0.2

Creating a subdirectory with Pro-DOS 1.0.2 differs from the procedure described above. Follow these steps:

1) Select "Advanced Operations" from the main menu.

2) From the next menu, shown in Figure 8, select "Create a Subdirectory."3) From the menu after that, hit return to select the built-in drive.

4) You now have to supply a name for your new subdirectory. Type in EX-AMPLES and hit return.

5) When the subdirectory has been created, hit the escape key twice to get back to the main menu.

6) Copying files into a subdirectory is a bit tricky in Version 1.0.2. From the main menu, select the "Copy Files" option.

7) From the next menu, type in 3 and hit the return key.

8) Hit return again to indicate that "/UTILITIES" will be the source of the files to be copied.

9) From the next menu, hit 3 and the return key.

10) You now have to enter the pathname of the subdirectory you will be copying to. Since the subdirectory is on the /UTILITIES volume, type in EXAMPLES and hit return.

11) Your screen should look like **Figure 9**. Hit return to get a list of the files on /UTILITIES. Note that your new subdirectory is on the list.

12) Mark ProDOS as the file to be copied by following the instructions at the bottom of the screen, then hit return.

13) When the computer prompts you to insert the destination disk, simply hit the return key. You are not copying ProDOS onto a new disk, but rather into a subdirectory on the same disk.

14) When you get the "Copying Pro-DOS. . .Done!" message, hit the escape key to return to the main menu.



Figure 10. System Utilities "Identify and Catalog'' display.

15) To verify that ProDOS has indeed been copied into the EXAMPLES subdirectory, hit 7 and the return key.

16) From the next menu, hit 3 and return.

17) Next, type in EXAMPLES and hit return.

18) Select the "Display" option by hitting return. You will see the screen shown in Figure 10, indicating that ProDOS has been copied into the EX-AMPLES subdirectory. Hit the escape key to return to the main menu.

Converting DOS 3.3 Files

ProDOS and DOS 3.3 are incompatible. ProDOS includes a utility, however, that converts DOS 3.3 files to ProDOS disk format. The following instructions lead you step-by-step through the conversion. First, Version 1.0.1:

1) Go to the User's Disk main menu.

2) Type C to select the "DOS 3.3-Pro-DOS Conversion" utility. The computer will display the menu shown in Figure 11. The top line of the menu indicates the direction of the transfer. The default assumes a transfer from DOS 3.3 to ProDOS. The menu options allow you to:

• Change the direction of transfer (from ProDOS to DOS 3.3).

• Change the drive in which the DOS 3.3 disk is located.

• Reset the date.

• Set a ProDOS prefix.

• Start transferring files (assuming the above parameters are correct).

3) Type T to select the option to transfer files. The computer will ask you to type the name of the DOS 3.3 file you want to transfer.

4) Place the DOS 3.3 disk in drive 2 (if you have only one drive, wait for the computer to tell you when to switch disks), type the name of the file you want to transfer to ProDOS, and press return. If you want to transfer all the



Figure 11. User's Disk "Conversion" тепи.

files on a DOS 3.3 disk to ProDOS, type an equals sign (=) and press return. ProDOS will tell you it is reading the file. After some disk-drive clunking, the computer will announce that it is done. 5) Press the escape key to return to the "Convert" menu.

6) Type Q to exit the "Convert" menu. 7) Press return to accept the computer's suggestion that you quit to "BA-SIC.SYSTEM." This completes the DOS 3.3-ProDOS file transfer.

You must exercise some caution using the DOS 3.3-ProDOS file transfer utility. First, the utility will not allow you to list the files on the DOS 3.3 disk. You must either remember the *exact* names of the DOS 3.3 files you want to transfer or use the equals sign to convert all DOS 3.3 files on the disk. If the DOS 3.3 disk is copy-protected, as many commercial disks are, you will not be able to convert the files.

In addition, the utility will not work equally well on all types of files. It must load the file to be transferred into the computer's memory before it can proceed. Applesoft programs and sequential text files transfer well. However, I have run into problems trying to transfer machine-language programs that occupy the same memory addresses as the Convert utility, because the utility protects itself from being destroyed. If you try such an "illegal" transfer, the computer will beep and stop the procedure. You cannot transfer random access text files.

Here is a summary of files you can and can't transfer:

Applesoft-yes Sequential text-yes Random access text-no Binary-maybe




Figure 12. System Utilities "Conversion" menu.

Integer-yes, but will not execute in ProDOS

Version 1.0.2 **DOS-ProDOS** Conversion

Follow these steps:

1) You access the conversion utility from "Advanced Operations," so type an 8 from the main menu and hit the return key.

2) From the next menu, type 3 and hit return.

3) From the menu after that, shown in Figure 12, select the type of conversion you want to make. To be consistent with the Version 1.0.1 example, type in 2 and hit return. If you don't have any DOS 3.3 files, you can abandon this exercise by hitting the escape key twice. You can't convert files you don't have!

4) If you're still with me, hit the return key again to select the internal drive. 5) Hit return once more.

6) You will now be prompted to insert the source disk into the drive. Make sure that it is a DOS 3.3 disk. Hit return.

7) When prompted, insert a blank disk into the drive and accept the default volume name by hitting return. Pro-DOS will format this disk as part of the conversion process.

8) Follow the prompts and swap disks as indicated by the computer. When you see the "Update Complete" message at the bottom of the screen, hit the escape key twice to return to the main menu. If you have a second drive, you will, of course, be spared the agony of disk swapping.

The caveats concerning conversions under Version 1.0.1 apply to Version 1.0.2, with one exception. Since the 1.0.2 conversion utility is located on the auxiliary bank of RAM, most of



	DIS	SPLAY SLOT ASSIGN	MENTS
START	UP DISK:	/USERS.DISK/	
YOUR	Apple //e	HAS:	
	64K OF	RANDOM ACCESS MI	MORY
	APPLESC	FT IN ROM	
	SLOT 1: SLOT 2:	PARALLEL CARD	
	SLOT 3:	80-COLUMN CARD THUNDERCLOCK	
	SLOT 4:		
	SLOT 6: SLOT 7:	DISK DRIVE	
	SLOT 7:	EMPTY	

Figure 13. User's Disk 'Slot Assignments' display.

your DOS 3.3 Binary files should convert to ProDOS without any trouble. Also, Version 1.0.2 converts a disk at a time, not a file at a time.

Other ProDOS Functions

The User's Disk (Version 1.0.1) main menu includes three other functions. They include:

• Display Slot Assignments. Type S to tell ProDOS to look at each slot in your Apple and display the kind of card it contains in the format of Fig**ure 13**. This function is a bonus from ProDOS' need to find that information for its own use. ProDOS dates files whenever they are created or modified. When you tell ProDOS to look for a pathname, it must know where to find disk drives. So Apple built programs into ProDOS that test your computer to discover what kind it is, how much memory it has, and where the clock card (if you have one) and disk drives are. This utility merely displays this information to you.

• Display/Set Time. Type T to display or set the system time. This is the information ProDOS uses to date files (more on file dating in Part 4). If you have a clock card that uses the Mountain Computer/Thunderclock format, ProDOS will poll the clock to find out the time. When you change the Pro-DOS time, you do not change the clock time. If you don't have a clock card, you can set the time and date manually using this option. If you don't set a time and date, the computer will default to the value "NO DATE."

• Applesoft BASIC. Type B to transfer control of the system from the Pro-DOS User's Disk to ProDOS BASIC, a slightly enhanced version of Applesoft BASIC. The ProDOS-Applesoft link will be the primary subject of Part 3 of this series.

The System Utilities disk (Version 1.0.2) has some special features of its



Figure 14. System Utilities "Serial Port Configuration" menu.

own. The most important of these is accessed via the "Advanced Operations" option of the main menu. Version 1.0.2 lets you configure the serial ports (**Figure 14**) of the //c so you can hook up just about any standard serial device to your computer (given the proper cabling). See chapter 4 of the System Utilities manual for a detailed explanation of this option.

In Part 2, we have examined the use of ProDOS from the built-in utility menus. For the casual user, these menus will probably provide all the capability needed. But you can also use ProDOS without the menus. The commands aren't that complicated once you understand the concepts of ProDOS we have just discussed. In upcoming months, we'll study how ProDOS and Applesoft BASIC fit together, some improvements Apple has made to BASIC, and how to use ProDOS from BASIC. I hope you will return next time to learn more about the power of ProDOS.

Lee Swoboda can't answer all questions individually, but if the answer is not lengthy and you include a stamped, selfaddressed envelope, he will do his best to respond. Answers to other questions will appear in future articles or in the Letters column of inCider. You can write to Lee Swoboda c/o Padapple Computer Consulting, 1451 NE Paulson Road, Poulsbo, WA 98370.



This product is especially useful where the software requires the printer to be in a particular slot, and the user wishes to choose between two or more printers

- Allows up to four peripheral cards to be plugged into one peripheral slot.
- User selects desired card by front panel rotary switch. · Only selected card draws power
- Plugs into any peripheral slot.
- · Saves wear and tear on delicate connectors.
- 18" cable connects Switch-a-slot to computer
- New-resistive terminations for better response Ces

SWITCH-A-SLOT and EXTEND-A-SLOT work well with all slow to medium speed cards, such as Modems, Printers, Clock, 80 Column, Music, etc. They are not recommended for high speed data transfer devices such as disk drive controllers, alternate processor, and memory cards. These products may be incompatible with some alternate processor cards.



The EXTEND-A-SLOT brings a slot outside your , allowing an easy change of cards. The 18" flex APPLE' cable is long enough to allow placement of the card in a convenient location. The high quality connectors are gold plated for reliability

The perfect accessory for

- Owners of large numbers of I/O expansion cardskeep your frequently used cards installed. Use the EXTEND-A-SLOT for the others.
- Technicians-easy access to test points on accessory cards under actual operating conditions


Experimenters-make easy changes to cards while card is installed.

EASY TO USE-just plug it in as you would any expansion card, then plug your card in. When you want to change cards, do it easily outside the computer, without the wear and tear on the computer expansion slot.

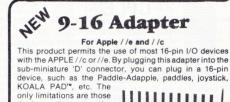
OTHER PRODUCTS

D Manual controller. Gives complete control over the \$C000 through \$C0FF range in hardware. Can be switched while program is running. \$89.50.____

MAGIC KEYBOARD (for][or][+ only). Re-encodes the keyboard to give alternate keyboards, such as DVORAK, ASK, 10-KEY, HEXIDECIMAL KEYPAD, etc. \$49.50.



- Select one of two devices or
- Use 4 paddles simultaneously.
- Unique "Jumpers" socket allows you to configure to meet your needs
- BPI™ users can have BPI™ device and paddles plugged in simultaneously. (Paddle-Adapple and Paddle-Adapple Combo only).
- Gives you four push-button inputs
- Supports shift key modification
- Exchange X & Y joystick axis.
- · Small and compact adheres to computer with supplied foam tape.
- All Strobes, annunciators and power available on all 16 pin connectors. \$29.95
- Supplied with 18" cable



The Paddle-Adapple Combo has one 16 pin socket and

devices that use the annunciators or the C040 strobe, such as the POWER PAD™. Please note that the //c does not support four joystick inputs \$14.95

one subminiature D connector



We start your library of programs with the most popular utilities on the card, FID and COPYA. Now, if you have to copy a disk, you don't have to search for the master disk. You can start copying

don't have to search for the master disk. You can start copying within 3 seconds after turning on the computer. We are currently licensed to sell several very popular programs on EPROM. **DOUBLE-TAKE** by BEAGLE BROS., and **COPY**][**PLUS** by CENTRAL POINT SOFTWARE. The introductory price for DOUBLE-TAKE is \$45.00. This includes the program exactly the same as you would buy it at your dealer for \$34.95 (including disk and documentation), and a programmed 27128 EPROM (worth about \$25.00). COPY][PLUS cost \$65.00. This includes the original program (worth \$39.95) and two programmed 27128's. Other programs available directly from us or the publishers are, **BAROVITCH** 1/0 TRACER AND SINGLE STEP TRACE, **BORNOVITCH** 1/0 TRACER AND SINGL

MICRO/TYPOGRAPHER from TIDBIT SOFTWARE, ECHO speech synthesizer software from STREET ELECTRONICS, and MERLIN assembler, from ROGER WAGNER PUBLISHING. More commercial programs are now in the works

MEMORY CAPACITY

The quikLoader has eight sockets for EPROMs. These sockets can accommodate standard EPROMs from 2716 to 27512. These types can be freely intermixed. The memory capacity of the quikLoader depends on the EPROMS used. For example, the 2716 can hold 2K of programs, and the 27512 can hold 64K. (Frankly, the current costs of the 27512 is prohibitive,but should come down drastically in the next year.) At this writing, the least cost-per-bit is provided by the 2764, which can hold an 8K program. Using these chips", the quikLoader becomes a 64K ROM. Using larger capacity EPROMs allows it to become a 128K, 256K, or even a 512K card. If EPROMs allows it to become a 128K, 256K, or even a 512K card. If more memory capacity is needed, the quikLoader operating system supports multiple guikLoaders

INCREASED DISK CAPACITY

Since DOS is loaded from the quikLoader every time the computer is turned on, it is not necessary to take up valuable disk space with DOS. This will give you more than 5% additional space for programs and data on your disks.

ABOUT THE DESIGNER

The quikLoader was designed by Jim Sather, author of UNDERSTANDING THE APPLE J[(forward by Steve Wozniak), published by QUALITY SOFTWARE (21601 Marilla Street, Chatsworth, CA 91311 (818) 709-1721).

SYSTEM REQUIREMENTS

The quikLoader plugs into any slot of the APPLE][+ or //e. If used in a][+, a slightly modified 16K memory card is required in slot O. A disk drive is required to save data.

DOS, INTEGER BASIC, FID, and COPYA are copyrighted programs of APPLE COMPUTER, INC. licensed to Southern California Research Group to distribute for use only in combination with quikLoader.

\$179.50


PROmGRAMER[™]

The **PROmGRAMER** will read or program any of the standard single-volt EPROMS from the 2708 to the 27512. Features include:

- · Slot independent operation for the APPLE // family of computers
- Zero insertion force sockets accepts 24 or 28 pin devices.
- Disk based software allows easy customization of software.
- Complete instructions for loading software into guikLoader

\$149.50

.



FAST AND CONVENIENT

FAST AND CONVENIENT The quikLoader is the fastest way to load programs. BAR NONEI Programs can be loaded in fractions of a second. More importantly, DOS is instantly loaded every time the computer is turned on. Integer is even loaded in the language card. This process takes less than a second, saving valuable time. Frequently used programs are which be instantly used programs are which be instantly used programs are vailable instantly when you need them, without having to look for the disk, or hoping that the lengthy disk loading procedure goes smoothly

To run a program from the quikLoader, bring up the quikLoade catalog (Q-reset), and the names of the programs will be displayed, along with an index letter. Pressing the index letter will instantly load and run the program

Up to 23 programs on the quikLoader can be displayed on the screen at one time. If you have more programs, you may scroll through the catalog in either direction. The quikLoader is **ideal** for applications requiring a dedicated

puter. Your program can be automatically loaded and run at power-up

PROGRAMMING EPROMS

Putting your own programs on the quikLoader is easily done, using a separate EPROM programmer such as the **PROMGRAMER**. For APPLESOFT, INTEGER, or single machine language files, no programming knowledge is necessary. You will need experience if you want to save copy-protected or complex programs. The amount of experience necessary depends on the complexity of the program. program.

COMMERCIAL PROGRAMS

If you have a program that is valuable, it will become more valuable when it is instantly available to you. We are actively seeking licenses from software publishers to allow their popular programs to be made available for the quikLoader. Independent authors are encouraged to write programs suitable for the quikLoader. If the author wishes, we will market the program (with appropiate royalties), or the author can take care of all marketing. In either case, we will make known to our customers the availability of these programs.

(800) 635-8310

all other states (Including AK, HI, VI & PR)

Information & technical questions: (805) 529-2082

SIX MONTH WARRANTY Available at your local dealer or direct from: TEN DAY RETURN PRIVILEGE So. Calif Research Group **TOLL-FREE ORDER LINES** P.O. Box 593-R Add \$2.50 for shipping. Outside U.S. and Canada, \$5.00, for surface, \$10.00 Air; except Switch-A-Slot, \$25.00 Air. in CA (800) 821-0774

Moorpark, CA 93021 (805) 529-2082 TELEX 658340 ATTN: SCRG

Answer Back INTERTEL SNC VISA, MASTERCARD accepted

quikLoader™

Beagle Bros Apple Software Report

Ad Number 201



II/DOS 3.3 and ProDOS" \$39.95 (Compatible with PROGRAM PACKER: D CODE squeezes every wasted and unused byte out of your programs to save valuable memory space and increase program speed and efficiency. Combine lines, shorten variables and/or remove REMarks. Also locate wasted code that can't possibly be executed.

PROGRAM PROOFREADER: Errors are caught as you type. Scan entire programs to uncover potential crashes.

SUPER TRACERS: When your program stops or crashes, solver an indexes when your program stops of crashes, ask to see the last 10 (or up to 10,000) statements that were executed, giving you an instant *history* of your program. "Live" tracing too, with each executing statement and current variable values printed in a sealed-off text window.

MORE: Set up de-bugging "breakpoints" so your program tops when you want. Search for strings and variables, fast Almost any program can be searched in about 2 seconds!

GPLE^{7,4} \$49.95 (Compatible with any version of Apple II/ DOS 3.3 and ProDOS^{**}) GPLE is Beagle Bros^{*} "GLOBAL PROGRAM LINE EDITOR". It works like a word processor for your Applesoft program lines:

INSERT AND DELETE characters and words in your programs. No more awkward "cursor-tracing" to make changes. SEARCH AND REPLACE: Find every occurrence of a string or

variable in your programs. Or *replace* any word with any other. For example, change all X's to ABC's, or all "Horses" to "Cows".

FUNCTION KEYS: Define your own Apple "function keys" ESC-1 can Catalog drive 1, ESC-N can type your name, etc.

DOUBLE-TAKE \$34.95 (Compatible on of Apple II/DOS 3.3 and ProDOS"

2-WAY SCROLLING: Listings and disk Catalogs scroll up and down, making file names and program lines easier and faster to find. Change scroll-direction with the Arrow keys. Machine language listings and Hex-Ascii dumps scroll two-ways too.

BETTER LIST FORMAT: Each Applesoft program statement lists on a new line for fast program tracing and de-bugging. A\$="ABC" ← VARIABLE-DISPLAY: Instantly prints all

- of your program's variables in the order used, with their current values X=3.14159 Y=255
- A\$: 5 10 150 -- CROSS-REFERENCE: Alphabetizes every X: 10 20 3000 variable your program uses, and displays

Y: 5 40 55 60 them with their line numbers Plus AUTO-LINE-NUMBER, new improved Re-Number, Hex-Dec Converter, Program Stats, eliminate or re-define the cursor...



10 TEXT: ? CHR\$(21): HOME: POKE 33,7: REM Replace the periods in line 20 with spaces. . . ASCII .. ANNIE" 30 C=C=0: N=N+1: POKE 1539, 173 +16*C: FOR X=1 TO 9: POKE 1542+X, N+X: S=PEEK (49193+X): NEXT 40 IF N-246 THEN 30 . ٠

10 TEXT: HOME: FOR P=0 TO 255: VTAB 1: NORMAL: PRINT "POKE 243.":P: POKE 243.P: LIST: NEXT: REM Try replacing the 243's with 50's

BEAGLE BASIC^{7,4} 95 (Compatible with Apple IIe or 64K II+/DOS \$34 95 +/DOS 3.3) BETTER APPLE BASIC: Put Applesoft in RAM so you can change it. Adds new commands like *Else, Swap, Tone...*

DOS BOSS apatible with any version of App of Apple II/DOS 3.3) \$24.00 (Compatil

CHANGE DOS: Change Catalog command to Cat, or "Syntax Error" to "Oops!", or anything you want. Protect your programs: An unauthorized Save-attempt can print "Not Copyable". List Prevention, other useful tips and fascinating experiments. DOS Boss will teach you a ton about Apple programming!

SILICON SALADTM \$24.95 (Compatible with any version of Apple II/DOS 3.3)

100+ PROGRAMS: Program Splitter makes room for hi-res in big programs, Disk Scanner finds bad sectors, DOS-Killer adds 2 disk tracks, 2-Track Cat doubles number of files, Text Imprinter converts text to hi-res ...

UTILITY CITYTM \$29.50 (Compatible with any version of Apple II/DOS 3.3)

21 UTILITIES: List-formatter puts each statement on a new line, create multi-column catalogs, invisible/trick file names, etc. For the Applesoft programmer; very educational.

"All the News That Fits"



\$39.50 (Co II/DOS 3.3) HI-RES DRAWING & TYPING (6 colors, 280x192 pixels) on both hi-res pages. Draw and manipulate all kinds of images and store on disk. Compress pix to 1/3 disk space.

APPLE MECHANIC^{7M} 9.50 (Compatible with any version of Apple II/DOS 3.3) \$29.50 (Co

SHAPE ANIMATION: Your drawings are converted into hi-res "shape tables" so your programs can perform animation with Apple's built-in DRAW & XDRAW commands. List and Learn disk demos teach you hi-res programming.

FANCY TYPE: Six proportionally-spaced large and small fonts are on the Apple Mechanic disk, with 26 more on our *Apple Mechanic Typefaces*[™] disk (sold separately: ^{\$20.00}).

BEAGLE GRAPHICS

\$59.95 DOUBLE HI-RES! 16 hi-res colors and 192 x 560 pixels

(double resolution) on your Apple IIc or 128K Apple IIe. AS AN ARTIST, you can draw, fill and label double hi-res pictures using just the keyboard, or your AppleMouse", joystick, Koala Pad" or Graphics Tablet. Easy-to-use icon-assisted cut & paste features make graphic manipulations easy. Any image section may be altered or re-located.

OR, AS A PROGRAMMER, you get 33 new commands for drawing, filling and manipulating double-res images. You can convert normal programs and pictures to double-res, save and load any image section, compress picture data to 1/3 disk space, produce double-res "slide shows" and more.



\$39.95 (Compatible version of Apple II/DOS 3.3 and ProDOS") PRINT ANY IMAGE on your dot matrix graphics-capable printer: (1) Hi-Res and Double Hi-Res graphics. (2) Lo-Res and Double Lo-Res graphics. (3) 40 and 80-Column text. All print routines can be used with absolutely no programming know ledge. Or use Triple-Dump's routines in your Applesoft programs

GIANT BANNERS TOO: Print big signs and messages (with 81/2" high letters) on any kind of printer.





Games I. O. SILVERTM \$29 95 (0

Spring 1985

I. O. SILVER is both a thinking person's strategy game and a fast-action arcade game. Your job is to create a hi-res Super Computer" while avoiding a pesty gang of computer bugs. Excellent high-speed animation and hi-res action.

SOURCE CODE: For interested programmers, we are offering fully-commented *I. O. Silver* Source Code on three 2-sided disks for \$30. Buy the game first; info is included.



12 GREAT GAMES voted by software buyers to Softalk's "Most Popular" list. The best Apple game bargain around.

POKE 50,229 10 PRINT PRINT 100 1000 NORMAL 10000 CALL 65338



\$34.95 (Compatible with) le II/DOS 3.3 and ProDOS" ORGANIZE YOUR DISK LIBRARY: Fatcat "reads" all of your DOS 3.3 and ProDOS disk catalogs into one or more "Master Catalog" for fast searching, sorting and printing. Update your library by simply reading new or altered disks. ALPHABETIZE FILE NAMES in catalogs—or re-arrange in any order. *Compare* files too, and find the differences.

DISKQUIK^{7M} \$29.50 (Compatible with Apple IIc or 128K Ile/DOS 3.3) AN EXTRA DRIVE: Make your IIc or 128K IIe think it has an extra drive connected to Slot 3. It's just like using a super-fast (hard-disk speed), silent drive. Catalog with a "CATALOG,S3" command. Save and load all kinds of files to and from RAM with normal commands (holds about half the data of a floppy).

MANY USES: For example, load often-used files into memory when you boot up, so they are available when you need them.

PRONTO-DOSTM with any version of Apple II/DOS 3.3) \$29.50 (Compatible

TRIPLE SPEED loading and saving (hi-res pictures load in under 3 seconds!). New *TYPE* command displays text file contents. Move DOS for an extra 10K of usable memory

	Visa/MasterCard or COD, order Toll Free ALL 50 STATES/24 HOURS (orders only) 1-800-227-3800 ext.1607
	BEAGLE SOFTWARE IS ON THE SHELVES AT YOUR LOCAL APPLE SOFTWARE STORE.
	We also ship FAST via First Class Mail: □ Alpha Plot \$39.50 □ Apple Mechanic. \$95.00 □ Apple Mechanic. \$95.00 □ Ameth.Typefaces. 29.50 □ Ameth.Typefaces. 20.00 □ Beagle Bag 29.50 □ Beagle Bag 29.50 □ Beagle Basic 34.95 □ Docde 39.95 □ DiskQuik 29.50 □ DoS Boss. 24.00 □ TipDisk #1 20.00
	Double-Take 34.95 Utility City 29.50 ADD \$1.50 FIRST CLASS SHIPPING (ANY SIZE ORDER). COD add \$3.00/California add 6%/Overseas add \$4.00
•	ADDRESS
	EXPIRATION DATE
	MAIL TO BEAGLE BROS. WE PROCESS ALL ORDERS IMMEDIATELY.

Circle 143 on Read	er Service Card.
ELEPHANT DISKS DISKS SSIDD 13.95 SSIDD 14.95 SSIDD 18.95 DSIDD 18.95 DSIDD 18.95 DSIDD 18.95 DSIDD 18.95 DSIDD 18.95	INSIDE OHIO 1-614-868-5007 OUTSIDE OHIO 1-804-868-5007 OUTSIDE OHIO 1-8
Bit Signer Bit Sig	Apple Cat II 223.95 Apple Cat II 24.95 Apple Cat III 24.95
Chivalry 34.95 GPLE 32.95 Pie Writer 98.95 Chop Lifter 24.95 Guadalcanal 41.95 Picture Builder 27.95 Completed Graphics 55.95 Hands on BASIC 53.95 Picture Writer 20.95 Comput-Math Arthm. 32.95 Hard Hat Mack 24.95 Picture Writer 20.95 Comput-Math Deemis. 32.95 Hey Diddle Diddle 18.95 Pirattial 23.95 Comput-Math Deemis. 32.95 Hitchhiker's Guide 26.95 Pianetfall 23.95 Comput-Read 19.95 Home Accountant 47.95 President Choice 27.95 Computer Ambush 41.95 Home Actaloger 34.95 PrintShop Drapher 34.95 Computer Ambush 41.95 Homeword 46.95 PrintShop Gr.#1 17.95 Computer Mitrok. 27.95 Indicat 27.95 Print Shop Gr.#1 17.95 Cosmic Bal. I or II 27.95 Infostar 27.95 Prion Conto Dos 18.95 Coveted Mitr	YOUR ORDER FORM SILICON EXPRESS 4555-11 Groves Road Columbus, Ohio 43232 NAME ADDRESS CITY STATE CITY STATE CHARGE CARD # DESCRIPTION PRICE QTY. DESCRIPTION
SILICON EXPRESS 4555-11 Groves Road Columbus, Ohio 43232 1-614-868-5007	Computer Type SHIPPING Phone No TOTAL Prices subject to change without notice. We accept MasterCard & Visa. Please add 3% for handling. Personal checks allow 3 weeks. Shipping charges are \$3.00 for software & \$10.00 for printers & monitors. Outside U.S. write. Ohio residents add 5½% state sales tax.

.

NORTHEASTERN SOFTWARE

88 Ryders Lane, Stratford, Connecticut 06497

Up to 50% off/software purchases over \$300 an additional 2% off

- New larger facilities to serve you better
- . School & corporate purchase orders accepted

Educational

No additional charges for credit c

29.90 APPLE Logo II 29.90 BARRONS Computer SAT

Entertainment Sega Spy Hunter Sega Tapper Sega Congo Bongo Sorcerer Cutthroats Zork I, II, III Suspect Deadline Planettall Enchanter Infidel Hitchhiker's Guide Ultima III Lode Runner Choplitter Spare Change So Mission Crush Objective Kursk President Elect Questron Rails West Battle for Normandy Fortress Cosmic Balance II Computer Baseball Sorth Atlantic B6

Sega Congo Bongo	29.90	CBS	00.0
Sorcerer	29.90 29.90 27.90	Mastering the SAT Murder by the Dozen DAVIDSON AND ASSOCIATES Speed Reader II Word Attack	94 0
Cutthroats		Murder by the Dozen	94.0 21.9
Zork I, II, III	23.90 27.00 29.90	DAVIDSON AND ASSOCIATES	
Suspect Deadline	27.00	Speed Reader II	43.0
Deadline	29.90	Word Attack Math Blaster	30.0 30.0
Planetfall	24.90 24.90 27.90	Math Blaster	30.0
Enchanter	24.90	DESIGNWARE	24 5
Infidel	27.90	Spellicopter Crypto Cube Creature Creator	24.5 24.5 24.5
Hitchhiker's Guide Ultima III	23.90	Creature Creator	24.0
Lode Buoper	23.90 35.90 23.90		24.0
Utima III Lode Runner Choplifter Spare Change 50 Mission Crush Objective Kursk President Elect	22.90	Alien Addition Medior Multiplication Demolition Division Alligator Mix EDUWARE (PEACHTREE)	21.7
Spare Change	23.90	Medior Multiplication	21.7 21.7 21.7 21.7 21.7 21.7
50 Mission Crush	25.90	Demolition Division	21.7
Objective Kursk	25.90	Alligator Mix	21.7
President Elect	25.90	Dragon Mix	21.7
Questron Rails West Battle for Normandy	34.90	EDU-WARE (PEACHTREE)	
Rails West	25.90	Compu-Head	1/.5
Battle for Normandy	25.90	Compu-Math	31.5
Fortress Pro Tour Golf Ring Side Seat	25.90 25.90 25.90 25.90 25.90 25.90 22.90 25.90 25.90 25.90	EUU-WARE (PEACH INEE) Compu-Read Compu-Math SAT Word Attack Skills PSAT Word Attack Skills Spelling B w/Reading Primer. Algebra 1 2 3 or 4 Algebra 5 & 6 Hands on Basic Fractions	17.9 31.9 31.9 31.9 24.9 24.9 24.5 31.9 24.9 24.9 24.9 24.9
Pipe Side Seat	25.90	Spelling B w/Reading Primer	24 0
Cosmic Balance II		Algebra 1 2 3 or 4	24.5
Cosmic Balance II Computer Baseball	25.90	Algebra 5 & 6	31.9
Geopolitique 1990 Epidemic North Atlantic 86	25.90 25.90 22.90	Hands on Basic	49.9
Epidemic	22.90		31.9
North Atlantic 86	38.90 38.90	Decimals HARCOURT BRACE JOVANOVICH	31.9
Germany 1985 - War in Russia Flight Simulator II Night Mission Pinball	38.90	HARCOURT BRACE JOVANOVICH	
Germany 1965 - War in Russia Flight Simulator II Night Mission Pinball Wizardry I Wizardry II (Legacy of Llylgamyn)	51.90	SAI CDE Test	49.0 59.9
Flight Simulator II	34.00	GRE Test HAYDEN SOFTWARE	39.8
Wizardry L	31 00	Micro Math (Add-Sub)	20.0
Wizardry II (Night of Diamonds)	21.90	Micro Math (Add-Sub) Micro Math (Multi-Div)	20.9 20.9
Wizardry III	21.00	LEARNING COMPANY Rocky's Boots Number Stumper	
(Legacy of Llylgamyn)	25.90	Rocky's Boots	30.7 25.9 30.7
Wizprint	17.00	Number Stumper	25.9
Rendezvous with Rama Shadow Keep	27.50	Robot Udvssev	30.7
Shadow Keep	27.50	Reader Rabbit	24.5
Amazon	21.50	Magic Spell	100
Zaxxon	24.90	Bumble Cames	24 0
Zaxxon Pooyan Expedition Amazon	22 00	Bumble Plot	24 0
The Quest	22.00	Gertrude's Puzzles	27.9
The Quest Coveted Mirror	21.90	Header Habbit Magic Spell Juggle's Rainbow Bumble Games Bumble Plot Gertrude's Puzzles Gertrude's Secrets	24.9 22.9 18.9 24.9 24.9 24.9 27.9 27.9
Xyphus	22.00		
Xyphus Transylvania	25.90 17.00 27.50 27.50 24.90 20.90 22.00 22.00 22.00 21.90 22.00 22.00 22.00 22.90	Basic Building Blocks The Running Program	49.9
	22.90	The Running Program	49.9
Championship Boxing	19.90	MICROLAB English SAT	20.9
Championship Boxing BCs Quest for Tires The Dark Crystal Wizard of Id Touch Type	21.90	Math SAT PROGRAM DESIGN	
Wizard of Id Touch Tupo	10.00	The New Step by Step	730
Fax	21.90 25.90 19.90 19.90 27.90 23.90	PROGRAM DESIGN The New Step by Step Step By Step II SCARBOROUGH SYSTEMS Songwriter & Protecturewriter Phil Beta Philer Master Type SCHOLASTIC WIZWARE Fact & Fiction Tool Kit IIc Microzine (1-6) 88.	73.9 73.9 73.9
Summer Games	27.90	Step By Step III	73.9
Stellar 7	23.90	SCARBOROUGH SYSTEMS	
	45.90 19.90 19.90	Songwriter & Picturewriter	25.0 24.9 24.9
Caverns of Frietag Castle Wolfenstein Beyoud Castle Wolfenstein Millionaire	19.90	Phi Beta Philer	24.9
Castle Wolfenstein	19.90	Master Type	24.9
Beyond Castle Wolfenstein	19.00	SCHOLASTIC WIZWARE	
Baron	33.00	Fact & Fiction Tool Kit lic Microzine (1–6) ea.	24.9 24.9 24.9 24.9
	37.00	Story Tree	24.5
Spitfire Simulator	25.90	Turtle Tracks	24 0
Tycoon Spitfire Simulator Air Sim III	33.00 33.00 37.00 25.90 26.90	Story Tree Turtle Tracks SPINNAKER SOFTWARE	
Bruce Lee		Fraction Fever	19.0
Sargon III	31.90 24.40	Trains	21.9
Bruce Lee Sargon III Miner 2049er	24.40	Facemaker Snooper Troops 1 & 2 Story Machine Kindercomp Delta Drawing	19.0 21.9 19.0 27.9 21.9 19.0
Death in the Caribbean	21.90 24.40	Snooper Troops 1 & 2	27.9
The Heist Critical Mass How about a nice game of Chess Mask of the Sun Hard Hat Mack The Last Gladiator Pinball Const. Set Music Const. Set The Standing Stone	24.40	Story Machine	21.
How about a nice name of Chock	21.90	Delta Drawing	31 0
Mask of the Sup	27.50	Kids on Keys	31.0
Hard Hat Mack	24 90	Kids on Keys Alphabet Zoo	19.0
The Last Gladiator	14.90	Hey Diddle Diddle	17.9
Pinball Const. Set	28.90	Hey Diddle Diddle In Search of	19.0 17.9 25.0 27.9 19.0
Music Const. Set	28.90 28.90	Aerobics	27.9
The Standing Stone	28.90	Grandma's House	19.0
One-on-One	28.90	Kidwriter	19.0
Archon	28.90	SPRINGBOARD	10.0
Skyfox Seven Cities of Gold	28.90 28.90	Early Games For Young Children	19.5
Murder on the Zinderneuf	28.90	Piece of Cake	100
Sundog	31.90	Fraction Factory	190
		SPRINGBUAND Early Games For Young Children Matchmaker Piece of Cake Fraction Factory SUMBURST The Factory	
Blank Media		The Factory	30.0
Elephant SS/DD	15.00	The Factory Teasers by Tobbs TERRAPIN Logo XEROX	30.0
Elephant DS/DD	21.00 19.00 26.00	TERRAPIN Logo	61.9
Verbatim SS/DD	19.00	XERUX	240
verbatim DS/DD	20.00	Sticky Bear ABC	24.9
Memorex (Mac 31/")	18.00 36.00	Sticky Bear Bon	24.9
BASE SS/DD	17.00	Sticky Bear Opposites	24.9
Elephant SS/DD Elephant DS/DD Verbatin SS/DD Verbatin SS/DD Memorex SS/DD Memorex (Mac 3½") BASF SS/DD Maxell SS/DD	19.00	Sticky Bear ABC Sticky Bear Numbers Sticky Bear Bop Sticky Bear Opposites Sticky Bear Shapes	24.9
		,,	

l cai	d orders	
l cai		
84.90	Business	
55.00	Appleworks Apple Writer Ile ARTSCI	Call 124.90
94.00 21.90	ARTSCI Magic Office Systems	187.90
43.00	Magic Office Systems Magic Calc Magic Window II	94.00 94.00
30.00 30.00	ASHIUN-TATE DB II BPI	285.00
24.50 24.50 24.50	General Accounting GL, AR, AP, PR or INV	245.00 245.00
	CONTINENTAL	44.00
21.75 21.75 21.75 21.75 21.75	Tax Advantage FCM/FL G/L, A/R, A/P DOW JONES SOFTWARE The Market Analyzer	42.90 61.90
21.75	DOW JONES SOFTWARE	144.00 215.00
21.75		185.00
17.90 31.90	Market Manager HARPER AND ROW The Write Stuff HOWARD SOFTWARE SERVICES	41.00
31.90 31.90 24.90		145.00
24.50	KENSINGTON Format II Enhanced LIVING VIDEO Think Tank II/IIe	92.00 89.00
31.90 49.90 31.90	MEGAHAUS	104.90
31.90 31.90	MegaFinder MegaSpell MegaWorks	44.90 Call
49.00 59.90	MegaWriter MICROPRO	66.90
20.90 20.90	Wordstar	217.00 110.00 255.00
	Calcstar Wordstar W/Z Card MICROSOFT Multiplan	255.00 75.00
30.75 25.90	PEACHTREE Peach Calc QUARK	91.90
30.75 24.90 22.90	Lexicheck/Word Juggler Ile	120.00
18.90	SENSIBLE SOFTWARE Sensible Speller Bookends	74.00 74.00
24.90 24.90 27.90 27.90	Bookends Report Card SIERRA ON-LINE	37.00
	The General Manager II Homeword	133.00 43.00 78.00
49.90 49.90	ScreenWriter Ile SILICON VALLEY	78.00
20.90 20.90	The Handlers Package List Handler The Word Handler II	104.90 46.90
73.90 73.90 73.90	SOFTWARE ARTS	46.90
73.90	Visicalc Package SOFTWARE PUBLISHING	120.00
25.00 24.90	Visicaic Package Software Publishing PFS: Access PFS: Write PFS: File PFS: Graph DEG: Boost	Call 74.00
24.90	PFS: File PFS: Graph	74.00
24.90 24.90 24.90	STONEWARE	74.00
24.90 24.90	DB Master 4 Plus VISICORP	215.00
19.00 21.90	Visitrend/Visiplot MacIntosh	62.00
19.00	PFS: File PFS: Report PFS: File/Report	74.00
27.90 21.90 19.00	PFS: File/Report	74.00 74.00 120.00 31.00 36.00 20.00
31.00 19.00 19.00	Typing Tutor III Millionaire Transvlvanja	36.00
17 40	Transylvania Coveted Mirror The Quest	20.00 20.00
25.00 27.90 19.00	Main Street Filer Helix	20.00 20.00 118.75 236.00 30.00 30.00 29.00
19.00 19.00	Helix Sargon III McPic!	30.00 30.00
19.90	Click Art Home Accountant Microsoft Multiplan	60.00 120.00
19.00 19.90 19.00	Microsoft Worthpath Microsoft Basic Microsoft Chart Microsoft Word	90.00 75.00
		120.00
30.00 30.00 61.90	Zork I Zork II & III Master Type	27.50 24.00 30.00
24.90 24.90	Master Type 1st Base DB Master (Mac)	30.00 30.00 116.00 117.00
24.90	Davinci (series)	117.00 ea. 30.00 72.00
24.90 24.90	Habadex TK Solver	175.00

We fully support the MacIntosh — call toll free Apple Computers — call toll free

Deleters	- can		
Printers APPLE		Specials	48.00
Imagewriter (10 & 15")	Call	Locksmith 5.0	68.00
BROTHER HR-25 HR-35	655.00	CIA Files Back It Up III	68.00 48.00 52.00
HR-35 Daisy writer 2000	830.00 Call	Copy II+ Wildcard II Dollars & Sense/Mac Copy Master II Copy Mac	52.00 21.90 99.00 87.90
DIARIO	1.1	Dollars & Sense/Mac	Call
620 (RS-232C) 630 (PC) Ink Jet Printer	850.00 1,785.00 1,150.00	Copy Mac Megaworks	24.00 Call
DYNAX DX-15	375.00		
FPSON	376.00	Home/Accessori	31.90
FX-80 FX-100 RX-80F/T	570.00	Take One	38.90
RX-80F71 RX-100 LQ-1500	285.00 385.00	Apple Mechanic Beagle Basic	18.50 21.90 35.50
	990.00	Beagle Basic Beagle Graphics Disk Quick	18.50
N2030	680.00 1.255.00 665.00	Doss Boss Double Take	14.90 21.50
N2030 N3530 P2T	665.00	Fat Cat	21.90
JUKI 6100 MANNENSMANN TALLY	410.00	Fat Cat Flex Type Frame Up	18.90 18.90 30.00
MT-160L MT-180	605.00 795.00	GPLE Pronto Doss	18.50
MT-180L MT-Spirit	795.00 295.00	Silicon Salad Triple Dump Type Faces Utility City Zoom Graphics Visible 6502 Crossword Manic	15.90
OKIDATA Microline 82A	309.00	Type Faces	24.90
Microline 82A Microline 83A Microline 92P Microline 93P	CALL 385.00	Zoom Graphics	32.00
Microline 93P	605.00	Visible 6502 Crossword Magic	18.90 32.00 31.00 88.00 55.00 35.00 49.00 43.00 43.00
PANASONIC KXP 1090	235.00 295.00	Crossword Magic Einstein Compiler Einstein Memory Trainer	88.00
KXP 1090 KXP 1091 KXP 1092	295.00 435.00	Turbo Pascal Net Worth	35.00
KXP 1093 PROWRITER	635.00	Bank Street Writer	49.00
8510AP 1550AP	CALL	Bank Street Speller Bank Street Filer	
8510SP	525.00 445.00 490.00	Print Shop Graphics Library	30.00 17.50
Starwriter A10-20P	490.00 505.00	Digital Paint Brush	
Daisywheel A10-20S QUME Printers	Call	Time Trax	55.00 68.00 44.90
SILVER REED EXP400P	265.00	Net Worth Bank Street Writer Bank Street Speller Bank Street Filer Print Shop Graphics Library Digital Paint Brush Flying Colors w/Printout Time Trax DATA TRANSFORMS Fontrix Font Paks 1-9 The Accountant	a. 14.00
EXP400P EXP500P EXP550P EXP770P	325.00 425.00	The Accountant Cut & Paste	
EXP770P	745.00	Financial Cookbook	35.90
STAR MICRONICS Gemini 10X Gemini 15X	258.00	Orca/M	63.00
Gemini 15X Radix 10 (200 CPS)	365.00 495.00	Compiler Plus (Hayden) LAZERWARE Lisa V 2.6	38.00 56.00
Radix 10 (200 CPS) Radix 15 (200 CPS) Delta 10 Delta 15	595.00	MECA Managing Your Money	129.90
Delta 15	345.00 475.00	Typing Tutor II	15.90
TOSHIBA Printers TRANSTAR	Call	The Accountant Cut & Paste Financial Cookbook FUNK Sideways Orca/M Compiler Plus (Hayden) LAZERWARE Lisa V 2.6 MECA Managing Your Money Applesoft Compiler Typing Tutor III Typing Tutor III Dollars & Sense IIC Dollars & Sense IIC Dollars & Sense IIC The Graphics Magician New Complete Graphics System Paper Graphics	61.00
120P 130P	425.00 550.00	Dollars & Sense IIc The Graphics Magician	72.00 37.00
315 Pics Card	455.00 95.00	New Complète Graphics System	1 49.00
Disk Drives	30.00	Jyping Lutor III Dollars & Sense Dollars & Sense IIc The Graphics Magician New Complete Graphics System Paper Graphics Cat Graphics OUALITY Bag of Tricks Martin	22.00
APPLE		Merlin	41.00
Disk II Drive Duo Disk w/acc. kit	299.00 Call	Merlin Merlin Pro Merlin Combo SOFTRONICS Softerm II TURNING POINT Time is Money ASCII Pro Micro Cookbook II/Ile CPM Gold Card (Diota)	45.90 69.00
Pro File Disk Drive	Call	SOFTRONICS Softerm II TURNING POINT Time is Money	128.00 63.00
Mac Add-On INFAX	Call Call	ASCII Pro Micro Cookbook II/IIe	81.00
INFAX 101 10 Meg	2,145.00 3,350.00		248.00
101 10 Meg 102 20 Meg INDUS GT Slimline	3.350.00 250.00	Hayes Mach II Hayes Mach III	35.00
MICRO SCI		Kraft Joystick TG Joystick TG Select-A-Port	34.00
A2 143K Slimline lle	195.00 210.00	TG Select-A-Port Micromodem IIe/w SC I	Call 28.00
Slimline lle Slimline llc Micro SCI Controller	220.00 64.00	Micromodem IIe/w SC I 1200 Baud Modem KENSINGTON System Saver KEYTRONICS Keyboards	222.00
AP 100A Full Height AP 105 Slimline AP 110A Twin Pack	198.00	KEYTRONICS Keyboards	64.00 245.00 75.00
AP 105 Slimline	210.00	Koala Pad Muppet Learning Keys	48.00
RANA	415.00	The Gibson Light Pen	158.00 225.00
Elite I	229.00 259.00	MCT Speed Demon Ram Card Soft Card	68.J0 23 J.00
Elite III	429.00	Premium Softcard Ile	294.00
Monitors		Apple Cat II 212 Apple Cat II	198.00
AMDEK Color 300	245.00	ORANGE MICRO Grappler plus	99.00
Color 300 Color 500 Color 600	395.00 425.00	Buffered Grappier PICASSO w/interface	148.00 119.00
Video 300G Green Video 300A Amber	135.00	PROMETHIUS Pro Modem 1200 PROMETHIUS Internal Ile/II+	335.00 305.00
DVM II or III	147.00 130.00	SATURN 128K Ram Card	214.00
BMC Color Plus Monitor	239.00	Accelerator Ile Popcorn Modem (1200)	Call
BM12 AOW Green	95.00	Nice Print The Cricket	128.00
PANASONIC TR 120 Green TR 120 Amber	145.00	Echo II	95.00
TR 120 Amber DTD 1300 RGB	150.00 400.00	Mockingboard "A" Mockingbeard "B"	79.00 79.00
PRINCETON	469.00	Mackingboard "C"	145.00
HX-12 RGB Interface	155.00	TEXTPRINT Print It	145.00
SAKATA SC-100 Color	245.00	THIRDWARE Fingerprint Flip N File 50	105.00
SC-200 RGB Color SG-1000 Green	455.00 95.00	Elephant Trunk	20.00
TAXAN		Compu Serve Starter Kit Head Cleaning Kit	28.00
Green (Hi-Res) Amber (Hi-Res)	120.00 130.00	Key Pad (Trackhouse)	110.00
Amber (Hi-Res) 210 13" Color (Lo-Res) RGB Vision III	264.00 399.00	Thunderclock Plus Ultraterm	109.00
410-64 RGB-2 Interface	185.00	Videoterm	178.00

If something you would like is not listed, just call. For Inquiries and Connecticut Orders Call (203) 375-3860



> For Fast Delivery send cashier's check, certified check or money order. Personal and company check allow 3 weeks to clear. Shipping – Software (\$2.50 minimum). C.O.D. add an additional \$1.75. Shipping – Hardware (please call). Alaska, Hawaii, Canada, PO, APO and PPO \$5.00 minimum, Foreign orders > \$15.00 minimum and 15% of all orders over \$100. Mastercard & Visa (include card # and expira-tion date). Connecticut residents add 7.5% sales tax. We ship same day for most orders. Prices subject to change without notice. School purchase orders accepted. All returns must have a return authorization number. Call 203-375-3860 to obtain one before returning goods for replacement.

ORDERS ONLY - TOLL FREE DAYS/WK 9AM to 11PM EST -800-382-224

WORLD'S TYPIST

ome spend an entertaining and enlightening afternoon with the holder of the World's Fastest Typist title since 1975. Barbara Blackburn, an

by Tom Benford

engaging, witty, and conversant person, will dazzle you with typing speeds sometimes in excess of 190 wpm and yet be surprisingly modest about this remarkable accomplishment.

This 64-year-old grandmother, convinced of the superiority of the Dvorak layout over the standard qwerty keyboard, has nothing but the highest praise for the //c, which she uses exclusively, and for the design team at Apple for being farsighted enough to in-

clude the Dvorak switch on the machine. Traveling with her //c, Barbara promotes the Dvorak keyboard and Scarborough's MasterType software.

inCider: Barbara, how did you first come into contact with the Dvorak keyboard, and how long ago was that?

Blackburn: I learned it in 1938 at Huff Business College. The reason I learned the Dvorak layout was because I was a very poor typist in high school; to be perfectly honest, I hated the standard keyboard and I flunked typing! Well, I went to business college in Kansas City and when they saw When Barbara Blackburn shifts her //c into "Dvorak," watch out!



my typing grades, a Mrs. Huff asked if I wanted to learn the Dvorak keyboard, since Royal Typewriters was interested in promoting it at that time. Mrs. Huff suggested that I learn it, with the idea of becoming a demonstrator for the Royal/Dvorak machine.



It didn't turn out that way, though. Royal didn't go ahead with their plans because of the economic depression, fearing it might put too many people out of work. The amazing thing about it all is that today there are only two typewriters in the U.S. that can't be converted to the Dvorak configuration—the Brother and the Royal. But now with computers it's easy to make the conversion with programs like Scarborough's. They've been farsighted enough to include Dvorak in their MasterType program. This all makes it very easy to learn.

inCider: Do you feel that the Dvorak keyboard is really starting to catch on now?

Blackburn: Oh, yeah. The transition is slow, but a lot of companies are showing interest in it. Ford Motor Company is retraining a group of their people in Detroit on it. St. Vincent's Hospital in Portland is retraining their transcription department. The State of Oregon has quite a few people who know it. In fact, they ask on their application if you're a Dvorak typist. I think with the computers that are available now and the switchable keyboard you'll be seeing a lot more use of the Dvorak layout. **inCider:** Have you used a computer with the Dvorak keyboard?

Blackburn: Oh, sure. I have an Apple //c that I got a while back, and I use it all the time.

inCider: How do you like the feel of the //c keyboard?

Blackburn: I like it, really, now that I've gotten used to it. Quite frankly, using the //c has ruined my desire to use a regular typewriter. I have a Smith-Corona typewriter set up in Dvorak layout, but I just don't use it any more since I got the Apple.

inCider: Who's your present employer?

Blackburn: State Farm Insurance Company in Salem—the Northwest Regional Office. I'm a word-processing specialist for them.

inCider: How does State Farm feel about the notoriety you've achieved? 62 inCider April 1985 **Blackburn:** Well, they've been quite surprised, but quite pleased as well, because it's brought notoriety to their entire word-processing center. In February of 1983 I was on Faces and Places, and that brought a TV crew in. Then there was the story about me in the *Christian Science Monitor*. The CBS Evening News picked up on it, and Charles Osgood came out. They spent six hours taping the center and me. It's been quite amazing to State Farm to a certain extent.

inCider: How did Klepper Associates and Scarborough Systems find out about you?

Blackburn: Well, there was an article in USA Today that mentioned both me and MasterType. I got a call from Sandy Bain, Scarborough's V.P. of Marketing, and here I am today. Even after all my years of experience, using the program has done me a lot of good, too. It's a fun program to use, and it's helped me increase my speed.

inCider: Is it hard to make the transition from the traditional qwerty layout to Dvorak?

Blackburn: No. Actually, it should take less than 40 hours to make the switch. Within six months' time your speed should exceed what you were doing on the qwerty layout by about 25 percent. Using MasterType will ease the transition and help you make those gains in speed. The program contains some excellent qwerty drills that I've used with the Dvorak setup, and it works out beautifully.

inCider: What is the principal difference between the qwerty and Dvorak layouts?

Blackburn: With Dvorak, all of the vowels are controlled by the left hand, while the most-used consonants are on the right. A Dvorak typist spends 70 percent of typing time on home row. Here's an example of the efficiency of the Dvorak layout: The fingers of a typist using the qwerty layout for eight hours will travel between 15 and 16 miles, while a Dvorak typist's fingers will only travel about a mile.

inCider: I understand you're in the *Guinness Book of World Records*. Is that correct, Barbara?

Blackburn: Yes, that's right. The first entry was in the 1975 Record Book, and I've held the title of World's Fastest Typist continuously since then. I'm listed as holding the speed typewriting records for both continuous and short-burst timings: 150 wpm for 50 minutes (37,500 keystrokes) and 170 wpm for four-minute bursts using the Dvorak keyboard. I'm probably a little faster than that now on the //c. **inCider:** How did the Guinness people find out about you?

Blackburn: A friend of mine from Sacramento, Phil Davis, knew my typing abilities, and he's been a Dvorak enthusiast for years. I had done some timings in Toronto at the Canadian National Exhibition, and it was all documented. Phil had a friend at the Guinness Book, so he wrote to him about these speed tests and told him of my Dvorak typing skills. They, in turn, checked it out and found it to be true.

Well, Phil sent me a copy of the letter he wrote to Guinness, and I thought it was a bunch of baloney. I didn't give it another thought after that. Then, one night I came home and my son came running out and said, "Hey, Mom, what would you say if I told you that you're in the Guinness Book?" I remember that I was getting out of our Scout, and I told him, "I'd say you were nuts!" He replied, "Well, you are!" He opened up the book, showed it to me, and I was dumbfounded! Right about then, I decided that maybe Phil knew what he was talking about. That's how I got in the book, and I've been in it ever since. inCider: Barbara, I've noticed that you go like a bat on some of these exercises, but you're slower on others. How come?



Blackburn: As I mentioned, I'm using the basic qwerty lessons with the Dvorak layout. Some letter combinations don't lend themselves to speed. Some of the words aren't "Dvorak-minded" as far as finger movements go—they're downright awkward. The combination of letters in "zigzag" doesn't work to gether well at all. The ability to intermix the exercises with either keyboard layout is one of the features that makes MasterType the best program available on the market, in my opinion.

inCider: Do you think we'll be seeing more Dvorak options on other computers?

Blackburn: Yes, without a doubt. Apple has taken the bold first step and others are sure to follow. There's a keyboard ROM available for converting other Apples to Dvorak, and the Macintosh is drawing lots of Dvorak attention as well. ■

Write to Tom Benford at P.O. Box 4125, Osborneville, NJ 08723.

History of the Dvorak Keyboard


The Sholes Universal Keyboard (more commonly referred to as the qwerty keyboard) was specifically designed to slow down typists. On the early manual typewriters, fast typing invariably made the keys jam at the platen area where they struck the ribbon. Awkward key placement, coupled with the heavy strokes required to make the keys hit the ribbon hard enough, effectively solved the key-clash problem.

And so it was until, in 1932, a group headed by Dr. Henry Sussallo started a project to study the learning and instruction of typing. Dr. August Dvorak, an associate professor at the University of Washington, was named director of the project. He studied films and notes made by Dr. Frank Gilbreth and his wife Lillian (co-authors of *Cheaper by the Dozen*) on champion typists.

Dvorak analyzed the physical activity of typing into nine components. On the basis of this analysis and a frequency study of the letters of the alphabet, he devised a more efficient keyboard layout in which the vowels and the most frequently used consonants are located in the home row. Other frequently used letters are closer to home row than those seldomly used. This layout was originally called the Dvorak Simplified Keyboard, but today it's more commonly known as the Dvorak Keyboard or Dvorak Layout. Dvorak was granted a patent for his Simplified Keyboard in 1936.

Through the years, resistance to this more efficient layout has been high for a number of reasons, the economic depression, World War II, and the set ways of most typists among them. Now, however, interest in the Dvorak Keyboard has been spurred by several computer and word-processor manufacturers, and the American National Standards Institute (ANSI) has recognized the Dvorak Keyboard as an alternative standard.

As of November 1984, there were 85,000 known users of the Dvorak Keyboard. Telephone directory assistance employs over 11,000 Dvorak terminals; governmental organizations and colleges in several states use the Dvorak Layout; and Blue Shield, Social Security, and the Ford Motor Company are considering its adoption. The Dvorak Layout is gaining momentum.□



Circle 108 on Reader Service Card.

Diversi-DOS Still The Best!

The top-rated DOS 3.3 enhancement program. Lots of extras! DOS Mover frees up 10K memory. Includes new insert/delete mode, improved BASIC listings, keyboard MACROS, wildcard filenames, text file printer, keyboard/ print buffers, fast garbage collection, and MORE! Works on Apple //c, //e, or 64K II+.

RAM Disk Emulator Now Included Use the extra 64K in the //c or //e extended 80-column card as a highspeed pseudo-disk drive. Also works with most 128K cards in slot 1-7.

Time in	DOS 3.3	Diver	si-DOS
Seconds	Floppy	Floppy	RAM-disk
BSAVE*	13.6	4.1	0.6
BLOAD*	9.5	2.6	0.5
WRITE**	44.6	14.9	7.7
READ**	42.2	12.4	5.5
*Hi-res scr	een **52-	sector text	file

Back-up Your Floppy with **Diversi-Copy**tm

- The FASTEST way to copy (or format) unprotected DOS 3.3, ProDOS, Pascal or CP/M disks.
- Great for Apple //c! Saves over 2 minutes per copy, and eliminates those annoying disk re-insertions.
- Verifies every byte, so you know your copies are good.
- Shows motor speed on each track, eliminating a major source of errors.
 Mass produces 1 copy every 18-20 seconds (may require extra 128K).
 Works on all Apple II compatibles.

	ProDOS Copy	Diversi- Copy*
1-Drive Copy (50% Full Disk)	172 sec. 18 insertions	36 sec. 2 insertions
1-Drive Copy (100% Full Disk)	172 sec. 18 insertions	44 sec. 4 insertions
2-Drive Copy	80 sec.	33 sec.
*On 128K A	pple //e or //	с

NEW: Diversi-DIALtm

Start your own CB-simulator on an Apple with 7-modems. New profitmaking local stations starting all the time. Call 815/877-9521 (300-baud).

24-Hour Toll-Free Ordering 800/835-2246 ext. 127 (orders only).

For information call 815/877-1343. Disk normally shipped within 24 hours. Price includes 1st class or foreign airmail. Return in 30 days for full refund if not totally satisfied FREE: Dogfight II arcade game, by Bill Basham, included with each disk.

Diversi-DOS - \$30 Diversi-Copy -

inCider... jour integrated your integrated proach to approach to approach to apple computing

Having all the essential hardware and software does not necessarily add up to a complete home Apple* system. To make your system whole, you need information to guide you through the complexities of home computing. inCider will pull it all together for you.

Child's Play gives you fun programs to introduce your children to computing.

The Glau Report is head to head software evaluations for your business applications.

The Applesoft Adviser guides you step-bystep through BASIC, so you'll program better.

The Apple Clinic saves you money with answers to your maintenance and repair questions.

Hard-hitting reviews help you make every purchase a sound investment.

Plus, you'll get the latest games... new product descriptions...utilities ...and programming tips.

Subscribe today and save 30% off the cover price.

One year of **inCider**...twelve big issues...is only \$24.97. That's a savings of 30% off the newsstand price. Just fill out the coupon and return it today with payment enclosed.

To get your first issue faster, call toll free:

1 (800) 258-5473

(In New Hampshire, call 1-924-9471).

Your money-back guarantee: You can cancel your subscription at any time. We'll reimburse you for all undelivered issues—no questions asked.

Apple is a registered trademark of Apple Computer Inc.

IN ADMAN TARGE SUBBLE BARRY THINK SHITT STORE STORE	when the second watering watering society	Meet Jerry Joystick inCider's Game Guru Baalc for Beginners, Part 1 Focus on Educational Games
YES! I want to accom	plish more!	
Send me 12 issues of i	nCider for \$24.9	97. I'll save 30% off
the newsstand price.		
Payment Encl	osed 🛛 🗆 Bill	me \$24.97
Name		
Address		
City	State	Zip
Canada and Mexico \$27.97, 1 yea surface \$44.97, 1 year only, US weeks for delivery. Foreign airma	funds drawn on US	
inCider • PO Box 9	11 • Farminoda	e. NY 11737 35485

disk l

Dvorak Products

Apple //c

Apple Computer 20525 Mariani Avenue Cupertino, CA 95014 (408) 973-2042 \$1195

The //c has a built-in Dvorak switch. (All other Apple computers can be converted to Dvorak through either software or hardware changes.)

Diplomat

International Solutions P.O. Box 2381 Saratoga, CA 95070 (408) 354-2988 //e

\$148

This kit to convert the //e for double duty in either qwerty or Dvorak mode includes keycaps, a switch, and an adapter board. (You must replace two chips within the computer.)

Dvorak Overlays

Hooleon Company Box 201 Cornville, AZ 86325 (602) 634-7517 //e, //c \$24.95

This peripheral is a high-quality overlay for Dvorak keyboards.

Hyper Typer

Standard Software 121 Southwest Salmon Suite 1600 Portland, OR 97204 (503) 227-0008 II Plus, //e, //c \$29.95

This program teaches Dvorak through speed and repetition.

Learn to Type

Arrays, Inc./Continental Software 11203 South Hindry Avenue Los Angeles, CA 90045 (800) 421-3930 II Plus, //e, //c \$49.95

One of the easiest Dvorak typing programs you can get.

MasterType

Scarborough Systems 25 North Broadway Tarrytown, NY 10591 (914) 332-4545 //c \$39.95

This action-packed game for basic and advanced typing practice features Dvorak finger positioning.

Smartkey II Plus

Software Research Technologies 3757 Wilshire Boulevard Suite 211 Los Angeles, CA 90010 (213) 384-5430 II Plus, //e \$89.95

For computers using CP/M and MS-DOS, this program redefines the keys on your keyboard.

Smith-Corona's Short Course for the American Simplified Keyboard (ASK) Typewriter Dvorak International Federation

P.O. Box 128 Brandon, VT 05733 (802) 247-6020 \$10.95

This typing manual (originally published by Smith-Corona) is based on lessons developed by Dr. Dvorak when he first designed the keyboard.

Typing Strategy

Behavioral Engineering 230 Mt. Herman Road Suite 207 Scotts Valley, CA 95066 (408) 438-5649 II Plus, //e, //c \$39.95

This program is a typing method that uses the Dvorak keypad.


WizType

Sierra On-Line P.O. Box 485 Coarsegold, CA 93614 (209) 683-6858 II Plus, //e, //c \$34.95 This practice/game

This practice/game software teaches the Dvorak keyboard and tests typing skills.

The list of products and manufacturers jumping on the Dvorak bandwagon is growing daily. For up-to-the-minute information concerning anything Dvorak, contact Virginia de Ganahl Russell, president of the Dvorak International Federation, at the address above.





Using an Apple II computer? Imagine the time saving convenience of being able to make changes to a program ANYWHERE on the displayed screen simply by moving the curser. Now you can when you team up with the remarkable EDX/AB Fullscreen Editor. (Edit Extension Apple Basic).

EDX/AB is a cinch to operate. Almost all functions are controlled by one or two keystrokes. Simply tell EDX/AB a starting number and you're off and running. Then, to insert or delete at any point, move the curser over anything displayed and start typing. What an advantage over time-consuming line editors!

Want to view lines out of the listed range? Believe it or not you can actually stroll through the program in both directions – up and down, either a screenful at a time or line by line!

Gone is the frustration of watching the line you want roll off the screen. A simple keystroke retrieves it instantly. Nothing else on the market matches this feature for convenience!

But that's not all. A group copy or move can be handled in a single command with EDX/AB. Think of the time and trouble this will save!

There are several other convenient, timesaving features, too! But one of the best features of all is economy. EDX/AB is only \$69.95 - a small price to pay for big savings in time and trouble.

Take the pain out of programming with EDX/AB.



Please specify APPLE llor APPLE *lle*. Contact your dealer or order direct. Visa and Mastercharge orders accepted. Please add \$2.50 for shipping and handling.



 APPLE and ProDOS are registered trademarks of APPLE Computers Inc.

Connect the boxes and beat the computer at its own game.

the Fun

🏲 by Steven Rypkema

t's too fast, I can't win," you cry, as you try to connect four blocks in the grid and prevent the computer from doing the same. The scene of the struggle is FOURFUN, an addictive game that will entertain you for a long time.

YOUR SCORE

02

The goal is to beat the computer at building chains of four boxes horizontally, vertically, and diagonally. You and the computer each place one box with each turn. The game continues until the grid is completely filled, then you can press the escape key to start again.

When you run FOURFUN, you must first choose a difficulty level. Type your choice from 1 to 5 and press the return key. A six-row-by-seven-column grid appears on the screen immediately. As you play, the grid fills in with your lined (red on a color screen) and the computer's solid (blue) boxes.

See the photo above for a sample screen of a level 1 game. A pointer, the triangle at the bottom of the grid, indicates your location. Its initial position is in the middle, but the left- and rightarrow keys will move it. You can place boxes by column only. Boxes you add stack on top of previous ones to determine the row location. When you have chosen the column in which to place a box, drop it into position by pressing the space bar.

On the left side of the screen is a narrow rectangle—a time "thermometer." The maximum height of this 66 inCider April 1985 timer varies, depending on your level of play. The timer is highest in level 1, to give you the most time to make a choice. If you fail to place your box before your time is up, the computer scores a point, but it's still your turn.

Your score increases by one point for each four boxes you connect. It's possible to score more than once with one placement. For example, if one box completes both a diagonal and a vertical row of four, you score twice. Or, if you've filled an entire horizontal row except for the middle field, and then you drop a box there, you score four points—for making four combinations of four boxes. Scores are displayed at the bottom of the screen at all times your score at the left and the computer's at the right.

The Listings

MY SCORE:

01

Refer to "Beginner's Cookbook" on p. 110 if you need help in typing in and saving the listings. **Listing 1** is the main program, written in Applesoft BASIC. It takes care of all functions except determining the computer's move and checking scores. The machine-language program in **Listing 2** performs these latter functions. Because of machine-language speed, the computer needs virtually no time to formulate a good move, and scores are instantly updated and displayed. In addition, the game begins immediately after you've chosen your level of play. Save **Listing 2** by typing: *BSAVE FOURFUN.B.A\$1500.L\$496

Figure 1 the Photo								tion of
0300-								
0308-	Ø5	Øl	Ø5	Øl	Øl	Ø5	Øl	Ø5
@310-	Ø5	Øl	01	Øl	Ø5	05	60	Øl
Ø318-	Ø5	05	Ø5	Øl	00	ØØ	00	00
0320-	Ø5	00	00	00	00	00	ØØ	Ø1
Ø328-	00	00	00					

\$0324	\$0325	\$0326	\$0327	\$0328	\$0329	\$0 32A
\$031D	\$031E	\$031F	\$0320	\$0321	\$0322	\$0323
\$0316	\$0317	\$0318	\$0319	\$031A	\$031B	\$031C
\$030F	\$0310	\$0311	\$0312	\$0313	\$0314	\$0315
\$0308	\$0309	\$030A	\$030B	\$030C	\$030D	\$030E

Listing 1. The main Applesoft FOURFUN listing.

100 POKE 7,0 110 D\$ = CHR\$ (4)
110 $DS = CHRS (4)$ 130 PRINT D\$;"BLOAD FOURFUN.B"
160 HOME : VTAB (10): PRINT " WHICH LEVEL DO
YOU"
161 PRINT 162 PRINT "THINK YOU CAN HANDLE?"
163 PRINT
164 INPUT " (1-5) ";LL
165 IF LL < 1 OR LL > 5 GOTO 164
$\begin{array}{cccccccccccccccccccccccccccccccccccc$
180 FOR I = 1 TO 43: POKE 767 + I, \emptyset : NEXT I
185 POKE 49168,Ø
190 COL = 5
200 HCOLOR= 1: HOME : HGR 210 FOR I = 0 TO 165 STEP 25
220 HPLOT 17,I TO 255,I
230 NEXT I
24Ø FOR I = 17 TO 255 STEP 34
250 HPLOT I,0 TO I,150 260 NEXT I
270 VTAB (23)
280 PRINT " YOUR SCORE: 00 MY SCORE: 00"
290 FOR I = 1 TO 7 300 POKE 640 + I.0
300 POKE 640 + I,0 310 NEXT I
315 TQ = Ø
320 X = 140
321 HCOLOR= Ø: FOR I = 2 TO 5: HPLOT I,150 TO I,150 -
LV: NEXT I 322 HCOLOR= 1
325 HPLOT 1,150 TO 7,150 TO 7,149 - LV TO 1,150 - LV TO
1,150
330 TR = 0 340 IF PEEK (49152) = 136 THEN X = X - 35
342 IF PEEK (49152) = 149 THEN $X = X + 35$
344 POKE 49168,0
346 IF X < 35 THEN X = 35
348 IF X > 245 THEN X = 245 350 PP = X
360 HCOLOR= 1
370 HPLOT X,151 TO (X + 10),159 TO ABS (X - 10),159 TO
X,151 380 IF PEEK (49249) > 127 GOTO 500: REM DROP YOUR PI
380 IF PEEK (49249) > 127 GOTO 500: REM DROP YOUR PI ECE
390 TR = TR + 4
400 YC = 149 - INT (TR / 5)
410 HPLOT 1,YC TO 5,YC 420 IF YC > 150 - LV GOTO 430
420 II IC / ISB - EV GOTO 430 422 POKE 249,1: CALL 6425
424 HCOLOR= Ø
425 HPLOT X,151 TO (X + 10),159 TO ABS (X - 10),159 TO
X,151 426 HCOLOR= 1: GOTO 320
430 IF PEEK (49152) = 155 GOTO 180
435 IF TQ > 139 GOTO 430
440 IF PEEK (49152) < 136 GOTO 380
445 TR = TR + 6 446 HPLOT 1,YC - 1 TO 5,YC - 1
450 HCOLOR= 0
460 HPLOT X,151 TO (X + 10),159 TO ABS (X - 10),159 TO
X,151 470 IF PEEK (7) > 6 THEN POKE 7,0
470 IF PEEK (7) > 6 THEN POKE 7,0 480 POKE 7, PEEK (7) + 1
490 IF PEEK (49152) < > 160 GOTO 340
500 HCOLOR= 0: POKE 49168,0
510 HPLOT X,151 TO (X + 10),159 TO ABS (X - 10),159 TO
X, 151 520 X = INT ((X - 17) / 35) + 1
525 IF $X = 0$ THEN $X = 1$
530 POKE 6, X
540 Q = PEEK (640 + X) + 1 542 POKE 640 + X,Q
542 PORE 646 + X,Q 550 IF PEEK (640 + X) > 6 THEN CALL 65338: GOTO 340
555 TQ = TQ + Q 560 P = 5
560 $P = 5$ 570 IF COL = 5 THEN P = 1
580 POKE 769 + 7 * (PEEK (640 + x) - 1) + (x - 1), P
590 Y = 7 - PEEK (640 + X)
600 HCOLOR= COL 610 T = 2 * (6 - COL) + 1
610 T = 2 - (6 - COL) + 1 620 IF COL = 6 THEN COL = 5: GOTO 640
630 COL = 6
640 FOR I = 3 TO 23 STEP T
650 HPLOT ((X - 1) * 34 + 20),((Y - 1) * 25) + I TO ((X - 1) * 34 + 48),(Y - 1) * 25 + I
660 NEXT I
670 POKE 26,4 * P: CALL 6024
630 IF COL = 5 GOTO 320
690 CALL 5376 900 x = PEEK (6)
910 GOTO 525

Listing 2. FOURFUN's machine-language accessory.

u	age ac	ces	SOF	у.						
	1500-	2Ø	52	15	2Ø	5D	15	DØ	49	
	1508- 1510-	2Ø FØ	65 Ø5	15 2Ø	DØ 7 D	44 15	2Ø FØ	6D 3A	15 2Ø	
	1518-	75	15	FØ	Ø5	20	7D	15	FØ	
	1520- 1528-	3Ø FD	A9 C9	ØØ Ø7	85 FØ	FD 14	E6 20	FD AA	A5 15	
	1530-	20	7D	15	DØ	FØ	A6	Ø6	BD	
	1538-	8Ø 15	Ø2 A9	C9 Ø1	Ø6 85	10 07	E7 2Ø	4C AA	51 15	
	1548-	AG	Ø6	BD	80	Ø2	C9	Ø6	10	
	1550-	F4	60	A9	03	85	Ø9	85	CF	
	1558- 1560-	A9 1A	ØØ 20	85 B9	Ø8 15	6Ø 6Ø	A9 A9	ØF Ø3	85 85	
	1568-	1A	20	B9	15	60	Α9	ØA	85	
	1570- 1578-	1A 1A	20 20	В9 В9	15 15	6Ø 6Ø	A9 A5	Ø2 Ø6	85 85	
	1580-	FC	AA	BD	8Ø	Ø2	ØA	ØA	ØA	
	1588- 1590-	38 65	FD 1B	8Ø 85	Ø2 CE	85 AØ	1B ØØ	8A A9	18 Ø5	
	1598-	91	CE	20	65	15	AØ	00	98	
	15AØ- 15A8-	91 8A	CE 6Ø	A6 A5	Ø6 Ø7	A5 85	FC Ø6	85 C9	06 07	
	15BØ-	DØ	Ø4	A9	ØØ	85	Ø7	E6	07	
	15B8- 15CØ-	6Ø A5	A9 Ø6	ØØ DØ	85 13	06 20	20 3B	D8 16	15 A5	
	1508-	06	DØ	ØC	20	7A	16	A5	06	
	15DØ- 15D8-	DØ A9	Ø5 FA	2Ø 85	12 1C	17 A9	A5 Ø4	Ø6 85	6Ø F9	
	15EØ-	A5	10	18	69	07	85	10	C9	
	15E8- 15FØ-	2B	FØ FØ	5Ø 16	A8 C6	20 F9	FA	15 E5	C5	
	15F8-	1A EC	15	Bl	08	18	F0 C8	71	4C Ø8	
	1600- 1608-	C8	71	08	C8	71	08	88	88	
	1610-	6Ø FØ	A2 Ø5	Ø1 E8	84 C8	1B 4C	88 ØE	B1 16	08 C8	
	1618-	ЕØ 88	04	FØ	04	B1	08	FØ	09	
	1620- 1628-	17	20 20	ED ED	16	FØ FØ	10 03	4C 4C	ØЗ ØЗ	
	1630-	17	A4	19	4C	20	16	A4	1B	
	1638- 1640-	4C Ø3	F3 85	15 F9	A9 E6	ØØ 1 D	85 A5	1D 1D	A9 C9	
	1648-	08	FØ	2F	A8	20	61	16	A5	
	1650- 1658-	1B E6	C5 4C	1A 4C	FØ 16	Ø7 A5	C6 1 D	F9 85	FØ Ø6	
	1660-	6Ø	A9	00	85	1B	A2	04	A5	
	1668- 1670-	1B Ø7	18 A8	71 CA	08 D0	85 F2	1B 38	98 E9	69 15	
	1678-	A8	60	A9	00	85	1 E	Α9	03	
	1680- 1688-	85 DØ	F9 Ø3	E6 4C	1E 12	A5 17	1E A8	C9 20	Ø5 9D	
	1690-	16	A5	1B	C5	1A	FØ	1 F	C6	
	1698- 16A0-	F9 1B	FØ A2	E3 Ø4	DØ A5	F1 1B	A9 18	ØØ 71	85 Ø8	
	16A8-	85	1B	98	69	Ø8	A 8	CA	DØ	
	16BØ- 16B8-	F2 A2	38 Ø1	E9 98	19 38	A8 E9	6Ø Ø7	84 A8	1B B1	
	16CØ-	Ø8	FØ	Ø9	98	18	69	Ø8	A 8	
	16C8- 16DØ-	E8 FØ	4C Ø9	BF 98	16 18	84 69	FA Ø8	EØ A8	Ø4 B1	
	16D8-	08	FØ	ØA	A4	FA	2Ø	ED	16	
	16EØ- 16E8-	FØ FØ	1C F1	4C 4C	Ø3	17 17	2Ø 84	ED 19	16 98	
	16FØ-	38	E9	07	FØ	06	30	Ø4	A8	
	16F8- 1700-	B1 4C	Ø8 97	6Ø 16	A9 A5	Ø1 19	6Ø 38	A4 E9	1B Ø7	
	1708-	FØ	Ø2	10	F9	18	69	Ø7	85	
	1710- 1718-	Ø6 85	6Ø F9	A9 E6	Ø3 1F	85 A5	1F 1F	A9 C9	Ø3 Ø8	
	1720-	FØ	65	A8	2Ø	32	17	A5	1B	
	1728- 1730-	C5 DØ	1A F1	FØ A9	1F ØØ	C6 85	F9 1B	FØ A2	E6 Ø4	
	1738-	A5	1 B	18	71	Ø8	85	1B	98	
	1740- 1748-	69 11	Ø6 A8	A8 6Ø	CA 84	DØ 1B	F2 A2	38 Ø1	E9 98	
	1750-	38	E9	Ø7	A8	B1	Ø8	FØ	Ø9	
	1758- 1760-	98 17	18 84	69 FA	Ø6 EØ	A8 Ø4	E8 FØ	4C Ø9	54 98	
	1768-	18	69	Ø6	A8	B1	Ø8	FØ	ØA	
	177Ø- 1778-	A4 Ø3	FA 17	2Ø 2Ø	ED ED	16 16	FØ FØ	ØB Fl	4C 4C	
	1780-	03	17	A4	1B	4C	2C	17	60	
	1788- 1790-	A9 Ø2	ØØ 84	85 FF	F9 8A	A6 88	Ø6 FØ	BC Ø5	8Ø 18	
	1798-	69	07	DØ	F8	85	FE	A6	Ø6	
	17AØ- 17A8-	BC Ø2	8Ø FØ	Ø2 15	88 98	98 FØ	29 Ø4	Ø2 C9	C9 Ø5	
	17BØ-	DØ	Ø7	A9	Ø1	85	FB	4C	C4	
	17B8-	17	Α9	Ø2	85 FB	FB	4C	C4	17	
	17CØ- 17C8-	A9 15	Ø3 10	85 Ø6	FB 18	A5 69	FE Ø7	38 4C	E9 C9	
	17DØ-	17 33	85 19	FC	A9 Ø1	Ø7 85	85	FA	20	
	17D8- 17EØ-	33 A5	19 Ø6	A9 C9	Ø5	30	FC Ø5	85 38	FA E9	
	17E8-	03	85	FC	A5	Ø6	C9	Ø5	30	
					L	isti	ng	con	tin	ued.

Listing	g co	onti	nu	ed.				
17FØ-	Ø5	A9	Ø8	38	E5	Ø6	85	FB
17F8-	A5	FC	A4	FF	88	FØ	Ø6	18
1800-	69	Ø7	4C	FC	17	85	FC	20
1808-	33	19	A9	ØØ	85	18	A5	FE
1810-	38	E9	18	FØ	Ø2	10	Ø9	E6
1818-	18	18	69	Ø8	FØ	F9	зø	F7
1820-	85	FC	A9	Ø8	85	FA	A5	Ø6
1828-	38	E5	FF	C9	FE	FØ	Ø4	C9
1830-	03	DØ	11	A5	FC	C9	Ø7	DØ
1838- 1840-	Ø4 FB	A9 4C	ØF 71	85 18	FC C9	A9 FF	Ø1 FØ	85 Ø4
1848-	C9	Ø2	DØ	ØE	AØ	Ø2	A5	1B
1850-	C9	03	DØ	Øl	88	84	FB	4C
1858-	71	18	C9	ØØ	FØ	Ø4	C9	Ø1
186Ø-	DØ	12	A9	Ø3	85	FB	A5	1B
1868-	FØ	Ø7	A9	04	38	E5	1B	85
1870-	FB	2Ø	33	19	A9	06	85	FA
1878-	A9	ØØ	85	FD	85	1B	A5	Ø6
1880-	18	65	FF	C9	ØA	DØ	Ø5	A9
1888-	11	4C	A9	18	C9	Ø9	DØ	Ø5
1890-	A9	Ø9	4C	A9	18	C9	Ø8	DØ
1898-	Ø5	A9	Ø1	4C	A9	18	C9	ØB
18AØ-	10	Ø4	C9	Ø5	10	Ø5	4C	F5
18A8-	18	85	FD	A5	FE	38	E5	FD
18B0- 18B8-	E9 18	12 69	FØ Ø6	Ø2 FØ	10 F9	Ø9 30	E6 F7	18
1860-	18	65	FD	85	FC	A9	ø1	AA 85
1808-	FB	EØ	ø4	FØ	25	EØ	ØB	FØ
18DØ-	21	A4	18	EØ	ø5	DØ	Ø7	СЙ
18D8-	Ø3	FØ	17	4C	FØ	18	EØ	12
18EØ-	FØ	10	EØ	ØC	FØ	ØA	CØ	Ø3
18E8-	FØ	Ø8	E6	FB	CØ	Ø2	FØ	Ø2
18FØ-	E6	FB	20	33	19	A5	F9	FØ
18F8-	39	A5	1A	C9	14	FØ	1A	20
1900-	60	19	AD	5F	Ø7	C9	B9	DØ
1908-	Ø8	A9	AF	8D	5F	07	EE	5E
1910-	07	EE	5F	07	C6	F9	DØ	E7
1918-	60	20	60	19 A9	AD AF	75 8D	Ø7 75	C9 Ø7
1920- 1928-	B9 EE	DØ 74	Ø8 Ø7	EE	75	Ø7	C6	F9
1928-	DØ	E7	60	A6	FC	BD	ØØ	Ø3
1938-	85	FD	AØ	Ø3	8A	18	65	FA
1940-	AA	BD	00	03	65	FD	85	FD
1948-	88	DØ	F1	C5	1A	DØ	02	E6
1950-	F9	C6	FB	FØ	ØA	A5	FC	18
1958-	65	FA	85	FC	4C	33	19	60
1960-	A9	9Ø	85	FC	EA	A9	ØØ	85
1968-	Ø7	A5	AØ	85	FF	AØ	80	A6
1970-	FC	E8	DØ	FD	AD	30	CØ	C8
1978-	DØ	F5	E6	FF	A9	10	65	FC
1980-	EA	85	FC	EA	A5 3Ø	FF Ø1	FØ 6Ø	E5 E6
1988-	A5	Ø7	C9	ØA	50	01	00	20
					1	End	of	listing.

.....

I suggest that you start with the machine-language listing. Then, once you're sure there are no mistakes, enter the main listing.

Modifications

It's tough to beat the computer, especially at level 5. But, as you become more adept you'll eventually succeed. At that point you'll want to enhance the game. There are three ways to add new strategies to the program.

First, substituting lower numbers for 20 in line 168 decreases the maximum height of the thermometer at all levels. For example, changing 20 to 10 makes the time half as long as before.

The second modification challenges your reaction speed. Change line 320 to: 320 X = (INT(RND(1)) + 1) * 35

Now the pointer doesn't automatically return to the center location every time, but chooses a random position to make it even harder to beat the timer.

Finally, you can enhance the computer's level of performance. After you've played the game several times, 68 inCider April 1985 Listing 3. An assembly-language routine to modify FOURFUN.

 INIT LDA #\$03 ;BASE ADDRESS ;GF THE TABLE LDA #\$00 ;SHOWN IN STA \$08 ;FIGURE 2 LDA #\$03 ;THREE OF YOUR PIECES ;STA VALUE ;PLUS ZERO MAKES THREE VERT LDA #\$00 ;"COLUMN" CONTAINS STA COLUMN 'NUMBER OF COLUMN NXTCOL LDA #\$00 ; "COLUMN" CONTAINS STA COLUMN 'NUMBER OF COLUMN NXTCOL LDA #\$00 ; "COLUMN" CONTAINS STA COUNT ;IN ONE COLUMN LDA COLUMN LDA COLUMN ;IN ONE COLUMN NXTCOL JSR ADVERT ;ADD FOUR VERTICAL ELEMENTS ;COMPARE THE RESULT TAY NCL1 JSR ADVERT ;ADD FOUR VERTICAL ELEMENTS ;COMPARE THE RESULT ;WITH THE VALUE 3 FNDONE LDA COLUMN ;FOUND ONE, THEN STORE ;THE COLUMN NUMBER IN \$06 EXIT RTS ADVERT LDA #\$00 ;TA SUM LDX #\$04
 VERT LDA #\$00 STA COLUMN ''COLUMN" CONTAINS 'NUMBER OF COLUMN NXTCOL LDA #\$03 STA COUNT INC COLUMN LDA COLUMN LDA COLUMN (MP #\$08 BEQ EXIT TAY NCL1 JSR ADVERT LDA SUM EQ FNDONE DEC COUNT BEQ NXTCOL JMP NCL1 FNDONE LDA COLUMN STA \$06 EXIT RTS ADVERT LDA #\$00 STA SUM LDX #\$04 ''COLUMN" CONTAINS 'NUMBER OF COLUMN 'NUMBER IN \$06 STA SUM LDX #\$04 ''COLUMN" CONTAINS 'NUMBER OF COLUMN 'NUMBER OF COLUMN 'NUMBER IN \$06
STA COLUMN 'NUMBER OF COLUMN NXTCOL LDA #\$03 ;THERE ARE THREE STA COUNT ;POSSIBLE ROWS OF FOUR INC COLUMN ;IN ONE COLUMN LDA COLUMN ;IN ONE COLUMN CMP #\$08 BEQ EXIT TAY ;ADD FOUR VERTICAL ELEMENTS NCL1 JSR ADVERT ;ADD FOUR VERTICAL ELEMENTS LDA SUM ;COMPARE THE RESULT CMP VALUE ;WITH THE VALUE 3 BEQ FNDONE DEC COUNT BEQ NXTCOL ;MUTH THE VALUE 3 JMP NCL1 ;FOUND ONE, THEN STORE FNDONE LDA COLUMN ;THE COLUMN NUMBER IN \$06 EXIT RTS ADVERT LDA \$\$00 LDA \$\$00 ;THE COLUMN NUMBER IN \$06 EXIT RTS
INC COLUMN ;IN ONE COLUMN LDA COLUMN CMP \$\$08 BEQ EXIT TAY NCL1 JSR ADVERT ;ADD FOUR VERTICAL ELEMENTS LDA SUM ;COMPARE THE RESULT CMP VALUE ;WITH THE VALUE 3 BEQ FNDONE DEC COUNT BEQ NXTCOL JMP NCL1 FNDONE LDA COLUMN ;FOUND ONE, THEN STORE STA \$06 EXIT RTS ADVERT LDA \$\$00 STA SUM LDX \$\$04
NCL1 JSR ADVERT ;ADD FOUR VERTICAL ELEMENTS LDA SUM ;COMPARE THE RESULT CMP VALUE ;WITH THE VALUE 3 BEQ FNDONE DEC COUNT BEQ NXTCOL JMP NCL1 FNDONE LDA COLUMN ;FOUND ONE, THEN STORE STA \$06 ;THE COLUMN NUMBER IN \$06 EXIT RTS ADVERT LDA #\$00 STA SUM LDX #\$04
STA \$06 ;THE COLUMN NUMBER IN \$06 EXIT RTS ADVERT LDA #\$00 STA SUM LDX #\$04
ADVERT LDA #\$00 STA SUM LDX #\$04
STA SUM LDX #\$04
ADV1 LDA SUM CLC ADC (\$08),Y STA SUM TYA ADC #\$07 TAY DEX BNE ADV1 SEC SBC #\$15 TAY RTS

you'll recognize certain situations where the computer makes unintelligent moves. By writing a routine, you can improve its "thinking."

In doing this, you need to know that the arrangement of boxes in the grid is stored in memory in a sequence of 42 elements. The status of each box is represented by a value of zero, one, or five-zero for unoccupied boxes, one for your boxes, and five for the computer's boxes. I chose these particular values because the sum of four elements will reveal what kind of boxes the elements represent. If the sum is seven, for instance, the group of four elements must include one 5, two 1's, and one 0. Figure 1 shows the memory sequence for the grid in the photo, and Figure 2 shows the memory locations.

When adding routines, don't alter certain memory locations—\$280-\$286, \$301-\$32A, and \$06-\$07 that form the link between the Applesoft and machine-language programs.

As a hypothetical situation, suppose there are three of your boxes in a column with at least one blank field above. You want to ensure that the computer

```
Listing 4. An Applesoft version of List-
ing 3.

700 FOR I = 768 TO 774

701 FOR J = 1 TO 3

702 IF PEEK (I + J) + PEEK

(I + J + 7) + PEEK (I

+ J + 14) + PEEK (I +

J + 21) = 3 THEN POKE

6,(I - 767)

703 NEXT J

704 NEXT I
```

will play the blank field. **Listing 3** is an assembly-language version of such a modification. It starts at location \$1A00, selects the desired move, and stores the result (the number of the column) in location \$06 (the storage location for the column selection). The BASIC line:

700 CALL 6656 : REM = \$1A00

when inserted in **Listing 1** calls the routine.

Listing 4, a BASIC version of Listing 3, accomplishes the same goal when inserted in Listing 1, but is slower.■

Contact Steven Rypkema at MIU Box 333, Fairfield, IA 52556.



The Simulation Game: Part 1

ne of the most exciting aspects of the computer revolution is how computer simulations are changing the way we work and play. A simulation is an imitation or analogue that mimics an actual event or phenomenon.

The most common example of a computer simulation is the computer game. The game may be an aircraft flight simulator or an interplanetary battle against invading Ergsnooks. The program may be filled with actionpacked graphics or simply contain narrative that describes conditions and events. It is still a simulation.

The electronic spreadsheet programs that are now so widely used are simulations of business functions. They handle "what if" questions that can be quantified numerically to forecast sales trends and the effects changes in the economic environment might have on those trends. Industrial simulations suggest outcomes of events such as a regulator failure in a power plant or the failure of a rocket engine to ignite on a space mission.

In this month's column, I'll describe some of the concepts involved in creating a computer simulation. As an example, I'll begin the design of a program that simulates a popular game of solitaire. The program will include creating and shuffling the deck, and laying out the cards, play-by-play, using an appropriate video-display subroutine.

Idiot's Delight

Before attempting to write a computer simulation, it's essential that you understand the actual event to be simulated. The solitaire game in this article is a game known variously as Learn how to create a computer simulation as you type in Idiot's Delight.

Idiot's Delight or Aces Up. If you aren't familiar with it, latch onto a deck of cards and play several rounds to see how it works.

Idiot's Delight begins by dealing four cards face-up in a horizontal row on a table. These four cards will form the base of four stacks of cards, called the "tableau." If any of the four cards on top of the stacks are in the same suit, only the card of that suit with the highest value is left on the tableau. Aces are high. The other card or cards of that suit are removed from the tableau and discarded.

This card-removal process is repeated with any newly revealed cards until there are no longer two top cards of the same suit. Then, if there are any vacant stacks (all cards having been removed), a top card from one of the remaining stacks may be moved into it. This transfer will reveal a new card that was under the card moved to the vacant stack. After a move to a vacant stack, play proceeds as before.

When no further cards can be removed or moved to vacant stacks, you deal another hand of four cards from

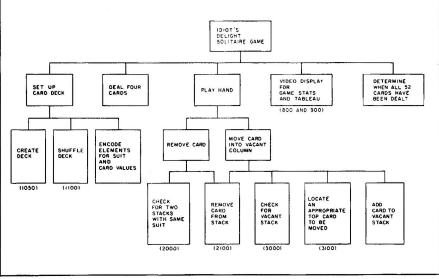


Figure 1. Hierarchy diagram for Idiot's Delight, showing individual functional units that will eventually become program subroutines.

by Dan Bishop

the shuffled deck, with these new cards placed on top of the old ones. The object of the game is to deal out the entire deck, with only the four aces remaining in the tableau.

Module Identification

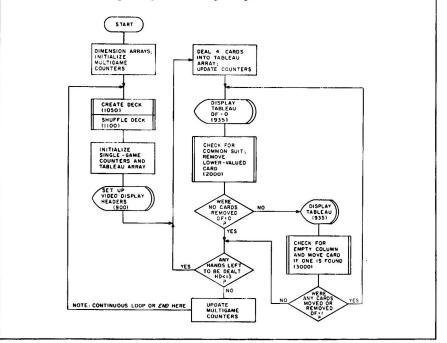
There could be several justifications for creating a computer simulation of Idiot's Delight. For example, can the game ever be won? If so, on average, how many games must be played before winning? What is the average number of cards remaining in the tableau after X number of games have been played? What criterion should be used to determine which card to move into a vacant stack?

These questions could be answered by actually playing several games and accumulating statistics on them. For the last question, you would have to establish one criterion for card removal and play several games under that condition, then change the criterion and play more games, finally comparing the results. A computer makes this kind of project much more feasible because it is so fast. It can produce a statistically significant number of results in a reasonable amount of time. With Idiot's Delight, you could easily run through 1000 games for each case. Some kinds of simulations become possible only with a computer.

Program Design

The first step in writing any program is to identify the functional units, or modules, needed to accomplish the given task. Figure 1 shows the hierarchy diagram of functions for Idiot's Delight. The modules needed must create the deck of cards, shuffle (or randomize) the deck, deal 13 hands of four cards each, check the tableaux for card removal, check them for vacant columns, and determine which card to move into a vacant column and then move it. In addition, a module is needed to display the tableaux on the screen so the progress of play can be observed.

Most of the modules shown in the hierarchy diagram will become subroutines in the program. Only two, the dealing of each hand and the determination of the end of the game, will be part of the main program. The majority of the main program will consist of subroutine calls to the various modules. **Figure 2.** Flowchart for the main program sequence in Idiot's Delight, Listing 1. Note the similarity between the sequence of instructions described in the flowchart and the description of the actual game presented in the article.



One additional feature that doesn't appear in the hierarchy diagram will be needed—a flag variable that the main program can check after each subroutine runs to determine whether any cards were removed or moved. The flag variable I've used is DF. If it has a value of 1 after returning from a subroutine, a card move was made and the new tableau must be evaluated for possible moves before a new hand can be dealt. If DF has a value of zero, then no card moves were made during execution of the last subroutine and a new hand is in order.

Figure 2 shows the flowchart for the main program in Listing 1. Notice that the flowchart describes what is to be done and the sequence in which the steps are to be taken, but in most cases it does not detail the exact BASIC instructions. Note also the similarity between the flowchart and the game description in the text. Flowcharts can be as general or as detailed as you want to make them. Their importance lies in helping design the program and in helping others understand the design.

Creating Cards

A deck of cards consists of 52 unique items. Just how such items are repre-

sented in a computer program depends on the individual programmer's creativity and desires. A two-dimensional array of four columns (suits) and 13 rows would work as well as a one-dimensional array of 52 elements for Idiot's Delight. The arrays could be string or numeric. In the latter case, numeric values would have to be assigned to the jack, queen, king, and ace.

I've used a one-dimensional array, and the initial card deck, CD(1)-CD(52), is set up with 52 unique values by assigning the value of the respective subscript to each particular element— CD(1) = 1, CD(33) = 33, and CD(52) = 52,for example. **Listing 2** is a simple FOR. . .NEXT loop that handles this task. The first 13 elements are spades, elements 14–26 are hearts, 27–39 are clubs, and 40–52 are diamonds. The first element in each set is the ace, and the last is the king.

I chose to use numeric codes for values assigned to the shuffled-deck array, SD(1)-SD(52). The rightmost digit in each element is 1, 2, 3, or 4 and is assigned on the basis of which group of 13 the card came from. For instance, if the card selected for SD(11) comes from CD(39), then the rightmost digit in SD(11) will be 3 (corresponding to

Listing 1. Main program sequence of Idiot's Delight. Note that most of the instructions are subroutine calls. The flag variable DF is set to 1 within a subroutine if a card move is made. The main program checks the value of DF after the subroutine is completed to determine whether to proceed or cycle back and repeat the tableau-evaluation process.

> 1 REM FOUR CARD SOLITAIRE PROGRAM BY DAN BISHOP / CUSTOM COMP 2 REM 3 REM REM **** VARIABLES USED 4 GN-GAMES COMPLETED 5 REM CN-CARDS LEFT, ALL GAMES 6 REM BN-BEST GAME CARD COUNT 7 REM 8 REM GW-GAMES WON 9 CR-CARDS REMOVED REM 10 CT-CARDS LEFT ON TABLE REM CD-CARDS DEALT REM 11 HD-HAND NUMBER REM 12 CD()-UNSHUFFLED DECK 13 REM SD()-SHUFFLED DECK PD()-TABLEAU ARRAY 14 REM 15 REM 16 REM PE()-REARRANGED TABLEAU ARRAY FOR DISPLAY 17 REM DF-FLAG FOR CARD MVMNT 18 REM 19 REM I, J, K, KK-LOOP COUNTERS 2Ø REM & SUBSCRIPTS 95 REM 96 REM ************** 97 MAIN PROGRAM SEQUENCE REM 98 REM ****** 99 REM 100 DIM CD(52), SD(52), PD(13,4), PE(13,4) INITIALIZE MULTIGAME VARIABLES 109 REM 110 GN = \emptyset :CN = \emptyset :BN = 52:GW = \emptyset 119 REM CREATE NEW DECK GOSUB 1050 120 REM SHUFFLE DECK 129 130 GOSUB 1100 REM INITIALIZE COUNTERS 139 140 CD = \emptyset :CR = \emptyset :CT = \emptyset :HD = \emptyset FRM ZERO TABLEAU ARRAY FOR I = \emptyset TO 13: FOR J = 1 TO 4:PD(I,J) 149 150 = Ø: NEXT J,I REM SETUP VIDEO DISPLAY 159 GOSUB 900 160 199 REM PLAY NEXT HAND (HD) 200 HD = HD + 12Ø9 REM DEAL FOUR CARDS FOR J = 1 TO 4 210 220 CD = CD + 1230 PD(HD,J) = SD(CD) $24\emptyset PD(\emptyset,J) = PD(\emptyset,J) + 1$ 250 NEXT J 260 CT = CT + 4269 REM DISPLAY TABLEAU 27Ø GOSUB 935 278 REM CHECK FOR COMMON SUIT REM AND REMOVE LOWEST CARD 279 280 DF = 0: GOSUB 2000 IF DF = \emptyset THEN 33 \emptyset 290 REM DISPLAY TABLEAU 299 300 GOSUB 935 308 REM CHECK FOR VACANT STACK 3Ø9 REM MOVE CARD IF VACANT GOSUB 3000 310 REM IF ANY CARDS MOVED, 318 REPEAT CYCLE 319 REM **GOTO 280** 320 IF ANY CARDS LEFT, 328 REM 329 DEAL ANOTHER HAND REM 330 IF HD < 13 THEN 200 REM UPDATE MULTIGAME COUNTERS 339 340 GN = GN + 1:CN = CN + CTIF CT < BN THEN BN = CT 35Ø IF CT = 4 THEN GW = GW +360 REM CYCLE FOR ANOTHER GAME 369 **GOTO** 12Ø 370 LEAVE LINE 370 OUT IF 371 REM YOU WANT ONLY ONE GAME 372 REM 380 END



OR TOLL-FREE OUTSIDE OHIO

0-272-16

1-80

→ UP TO 66% OFF ← ¬									
On Computer Products									
TOP QUALITY APPLE COMPATIBLE									
	DISK DRIVES								
Super 5 Direct	Slin	m D	rive			\$185			
AP-100-A Two AP-100-C Slim	Lin	one le (A	(Alps Mechanism)	•••	••••				
AP-100-C Slim Line (Alps Mechanism)									
NEW Super 5 Direct Slim Drive for Apple //c \$195									
P	List rice P	Our		List rice F			List Price P		
HARDWARE FOR APP	LE		PERSONAL COMPUTER PR			TRANSTAR			
Z-80 Card for Apple II, II+, and //e	\$ 79 185	\$ 42 69	Appli Card 6MHz 64K Memory (Apple II, //e)	\$375	\$ 279	T315 Color Printer MONITORS	\$599 \$	449	
Cooling Fan with Two Outlets and Surge Protection	69	35	PRACTICAL PERIPHERALS 16K Microbulfer II (Specify printer)	199	149	AMDEK			
High Quality Joystick with Fire Button for (Specify II · or //e) Switching Power Supply (Direct	49	29	32K Microbuffer II (Specify printer) GraphiCard (with 6' parallel cable) Pro Clock	219 99 159	169 79 129	V300 Green (12" Hi/Res) V300A Amber (12" Hi/Res) Color 300 (13" Lo Res Composite		139 155 279	
Plug in to II+) Computer Case Similar to Apple II-		64 59	QUADRAM eRAM 80-80 Col., 64K for Apple //			NEC JB 1201MA 12" Hi Res Green JB 1205 12" Hi Res Amber	179 210		
Replacement Keyboard Computer Case with Built-in	159	69	SWEET MICRO SYSTEMS Mockingboard A (Stereo Music)	124	92	TAXAN 12" Hi Res Amber			
Numeric Keypad RF Modulator	329 49	129 19	Mockingboard B (Speech Chip) Mockingboard C (A · B)	124 219	92 155	12" Hi Res Amber 12" Hi Res Green	180 170		
Power Strip with Surge Protection and 6 Outlets	59	20	TG PRODUCTS			MODEMS			
ADVANCED LOGIC SYSTEMS		289	Select a Port for II, //e TITAN SYSTEMS (SATURN SY	49 /STE	39	HAYES Smartmodern 300	289		
Business Card w/ T-Maker	499	369	64K Ram Card for II & //e 128K Ram Card for II & //e		169	Smartmodem 1200 Micromodem e with Smartcomr	699 n I 329	469 239	
Z Engine (Universal Z-80) Smarterm II (80 Col for II-)	199 179	149 149	128K - 80 Columns for Apple e	399	229 299	NOVATION			
CH PRODUCTS (HAYES PR		CTS)	Accelerator //e (for II, II + and //e) TRACK HOUSE	599	259	J-CAT Apple CAT II		99 199	
Mach II Joystick for Apple II Mach III with Fire Button for II-	49	35 42	Programmable 10-Key Numeric Key for Apple e	/pad 199	149	212 Apple CAT Upgrade 212 Apple CAT System	389 599	229 399	
Paddlestick for II+ Mach II Joystick for Apple // e	49 44	35 38	10-Key Non-Programmable Keypad			PROMETHEUS			
Mach III with Fire Button for e Paddlestick for e	54 44	45 35	(Specify II · or e)	149	119	Promodem 1200 Stand-alone FOR APPLE //c AND	495	379	
CALIFORNIA COMPUTER SYS	STEM	IS	Ultraterm Videoterm 80 Column Board	379 279	269 189	MACINTOSH			
Clock/Calendar 711 Async Serial Interface for	120	95	80 Columns · Soft Switch · Inverse Video	319	239	DISCWASHER Printer Port Adapter for C	130	99	
Printer & Modem CHALKBOARD	135	99	Visicalc Preboot Apple Writer II Preboot	49 24	45	KENSINGTON Maccessories: Starter Pack	90	69	
Power Pad for II, II- and //e	99	79	Ultraterm Visicalc Preboot	69	54	Maccessories: Portable Modem MEGAHAUS	140		
Starter Kit DIGITAL RESEARCH	49	39	Ultraterm Applewriter Preboot	29	24	MegaFiler	195		
Gold Card CP/M 64K Gold Card CP/M 192K	495 775	269 469	PRINTERS			MegaMerge MICROSOFT	125	99	
INTERACTIVE STRUCTURES			BROTHER HR-15P		449	Chart for Mac Multiplan for Mac	125 195	89 135	
Pkaso Card, Universal Shuffle Buffer Par/Par (32K)	175 349	135 289	HR-25P EPSON	995	719	MITSUBA Super 5 Direct Slim Drive for c	369	195	
KENSINGTON MICROWARE			All Printer Models MANNESMAN TALLY	C	ALL	PROMETHEUS Promodem 1200 w Mac Pac for			
System Saver Fan KOALA TECHNOLOGIES	89	69	Spirit 80	399	269	Macintosh		389	
Koala Pad with Micro Illustrator	124	75		798 1,098	589 739	Promodem 1200 w Cable for c SWEET MICRO SYSTEMS	509	379	
Muppet Learning Keys w Software for //e & //c	79	55	NEC HOME ELECTRONICS 15LQ P Letter Quality		549	Mockingboard D for c *We keep on top of all the ne	229 w prod	169 ucts	
MICROSOFT SoftCard Premium System for II+	695	529	PC 8027 Dot Matrix OKIDATA		419	coming out for Apple //c and Give us a call if you don't see wh	Macint	osh. 📕	
Premium SoftCard //e	395	289	All Printer Models	C	ALL	DISKETTES & DISK	- you n		
Ram Card MICROTEK	100	79	RITEMAN Riteman Plus (120 CPS)	399	289	HOLDERS			
Dumpling-GX 64K Ram Card	89 199	79 159	SILVER REED EXP 400 Letter Quality 13 CPS	399	289	MediaMate (Holds 50 51,"	4.95 \$1		
128K Ram Card Magnum-80 80 Col Card for II-	299 199	229 159	EXP-500 Letter Quality 16 CPS EXP-550 Letter Quality 19 CPS	549 649	359 459	MediaMate (Holds 50 31-"			
Magnum 80me (80 Col, 64K) for //e		119	STAR MICRONICS Gemini 10X	399	269	MAXELL	4.95 14		
MPC PERIPHERALS 64K Ram Card · 80 Cols for //e	289	149	Gemini 15X	549 849	399	SS DD Box of 10 3 VERBATIM	8.70 1	9.00	
ORANGE MICRO			Radix 10 Near Letter Quality Radix 15 Near Letter Quality	995	549 759			9.95	
Grappler + Buffered Grappler + (16K buffer)	175 239	119 169	Powertype Letter Quality (18 CPS)	499	379	Apple) 3	9.95 29	9.95	
						Lisk Drive riead Cleaning Kit	0.90 1	0.73	

Call for most recent LOW LOW prices! To order or for FREE catalog, phone 312-355-9726

If you don't see what you need, call us ... we probably have it.

We accept check, money order, VISA, Mastercard, or American Express (include # and expiration date). Our prices reflect a 2% cash discount. Please add 2% for credit card purchase. \$2.50 shipping & handling in continental U.S. (Alaska, Hawaii and foreign add \$5.00 for orders under \$100, 5% for orders over \$100). Illinois residents add 6.25% sales tax. Personal and company checks allow 2 weeks to clear. School purchase orders accepted. Prices subject to change without notice. **Dealer inquiries invited**. If in the Chicago area, we invite you to visit our retail showroom, located at 24 W 500 Maple Ave., Naperville.



seque are s	ng 2. Subroutine that creates a ential deck of cards. Values 1–13 pades, 14–26 are hearts, 27–39 lubs, and 40–52 are diamonds.
1044 1045 1046 1047 1048 1049 1050 1055 1060 1065	REM ************************************

PPLESOFT

The

clubs), because the value 39, from CD(39), belongs in the third group of 13 cards (27-39). The appropriate digit can be determined by dividing the integer value of the card number from CD by 13.1 and adding 1 to the result. For instance, INT(CD(II)/13.1) + 1 would yield element II from the CD() array. Take any number between 1 and 52, insert it into this expression in place of CD(II), and you'll get values ranging between 1 and 4.

The leftmost digit(s) in each element in the shuffled-deck array represent the value of the card, ranging from 2 to 14. Since Idiot's Delight treats aces as high, any value of 1 is changed by the program to 14 so card-value comparisons can be straightforward.

In order to come up with four sets of figures ranging from 2 to 14, the program performs a *modulo* (remainder) function on the original card-deck values that ranged from 1 to 52. With the modulo function, only the remainder from a division operation is retained. For example, 7 divided by 5 is 1 with a remainder of 2, expressed in modulo arithmetic as 7 MODULO 5 = 2. Some BASICs have this function built in, but Applesoft does not.

To create a modulo function in Applesoft, you first divide the argument by the divisor, yielding a decimal value—for example, 7/5 = 1.400. Next, perform the division a second time, but take the integer value of the result: INT(7/5) = 1. Now subtract the second result from the first, multiply this value by the divisor, and apply the integer function to the result. That is, INT((1.400 - 1)*5) = 2 or INT((7/5 - INT(7/5))*5) = 2. For your deck of cards, where the divisor must be 13

VISA

and the card value is represented by CD(II), the expression to use is INT ((CD(II)/13 - INT(CD(II)/13))*13). This results in values between 0 and 12, as long as the values for CD(II) lie between 1 and 52.

We are almost to the range (2-14) that we need. By simply adding 2 to the result of the modulo calculation, the range changes to 2-14. Then, since we want the shuffled deck to carry this value to the left of the single digit representing the card's suit, the result is multiplied by 10, giving values from 20 to 140, and the digit for the suit is added on. So, 21 is a two of spades, 22 a two of hearts, 23 a two of clubs, 24 a two of diamonds, 124 a queen of diamonds, and 143 an ace of clubs.

Shuffling the Deck

So much for converting a number into a code to represent card value and suit. What about shuffling? We could devise an algorithm that simulates the actual shuffling of a deck by dividing the initial array into two parts, then merging them together again by alternating elements from each half. But there is a more efficient way to randomize the cards with the computer, and with an end result that is more random.

First, choose a random number between 1 and 52 using the RND function built into Applesoft BASIC: II = INT(RND(1)*52+1). Next, check the corresponding element in the initial card deck, CD(II), to see if that element has been chosen yet. Since the same card cannot be used more than once, the program must keep track of which cards have been pulled out. You do this by setting CD(II) equal to zero when element CD(II) is selected. Then, as soon as a random number. II, has been generated, the value of CD(II) is checked. If it isn't zero, then that card value can be transferred to the SD() array at element position I. CD(II) is then set to zero. Since there is no relation between II, the random number used to select a card from the CD() array, and I, the sequentially determined subscript for the SD() array, the cards are "stacked" into the SD() array quite randomly.

Now, if a random number, II, is generated and the value for CD(II) is zero, card CD(II) has already been used. In Circle 29 on Reader Service Card.



Recommendations from friends and relatives, no matter how good their intentions, are not enough when you're selecting a college.

With the cost of a college education continuing to rise, you can't afford to get off to a bad start. Now, you can get objective information to help you make this important decision . . . in your home!

For only \$29.95 you can get the Bell & Howell College Search program. It's software for your Apple computer that guides you through seven important decision-making variables, and provides you with valuable decision-making information every step of the way.

The program begins with a series of questions that determine what you're looking for in a particular college. What you'd like to study, affiliation and size, how much you plan to spend, size of the community and more. That information is then applied to each school contained in the College Search, and lists the colleges and universities that closely match your requirements. You can also see how other colleges not listed compare to your set of criteria by accessing them separately. After completing the search, you can make plans to visit and investigate more closely those schools you have chosen.

To order the College Search disks of your choice, fill out the order form below and send it with your credit card number and its expiration date or a check to: Deb Phillips, Bell & Howell Micro Photo Division, Publication Products, Old Mansfield Road, Wooster, OH 44691-9050. Or order by phone for immediate response by calling: 1-800-321-9881. In Ohio call 1-216-264-6666.

Region 1 Pacific & Mountain States AK, AZ, CA, CO, HI, ID, MT, NV, NM, OR, UT, WA, WY	Region 4 South Central States AL, AR, KY, LA, MS, OK, TN, TX	Region 5 South Atlantic States DE, D.C., FL, GA, MD, NC, SC, VA, WV
Region 2 North Central States IA, KS, MN, MO, NE, ND, SD	Belle Howell	Region 6 Middle Atlantic States NJ, NY, PA
Region 3 Great Lakes States IL, IN, MI, OH, WI	MICRO PHOTO DIVISION PUBLICATION PRODUCTS	Region 7 New England States CT. ME. MA, NH, RI, VT
Contact: Deb Phillips, Bell & Howell Products, Old Mansfield Road, Woo 1-800-321-9881. In Ohio call 1-216-	ster, OH 44691-9050. Or call	COLLEGE MANAGE AND AND AND AND AND AND AND AND AND AND
Yes, I would like to order computer disk(s) at \$29.95 each		
(Specify Regions desired: 1	234567)	
Name		
Street Address		
City	State	ZIP
Telephone ()		
To charge this purchase to your VIS	A or MasterCard account, simply fill	out this section.
Circle one: MasterCard Card Nu	mber:	
VISA Expiratio	n Date:	

Apple Iles & IICs Hayes Smart 300 IIC 239 95 Hayes Smart 1200 449,85 Hayes Micro IIE wisc 223 95 Disks Surge / Fans COC Disks Swid (10) 16 95 CDC Disks Swid (10) 16 95 COC Disks Swid (10) 16 95 CDC Disks Swid (10) 16 95 COC Disks Swid (10) 16 95 CDC Disks Swid (10) 16 95 COC Disks Swid (10) 17 95 Curtis Damona 34 95 Curtis Damona 34 95 Curtis Damona 34 95 Kensangton Sys Sau 64 95 Joy Sticke CH Hayes Mach 3 s 39 95 Kraft 39 95 Kraft 99 95 Koals Graphics Pad 79 95 166 50,95 Grappier - RS22 89 95 PRINTEF 66 50,95 Citizen MSP 10 - 60 359 95 Citzen MSP 15 166 50,95 Citzen MSP 25 200 62,93 95 50 mage 97 95 160 50,95 Epson RX 80 FENT 319 95 50 mage 74 80 229 95 50 mage 74 80 23 95 50 mage 74 80 51 96<	Prometheus, Pro 120 Zoom Micro III e + wi ARDS & ACCESSORIES Microsoft Z80 Soft 2 w64k Premium Pack IIe Promum IIe wid bas Street ECHO + Cricket IIc Titan Acceliorator 64k Ram Neptune 128k + 80 Neptune 128k + 80 Neptune 128k + 80 Neptune 128k + 80 Neptune 128k + 80 Reptune 128k + 80 Reptune 128k + 80 Cudaram 64k Fazer p Quadram 128k Fazer p Quadram 54k Fazer p Quadram 54k Fazer p Quadram 128k Fazer p Quadram 54k Fazer p Quadram 128k Fazer p Quadram 54k Faze	CALL 4 CALL 4		FTWARE F 79.95 54.95 74.95 74.95 74.95 74.95 74.95 74.95 74.95 74.95 74.95 74.95 74.95 74.95 74.95 114 95 69 95 114 95 69 95 119 95 27.95 29.95 29.95 29.95 29.95 29.95 29.95 29.95 24.95 24.95 24.95 24.95 34.95 34.95 54.95 54.95 54.95 54.95 54.95 55 19.95 527.95 24.95 34.95 34.95 34.95 34.95 34.95 34.95 34.95 34.95 34.95 34.95 34.95 34.95 34.95 34.95 34.95 34.95 34.95 34.95 34.95 35.95 34.95 34.95 34.95 34.95 34.95 34.95 34.95 35.95 35.95 35.95 35.95 35.95 35.95 35.95 35.95 35.95 35.95 35.95 35.95 35.95 35.95 35.95 35.95 35.95 35.95 35.95 35.95 35.95 35.95 35.95 35.95 35.95 35.95 35.95 35.95 35.95 35.95 35.95 35.95 35.95 35.95 35.95 35.95 35.95 35.95 35.95 35.95 35.95 35.95 35.95 35.95 35.95 35.95 35.95 35.95 35.95 35.95 35.95 35.95 35.95 35.95 35.95 35.95 35.95 35.95 35.95 35.95 35.95 35.95 35.95 35.95 35.95 35.95 35.95 35.95 35.95 35.95 35.95 35.95 35.95 35.95 35.95 35.95 35.95 35.95 35.95 35.95 35.95 35.95 35.95 35.95 35.95 35.95 35.95 35.95 35.95 35.95 35.95 35.95 35.95 35.95 35.95 35.95 35.95 35.95 35.95 35.95 35.95 35.95 35.95 35.95 35.95 35.95 35.95 35.95 35.95 35.95 35.95 35.95 35.95 35.95 35.95 35.95 35.95 35.95 35.95 35.95 35.95 35.95 35.95 35.95 35.95 35.95 35.95 35.95 35.95 35.95 35.95 35.95 35.95 35.95 35.95 35.95 35.95 35.95 35.95 35.95 35.95 35.95 35.95 35.95 35.95 35.95 35.95 35.95 35.95 35.95 35.95 35.95 35.95 35.95 35.95 35.95 35.95 35.95 35.95 35.95 35.95 35.95 35.95 35.95 35.95 35.95 35.95 35.95 35.95 35.95 35.95 35.95 35.95 35.95 35.95 35.95 35.95 35.95 35.95 35.95 35.95 35.95 35.9535.95 3	EOR IIo, IIC Micro Cockbook Microsoft I Tutor 2 Microsoft I Tutor 2 Microsoft T Tutor 3 Microsoft Tutor 2 Microsoft Tutor 2 Microsoft Tutor 2 Microsoft Tutor 2 Parsonai Net W Painettal Pessident's Choice Print Shop GL Robit Ocessy Rocky's Boot Run for S Sargon II Seastalker Sergent's Star S deways Simon Sch T Tutor 3 Soo Fight Songwriter Scroter Speed Reader II Spelicopter	54.95 27.95 29.95 34.95 34.95 27.95 34.95 27.95 34.95 27.95 34.95 27.95 34.95 27.95 34.95 27.95 34.95 24.95 24.95	into a coded value that depicts baccard value (2-14) and suit value (1-
Apple Iles & Ilcs Hayes Smart 300 IIc 23935 Hayes Smart 1200 443,95 Hayes Micro IIe wisc 22395 PERIPHERAL CI 100 ALS 2 Engine 2 2 15995 Disks 'Surge 'Fans COD Disks skidd (10) 1695 CDC Disks skidd (10) 1695 CDC Disks skidd (10) 1695 CDC Disks skidd (10) 2155 CDC Disks skidd (10) 1595 Curits Darkinson 3495 Curits Darkinson 3495 Curits Darkinson 3495 Straft 3995 Kensington Sys Sau 6495 3995 CH Hayes Mach 3s 3995 Straft 3995 Fingerprint 9935 Straft 9935 Grappler + RS22 8995 Straft 3995 Citizen MSP 10 160 35995 Sportex 3995 Citizen MSP 10 160 35995 Sportex Sportex Citzen MSP 10 160 35995 Sportex 3995 Citzen MSP 10 160 35995 Sportex R80 23935	IODEMS Prometheus Pro 120 Prometheus Pro 120 Prometheus Pro 120 Zoom Micro IIE + wit ARDS & ACCESSORIES Microsoft Z80 Soft 2 wi64k Premium Pack IIE Promium IIE wid bas Street ECHO + Cricket IIC Titan Accellorator 64k Ram 128k Ra	279 95 269 95 269 95 39 95 139 95 299 95 139 95 249 95 139 95 249 95 199 95 249 95 199 95 299 95 199 95 299 95 199 95 299 95 199 95 599 95 50 5	Multipian DOS Net Worth PFS File PFS Ropot PFS Graph PFS Graph PFS Access TK Sover Turbo Pascai Turbo Tolo Turbo Tolo Access Pkg Zoom Graphics Home * Educational Entertainment Alorabet Zoo Amazon Aerobics Amazon Aerobics Amazon Aerobics Amazon Beyond Castle Wolf Bruce Lee Cat Graphics Champ Loog Runner Cassmain Chon Iter Comp Graphic Sys Computer SAT Crosswork Magic	79.95 54.95 74.95 74.95 74.95 74.95 74.95 74.95 179 95 39.95 24.95 24.95 27.95 29.95 19 95 27.95 29.95 29.95 29.95 29.95 29.95 29.95 29.95 29.95 24.95 24.95 24.95 24.95 24.95 24.95 24.95 24.95 24.95 24.95 24.95 24.95 24.95 24.95 24.95 24.95 24.95 24.95 24.95 24.95 24.95 24.95 24.95 24.95 24.95 24.95 24.95 24.95 24.95 24.95 24.95 24.95 24.95 24.95 24.95 24.95 24.95 24.95 25.95 27.95 27.95 27.95 27.95 27.95 27.95 27.95 27.95 27.95 27.95 27.95 27.95 27.95 27.95 27.95 27.95 27.95 27.95 27.95 27.95 27.95 27.95 27.95 27.95 27.95 27.95 27.95 27.95 27.95 27.95 27.95 27.95 27.95 27.95 27.95 27.95 27.95 27.95 27.95 27.95 27.95 27.95 27.95 27.95 27.95 27.95 27.95 27.95 27.95 27.95 27.95 27.95 27.95 27.95 27.95 27.95 27.95 27.95 27.95 27.95 27.95 27.95 27.95 27.95 27.95 27.95 27.95 27.95 27.95 27.95 27.95 27.95 27.95 27.95 27.95 27.95 27.95 27.95 27.95 27.95 27.95 27.95 27.95 27.95 27.95 27.95 27.95 27.95 27.95 27.95 27.95 27.95 27.95 27.95 27.95 27.95 27.95 27.95 27.95 27.95 27.95 27.95 27.95 27.95 27.95 27.95 27.95 27.95 27.95 27.95 27.95 27.95 27.95 27.95 27.95 27.95 27.95 27.95 27.95 27.95 27.95 27.95 27.95 27.95 27.95 27.95 27.95 27.95 27.95 27.95 27.95 27.95 27.95 27.95 27.95 27.95 27.95 27.95 27.95 27.95 27.95 27.95 27.95 27.95 27.95 27.95 27.95 27.95 27.95 27.95 27.95 27.95 27.95 27.95 27.95 27.95 27.95 27.95 27.95 27.95 27.95 27.95 27.95 27.95 27.95 27.95 27.95 27.95 27.95 27.95 27.95 27.95 27.95 27.95 27.95 27.95 27.95 27.95 27.95 27.95 27.95 27.95 27.95 27.95 27.95 27.95 27.9527.95 27.9527.95127.95127.951	Micro Cookbook Microsoft T Tutor 2 Minonaire Mind Prober Mind Man Moptown Parade Muppet Learning Murder by Dozen NATO Comm Night Prinball Obective Kursk Paper Graphics 1.2 (6 Personai: Net W Planettal President's Choice Print Shop GL Robit Obecsy Robit Sob Print Shop GL Robit Obecsy Robit Sob Print Shop GL Robit Obecsy Robit Sob Sargon Hi Seastalker Serpent is Star S deways Simon Sch T Tutor 3 Sob Fight Songwrier Screer Screer	19 95 34.95 34.95 34.95 27.95 24.95 24.95 24.95 24.95 24.95 27.95 34.95 34.95 34.95 34.95 34.95 34.95 34.95 34.95 34.95 34.95 27.95 34.95 27.95 34.95 27.95 34.95 27.95 34.95 27.95	NUMBER 11 BETWEEN 1 AND 52 HAS NOT 7 VET BEEN USED VET BEEN USED CONVERT VALUE IN CORT VALUE IN CORT VALUE SAVE IN SD (1) SAVE IN SD (1) SAVE IN SD (1) MCREMENT LOOP COUNTER 1 - 1 + 1 NO 1 - 32 2 2 2 2 2 2 2 2 2 2 2 2 2
Hayes Smart 300 lic 23935 Hayes Smart 1200 449,55 Hayes Smart 1200 22935 PERIPHERAL C/ A49,55 ALS Z Engine 2 2 15995 Disks 'Surge 'Frans CDC Disks diskd (10) 1635 CDC Disks diskd (10) 2195 Curlis Eneraid 4435 EPD EC 2 48,95 449,95 Curlis Eneraid 4435 EPD EC 2 48,95 449,95 449,95 449,95 Joy Sticks COL Disks diskd (10) 2195 50,07 449,95 449,95 449,95 449,95 50,07 449,95 51,60 399,55 50,07 44,95 449,95 50,07 44,95 449,95 50,07 44,95 449,95 50,07 449,95 50,07 50,95 50,07,27 50,99,95 50,07,27 50,99,95 50,07,29,97,97 519,95 50,07,29,97,97 519,95 50,07,29,97,97 519,95 50,07,29,97 519,95 50,07,29,97 519,95 50,07,29,97,29,97 519,95 50,07,29,97 519,95 50,07,29,97<	Prometheus Pro 120 Prometheus Pro 120 Zoom Micro III et + wi ARDS & ACCESSORIES Microsoft Z80 Soft 2 wi54k Premum Pack IIE Promum III e wid bas Street ECHO + Cricket IIC Titan Accellorator 64k Ram 128k Ram Neptune 64k - 80 Neptune 128k + 80 Neptune 128k + 80 Neptune 128k + 80 Neptune 128k + 80 Reptune 128k + 80 Reptune 128k - 80 Reptune 128k - 80 Capper wi54k Grapper wi54k Guadram 64k Fazer J Ouadram 128k Fazer S Stron FX 100 Epson FX 100 Gemini Deta SD 10 Gemini Pada SR 10 Okidata 92 Okidata 92 Okidata 92	DA 339.95 /sc 169.95 269.95 99.95 139.95 139.95 139.95 139.95 139.95 269.95 269.95 269.95 299.95 299.95 199.95 299.95 299.95 199.95 299.95 299.95 299.95 299.95 599.95	PFS File PFS Report PFS Graph PFS Graph PFS Graph PFS Access Turbo Pasca Turbo Tool Turbo Tutonal Tax Advantage Viscale PKg Zoom Graphos Home * Educational Entertainment Alprabet Zoo Amazon Arabde B Camp Aracte B Camp Aracte B Camp Aracte B Camp Aracte B Camp Coolins Barron Beyond Casle Wolf Bruce Lee Cat Graphics Champ Loog Runner Cassmate Chopiliter Cassmate Chopiliter Comp Graphic Sys Combuter SAT Conservice Kangic	74.95 74.95 74.95 179 95 39.95 39.95 39.95 39.95 39.95 69 95 19 95 27.95 29.95 29.95 29.95 29.95 29.95 29.95 29.95 24.95 24.95 24.95 24.95 24.95 24.95 24.95	Milonaire Mind Prober Mint Man Moptown Parade Mupper Learning Murder by Dozen NATO Comm Nath Prinball Opective Kursk Paper Graphics 1.2 (re Personai: Net W Planettall Persident's Choice Print Shop GL Robit Odessy Rocky's Boot Run for S Sargon III Seastalker Sorgent II Seastalker Sorgen III Seastalker Sorgen III Seastalker Sorgen III Seastalker Sorgen III Seastalker Sorgen III Seastalker Sorgen III Seastalker Sorgen III Seastalker Sorgen III Seastalker Sorgen III Songwitter Sorgen III	34.95 34.95 19.95 49.95 24.95 24.95 24.95 24.95 24.95 29.95 29.95 34.95 34.95 34.95 34.95 27.95 34.95 27.95 34.95 27.95 34.95 27.95 34.95 24.95 24.95 24.95 24.95 24.95 24.95	CONVERT VALUE T CONVERT VALUE IN CONVERT VALUE IN CONVERT VALUE IN CONVERT CODVENT SAVE IN SD (11) SET CD (11)+0 INCREMENT LOOP COUNTER 1 - 1 + 1 NO 1 - 32 P
Hayes Smart 1200 Hayes Smart 1200 PERIPHERAL C/ ALS Z Engine 2.2 Diska Single ? Fans CDC Disks skild (10) CDC Disks skild (10)	Prometheus Pro 120 Zoom Micro III e + wi ARDS & ACCESSORIES Microsoft Z80 Soft 2 w64k Premium Pack IIe Promum IIIe wid bas Street ECHO + Cricket IIc Titan Acceliorator 64k Ram Neptune 128k + 80 Neptune 128k + 80 Neptune 128k + 80 Neptune 128k + 80 Neptune 128k + 80 Reptune 128k + 80 Reptune 128k + 80 Cudaram 64k Fazer p Quadram 128k Fazer p Quadram 54k Fazer p Quadram 128k Fazer p Quadram 128k Fazer p Quadram 54k Fazer p Quadram 128k Fazer p Quadram 54k Faz	DA 339.95 /sc 169.95 269.95 99.95 139.95 139.95 139.95 139.95 139.95 269.95 269.95 269.95 299.95 299.95 199.95 299.95 299.95 199.95 299.95 299.95 299.95 299.95 599.95	PFS Graph PFS Access 1K Sover Turbo Pasca Turbo Tolo Turbo Tutonal Tax Advantage Visicale Pkg Zoom Graphos Home * Educational Entertainment Almabet Zoo Armaton Beyond Casile Wolf Bruce Lee Casilina Comp Graphic System Armaton Armaton Beyond Casile Wolf Bruce Lee Casilina Comp Graphic System Armaton Armaton Beyond Casile Wolf Bruce Lee Casilina Comp Graphic System Armaton Armaton Beyond Casile Wolf Bruce Lee Casilina Comp Graphic System Armaton Armaton Armaton Beyond Casile Wolf Bruce Lee Casilina Comp Graphic System Armaton Arma	74.95 179 95 179 95 39.95 24.95 24.95 69 95 79 95 27.95 29.95 29.95 29.95 29.95 29.95 29.95 29.95 29.95 29.95 29.95 29.95 29.95 29.95 29.95 29.95 24.95 24.95 24.95 24.95 24.95	Mint Man Moptown Parade Mupder Learning Murder by Dozen NATO Comm Nart Pinbali Obective Kursk Paper Graphos 1.2 (e Personal Net W Planettal President's Choice Print Shop GL Robot Coessy Rock y's Boot Run for S Sargon H Seastalker Serpent's Star Serpent's Star Serpent's Star Soo Ergint Soogwriter Screever Speed Reador II	19 95 27,95 49,95 24,95 24,95 24,95 24,95 24,95 24,95 27,95 34,95 27,95 27,95 34,95 27,95 34,95 27,95 34,95 27,95 34,95 27,95 34,95 27	CONVERT VALUE T CONVERT VALUE IN CONVERT VALUE IN CONVERT VALUE IN CONVERT CODVENT SAVE IN SD (11) SET CD (11)+0 INCREMENT LOOP COUNTER 1 - 1 + 1 NO 1 - 32 P
PERIPHERAL C/ ALS Z Engine 2 2 15995 Disks 'Surge 'Fans COD Disks studi (10) 1695 CDC Disks dsvid (10) 2195 Curtis Dankond 3495 Curtis Dankond 3495 Curtis Dankond 3495 Curtis Enerald 4495 EPD EC 2 44.95 Kernsngton Sys Sav 6495 Joy Sticks 7995 CH Hayes Mach 3s 3995 Kraft 3995 GRAPHIC INTE 7995 Grapher + 109.95 Strappler + 109.95 Chitzen MSP 10 160 Storen MSP 10 109.95 Curzen MSP 10 100.95 Curzen MSP 10 100.95 Curzen MSP 10 109.95 Curzen MSP 10 100.95 Curzen MSP 10 109.95 Storen MSP 10 10	ARDS & ACCESSORIES Microsoft 280 Soft 2 wi54k Premum Pack Ile Promum Ile wid bas Street ECHO + Cricket lic Titan Accellorator 64k Ram 128k Ram Neptune 64k - 80 Neptune 128k + 80 Neptune 128k + 80 Neptune 128k + 80 Reptune 128k + 80 Reptune 128k + 80 Reptune 128k - 80 ERFACES & BUFFERS Grapper wi54k Guadram 64k Fazer p Ouadram 128k Fazer p Ouadram 128k Fazer p Ouadram 128k Fazer p Ouadram 54k - 80 Con MATRIX Epson FX 100 Gernin Erad 3 ST 10 Okidata 92 Okidata 92 Okidata 92	279 95 269 95 39 339.95 99 95 139 95 249 95 199 95 299.95 299.95 799 95 799 95 799 95 799 95 799 95 799 95 799 95 799 95 599.95 599.95 599.95 599.95 599.95 599.95 599.95 599.95 599.95	TK Sover Turbo Pascai Turbo Tool Turbo Tool Turbo Tufonal Tax Advartage Viscalc PKg Zoom Graphos Home * Educational Entertainment Aloraber Zoo Amazon Aerobics Amazon Aerobics Apple Logo Arcade B Camp. Aztec Barron Beyond Castle Wolf Bruce Lee Cat Graphics Champ Loge Rinner Cassmate Champ Loge Rinner Cassmate Comp Graphic Sys Computer SAT Crosswork Magic	179 95 39.95 24.95 49.95 114 95 69 95 19 95 27.95 29.95 19 95 29.95 19 95 29.95 19 95 24.95 24.95 24.95 24.95 24.95 24.95	Muppet Learning Murder by Dozen NATO Comm Ngrt Pinbali Oboctive Kursk Paper Graphices 1.2 (6 Personai Net W Planettal President's Choice Print Shop GL Robit Obeessy Robit / Seessy Robit	49,95 24,95 24,95 29,95 39,95 54,95 29,95 34,95 29,95 34,95 34,95 34,95 34,95 27,95 34,95 24,95 24,95 24,95 24,95 27,95 34,95 24,95	CONVERT VALUE T CONVERT VALUE IN CONVERT VALUE IN CONVERT VALUE IN CONVERT CODVENT SAVE IN SD (11) SET CD (11)+0 INCREMENT LOOP COUNTER 1 - 1 + 1 NO 1 - 32 P
LLS Z Engine 2 2 15995 Jisks * Surge * Fans CDC Disks styld (10) 1695 CDC Disks styld (10) 1695 1695 Curlis Damiona 3495 1695 Curlis Damiona 3495 1695 Curlis Damiona 3495 1695 Curlis Prevaid 4495 1995 EPD EC 2 48,95 1995 Ch Hayes Mach 3s 3995 144,95 Kraft Sandon 3s 3995 166 GRAPHIC INTE 3995 1995 Ingerprint 99,95 1995 Strappler - RS232 8995 109,95 Strappler - RS232 8995 100,95	Microsoft Z80 Soft 2 wi54k Premum Pack Ile Promum Ile wid bas Street ECHO + Cricket lic Titan Accellorator 64k Ram 128k Ram Neptune 64k - 80 Neptune 128k + 80 Neptune 128k + 80 Neptune 128k + 80 Reptune 128k + 80 Reptune 128k - 80 Reptune 128k - 80 Crapper wi54k Grapper wi54k Guadram 64k Fazer p Ouadram 128k Fazer p Ouadram 128k Fazer p Ouadram 54k - 80 Con MATRIX Epson FX 100 Gernin Erad a SR 10 Okidata 92 Okidata 92 Okidata 92 Okidata 92	279 95 269 95 39 935 139 95 139 95 249 95 199 95 299 95 299 95 299 95 199 95 299 95 199 95 199 95 199 95 199 95 599 95 599 95 599 95 369 95 599 95 369 95 599 95 369 95 599 95	Turbo Tool Turbo Tutonal Turbo Tutonal Tax Advantage Viscale Pkg Zoom Graphos Home * Educational Entertainment Alcrabe Zoo Amaron Aerobics Apple Log Arcade B Camp Acade B Camp Acade B Camp Acade B Camp Acade B Camp Acade B Camp Caster Barron Beyond Castle Wolf Bruce Lee Cat Graphics Champ Loge Runner Cost Martine Comp Graphic Sys Computer SAT Consaint Magic	39.95 24.95 49.95 114.95 5 95 27.95 29.95 19.95 29.95 29.95 29.95 29.95 29.95 29.95 24.95 24.95 24.95 24.95 24.95 24.95	NATO Comm Night Pinoali Obective Kursk Paper Graphics 1.2 (s Personal Net W Planettal President's Choice Print Shop GL Robot Odessy Rocky's Boot Run for S Bargon III Seastaliker Sergent's Star Sdeways Simon Sch T futor 3 Sou Fight Songwrier Screer Screer Screer	24.95 24 95 29 95 54.95 54.95 27.95 27.95 34.95 34.95 27.95 34.95 24.95 24.95 24.95 24.95 24.95 24.95 24.95 24.95 29.95 24.95	IN CONVERT VALUE IN CONVERT VALUE SAVE (N SD (11) SAVE (N SD (11) SET CD (11) * 0 INCREMENT LOOP COUNTER I * 1 * 1 NO IS
CDC Disks serid (10) 1635 CDC Disks devid (10) 2195 CDTis Damona 3435 Curtis Damona 3435 Curtis Emeraid 4495 EPD EC 2 48,95 EPD EC 4 44,95 Kensington Sys Savid (10) 3945 CH Hayes Mach 3s 3945 Catta Family Savid (10) 3495 Ch Hayes Mach 3s 3945 Cata Family Savid (10) 3495 Cata Family Savid (10) 3995 Cata Family Savid (10) 3995 Cata Family Savid (10) 3995 Cata Family Savid (10) 39995 Cata Famagewarter 49935	Premum Pack Ile Promum Ile wid bas Street ECHO + Crocket Ilc Titan Accellorator 64k Ram 128k Ram Neptune 128k +80 Neptune 128k +80 Neptune 128k +80 Neptune 128k +80 Neptune 128k +80 Scappier wi54k Grappier wi54k Grappier wi54k Grappier wi54k Guadram 128k Fazer (Sto DOT MATRIX Epson FX 100 Epson JX 80 Color Gernini Deta SD 10 Gernin Rad a ST 10 Okidata 92 Okidata 92 Okidata 92	26995 339,95 9995 13995 15995 15995 289,95 299,95 299,95 1995 299,95 299,95 1995 299,95 1995 299,95 1995 599,95 599,95 599,95 369,95 599,95 599,95 599,95 599,95 599,95 599,95 599,95 599,95 599,95 599,95	Turbo Tutonal Tax Advantage Visicale Pkg Zoom Graphics Home * Educational Entertainment Albrabet Zoo Amazon Aerobics Amazon Aerobics Anple Logo Arcade B Camp Aztec Barron Beyond Castle Wolf Bruce Lee Cat Graphics Champ Looe Runner Cassmain Chopi Iter Cassmain Comp Ifraphic Sys Computer SAT Conservick Magic	49 95 69 95 79 95 27.95 89 95 99 95 99 95 34 95 24 95	Opective Kursk Paper Graphos 1.2 (e Personal Net W Planettal President's Choice Print Shop GL Robot Obcessy Rocky's Boot Run for S Sargon III Sessialker Sorgent II Sessialker Sorgent II Songwriter Songwriter Speed Reador II	29 95 343 34.95 54.95 27.95 29 95 34.95 34.95 34.95 34.95 27.95 34.95 24.95 34.95 24.95 34.95 24.95 34.95 24.95 34.95 24.95 34.95	IN CONVERT VALUE IN CONVERT VALUE SAVE (N SD (11) SAVE (N SD (11) SET CD (11) * 0 INCREMENT LOOP COUNTER I * 1 * 1 NO IS
Curtis Damond 34 95 Curtis Emerald 44 95 Curtis Emerald 44 95 Curtis Emerald 44 95 EPD EC 2 48,95 EPD EC 4 44,95 Kersington Sys Sav 64 95 oy Sticks 39 95 CH Hayes Mach 3s 39 95 Krait 39 95 CG RAPHIC INTE 109,95 ingerprint 99,95 rink-th 169,95 ingerprint 99,95 PEINTEF 109,95 ingerprint 99,95 PEINTEF 109,95 ingerprint 99,95 PEINTEF 109,95 ingerprint 109,95 <td>Street ECHO + Cricket lic Titan Accelorator 64x Ram 128k Ram Neptune 64k + 80 Neptune 128k + 80 Neptune 128k + 80 Neptune 128k + 80 REFACES & BUFFERS Grappier w16k Grappier w16k Grappier w16k Grappier w16k Braonam 64k Fazer j Ouadram 128k Fazer j Stor MATRIX Epson FX 100 Epson JX 80 Color Gemini Deta SD 10 Gemon Pada SS 10 Okidata 92 Okidata 92 Okidata 92</td> <td>9995 13995 24995 15995 29995 29995 29995 19995 19995 19995 5995 3995 59995 36995 50995</td> <td>Viscale Pkg Zoom Graphos Home * Educational Entertainment Alcrabet Zoo Amazon: Aerobics Apple Loga Arcade B Camp Arace Barron Beyond Castle Wolf Bruce Lee Cat Graphics Champ Loge Runner Cassmain Chonf Iter Camp Graphic Sys Computer SAT Conservork Magic</td> <td>69 95 19 95 27.95 29.95 89 95 29.95 34.95 24.95 24.95 24.95 34.95 24.95 34.95 24.95 34.95 54.95</td> <td>Paper Graphics 1.2 (6 Personal: Net W Planettal President's Choice Print Shop GL Robit Odessy Robit Sobesy Robit Sobesy Ro</td> <td>34.95 54.95 27.95 29.95 34.95 19.95 34.95 27.95 24.95 24.95 34.95 34.95 24.95 27.95 34.95 24.95 27.95 24.95 27.95 24.95</td> <td>CARD VALUE / SUIT COOP AND SAVE IN SD (1) YES SAVE IN SD (1) WRAP [1] AROUND TO 1 SET CD (11)*0 AROUND TO 1 INCREMENT LOOP COUNTER 1 + 1 + 1 INCREMENT 1 > 32 NO 15 2</td>	Street ECHO + Cricket lic Titan Accelorator 64x Ram 128k Ram Neptune 64k + 80 Neptune 128k + 80 Neptune 128k + 80 Neptune 128k + 80 REFACES & BUFFERS Grappier w16k Grappier w16k Grappier w16k Grappier w16k Braonam 64k Fazer j Ouadram 128k Fazer j Stor MATRIX Epson FX 100 Epson JX 80 Color Gemini Deta SD 10 Gemon Pada SS 10 Okidata 92 Okidata 92 Okidata 92	9995 13995 24995 15995 29995 29995 29995 19995 19995 19995 5995 3995 59995 36995 50995	Viscale Pkg Zoom Graphos Home * Educational Entertainment Alcrabet Zoo Amazon: Aerobics Apple Loga Arcade B Camp Arace Barron Beyond Castle Wolf Bruce Lee Cat Graphics Champ Loge Runner Cassmain Chonf Iter Camp Graphic Sys Computer SAT Conservork Magic	69 95 19 95 27.95 29.95 89 95 29.95 34.95 24.95 24.95 24.95 34.95 24.95 34.95 24.95 34.95 54.95	Paper Graphics 1.2 (6 Personal: Net W Planettal President's Choice Print Shop GL Robit Odessy Robit Sobesy Robit Sobesy Ro	34.95 54.95 27.95 29.95 34.95 19.95 34.95 27.95 24.95 24.95 34.95 34.95 24.95 27.95 34.95 24.95 27.95 24.95 27.95 24.95	CARD VALUE / SUIT COOP AND SAVE IN SD (1) YES SAVE IN SD (1) WRAP [1] AROUND TO 1 SET CD (11)*0 AROUND TO 1 INCREMENT LOOP COUNTER 1 + 1 + 1 INCREMENT 1 > 32 NO 15 2
Curtis Fmeraid 44 95 EPD EC 2 48.95 EPD EC 2 48.95 EPD EC 2 48.95 EPD EC 2 48.95 Kensington Sys Sau 64 95 CH Hayes Mach 3s 39 95 Kraft 39 95 GRAPHIC INTE 34 95 ingerprint 99.95 Ingerprint 99.95 Ingerprint 169.95 rappler - RS232 89 95 Extra MSP 10 160 359.95 Stitzen MSP 10 160 359.95 Stitzen MSP 10 100 25.90 paper FX 80 22.935 pson FX 80 22.935 pson FX 80 23.95 pson FX 80 29.95 pson FX 80 389.95 Chart H 15 XL 39.995 W 2000 33cps 48k 79.95	ECHO + Cricket lic Titan Accellorator 64k Ram 128k Ram Neptune 128k + 80 Neptune 128k + 80 Neptune 128k + 80 SERFACES & BUFFERS Grapper wi54k Grapper wi54k Grapper wi54k Guadram 128k Fazer p Stor MATRIX Enson FX 100 Eoson JX 80 Color Gemini Deta SD 10 Gemon Rad a SR 10 Okidata 92 Okidata 92 Okidata 92	139 95 249 95 159 95 199 95 299 95 299 95 299 95 199 95 p/p 179 95 p/p 239 95 589 95 599 95 599 95 599 95 599 95 599 95 599 95 599 95 599 95	Home * Educational Entertainment Alcraber Zoo Amazon Aerobics Apple Logu Arcade B Camp Aztec Barron Beyond Castle Wolf Bruce Lee Cat Graphics Champ Loog Runner Cost Martine Comp Graphic Sys Computer SAT Conswirk Magic	• 19 95 27.95 29.95 89 95 19 95 29.95 34.95 24.95 24.95 24.95 24.95 34.95 24.95 54 95	Planettal President's Choice Print Stop Print Stop Print Stop Rocky's Boot Run for S Sargon III Seastalker Sergent's Star Sdeways Simon Sch T Tutor 3 Sou Fight Songwrier Screerer Speed Reador II	27.95 29.95 34.95 19.95 34.95 27.95 34.95 24.95 24.95 24.95 24.95 24.95 24.95 24.95	SAVE IN SD (11) WRAP II ANDUND TO I SET CD (11)+0 ANDUND TO I INCREMENT I LOOP COUNTER I + 1 + 1 INCREMENT I > 32 NO 15 2
EPD EC 4 44,95 Kensington Sys 64,95 Kensington Sys 64,95 OS Sticke 39,95 CH Hayes Mach 3s 39,95 rig 34,95 cala Graphics Pad 79,95 Ingerprint 169,95 right=r 109,95 right=r RS232 89,95 PEINTEF 109,95 right=r RS232 89,95 itizen MSP 10,160 35,995 itizen MSP 10,160 35,995 itizen MSP 10,160 35,995 ppole Imagewriter 49,995 pson C10,1500 100,995 pson RX 80 22,995 pson RX 80 139,995	Titan Accellorator 64k Ram 128k Ram Neptune 54k + 80 Neptune 128k + 80 Neptune 128k + 80 Neptune 192k - 80 ERFACES & BUFFERS Grappier w/64k Grappier w/64k Grappier w/64k Guadram 128k Fazer (Epson FX 100 Epson FX 100 Epson FX 100 Gemini Deta SD 10 Gemini Rad a SR 10 Okidata 92 Okidata 92 Okidata 92	249 95 159 95 199 95 299 95 299 95 299 95 159 95 pp 179 95 pp 179 95 pp 239 95 589 95 599 95 369 95 50 95	Alchabet Zoo Amazon Aerobics Apple Logo Arcade B Camp Aztec Barron Beyond Castle Wolf Bruce Lee Cat Graphics Champ Looe Runner Cassmath Chong Her Comp Graphic Sys Computer SAT Conswirk Magic	27.95 29.95 89 95 29.95 34.95 24.95 24.95 24.95 24.95 34.95 34.95 34.95 34.95 54.95	Print Shop Print Shop GL Robit Ocessy Rocky's Boot Run for S Sargon H Sergeni S Sar Soperation S Sar Soperat	34.95 19 95 34 95 27.95 34.95 24.95 27.95 34.95 34.95 24.95 24.95 24.95 24.95 24.95 24.95 24.95 24.95	SET CD (11)+0 INCREMENT LOOP COUNTER 1+1+1 NO 15 2
oy Sticks CH Hayes Mach 3s 3995 Kraft 3995 TG 3495 coals Graphics Pad 7995 GRAPHIC INTE ingerprint 99,95 rinh-th 16995 PRINTEF Pappler – RS232 8995 PRINTEF Pappler – RS232 8995 PRINTEF Sticken MSP 10 160 35995 itizen MSP 10 160 35995 itizen MSP 10 160 35995 itizen MSP 10 160 35995 itizen MSP 25 200 629,95 pson CR 80 22935 oson RX 80 F-1 31995 pson CR 80 23955 PRINTERS Tother HR 15XL 39955 W 2000 33cps 48k 79955	64k Ram 128k Ram Neptune 64k + 80 Neptune 128k + 80 Neptune 192k + 80 Stappier w16k Grappier w16k Stappier w16k Grappier w16k Stappier w16k Grappier w16k Stappier w16k Grappier w16k Stappier w16k Grappier w16k Stappier w16k St	15995 19995 19995 28995 29995 19995 19995 19995 p/p 17995 p/p 23995 589.95 59995 36995 509.95	Aerobuss Apple Logu Arcade B Camp Aitec Bairon Beyond Castle Wolf Bruce Lee Cal Graphics Champ Lobe Runner Chopiliter Comp Graphic Sys Combuter SAT Crosswork Magic	29.95 89 95 19 95 29.95 34.95 24.95 24.95 24.95 24.95 34.95 34.95 49.95 54 95	Robot Odessy Rocky's Boot Run for S Sargon H Sesstalker Screent's Star Sideway's Simon Sch I Tiutor 3 Sou Fight Songwriter Speed Reagor II	34 95 34.95 27.95 34.95 24.95 24.95 24.95 24.95 27.95 29.95 44 95 24 95	INCREMENT LOOP COUNTER I - 1 + 1 NO I > 52 2
Kraft 39.95 TG 34.95 TG 34.95 Coale Graphics Pad 79.95 Ingerprint 99.95 ingerprint 109.95 irgprint 109.95 irgprint 109.95 irgprint 109.95 irgprint 109.95 irgprint 49.95 irgprint 49.95 irgprint 49.95 irgprint 49.95 irgprint 49.95 irgprint 50.95 irgprint 1060 irgprint 50.95 irgprint 1060 irgprint 100.95 irgprint 100.95 irgprint 100.95 pson L0 1000 100.995 pson RX 80 22.95 pson RX 80 1319.95 pson RX 80 84 print R 15%L pson RX 80 79.995 wdoad 32.95 48k 79.995	Neptune 64k + 80 Neptune 192k + 80 Neptune 192k + 80 RFACES & BUFFERS Grapper w/64k Oudram 64k Fazer / Oudram 128k Fazer / Oudram 128k Fazer / S DOT MATRIX Erson FX 100 Eoson JX 80 Color Gemini Deta SD 10 Gem.n Rad x SR 10 Okidata 92 Okidata 92 Okidata 92	199.95 269.95 299.95 199.95 p/p 179.95 p/p 239.95 589.95 599.95 369.95	Arcade B Camp Aztec Barron Beyond Castle Wolf Bruce Lee Cat Graphics Champ Lode Runner Cassmain Chopt Iter Comp Graphic Sys Computer SAT Consant Magic	19 95 29.95 34.95 24.95 24.95 24.95 34.95 24.95 34.95 24.95 24.95 54.95	Run for S Sargon III Sessialker Sorpent's Star Sorbert's Star Songwriter Songwriter Speed Reagor II	27.95 34.95 24.95 27.95 39.95 34.95 24.95 24.95 29.95 44.95 24.95	LOOP COUNTER 1 · 1 + 1 NO 15 1 · 52 2
coala Graphics Pad 79.95 GRAPHIC INTE INTE ingerprint 99.95 irappler 109.95 irappler - RS232 89.95 irappler - RS333 89.95 irappler - RS333 89.95	Neptune 192k - 80 EFFACES & BUFFERS Grapper w/64k Grapper w/64k Quadram 128k Fazer p Ouadram 128k Fazer p S DOT MATRIX Erson FX 100 Eoson JX 80 Color Gemini Deta SD 10 Gem. Rad a SR 10 Okidata 92 Okidata 92 Okidata 92	299.95 159.95 199.95 p/p 179.95 p/p 239.95 589.95 589.95 369.95 509.95	Azlec Barron Beyond Casile Wolf Bruce Lee Cal Graphics Charine Lope Runner Casmain Chopiliter Comp Graphic Sys Computer SAT Conair Crosswork Magic	34.95 24.95 27.95 24.95 34.95 34.95 24.95 49.95 54.95	Sargon III Seastalker Sorgeni's Star S deways Simon Sch T Tutor 3 Soco Fight Songwriter Scroerer Speed Reader II	24.95 27.95 39.95 34.95 24.95 27.95 29.95 44 95 24 95	LOOP COUNTER 1 · 1 + 1 NO 15 1 · 52 2
Ingerprint 99.95 intrictift 169.95 insppler - 109.95 insppler - 89.95 PRINTER 499.55 upple imagewrier upple 35.93 intzen MSP 10 inzen MSP 20200 insen RAB 0 insen RAB 0 insen RAB 00 insen RAB 00 insen RA 80 1319.95 insen RA 80 1319.95 insen RAB 00 389.95 W2000 33cps 48k 799.95	Grappier w16k Grappier w16k Quadram 64k Fazer (Quadram 128k Fazer (S DOT MATRIX Epson FX 100 Epson JX 80 Color Gemini Deta SD 10 Gemini Pada SR 10 Oktidata 182 Oktidata 92 Oktidata 92	199 95 p/p 179 95 p/p 239.95 589.95 599 95 369 95 509.95	Brúce Lee Cat Graphics Charrip Lode Runner Cassmate Chopiliter Comp Graphic Sys Computer SAT Conari Crosswork Magic	24.95 27.95 24 95 24.95 34.95 24.95 24.95 49.95 54 95	Serpent's Star Sideways Simon Schill Titutor 3 Solo Flight Songwriter Screerer Speed Reader II	27.95 39.95 34.95 24.95 27.95 29.95 44 95 24 95	
Prink-It 16995 snapplet - RS232 8995 PRINTEF 4995 Apple Imagewriter 49995 Spipe Scine 24995 Sitzen MSP 10:60 35995 Jitzen MSP 10:60 35995 Jitzen MSP 10:60 35995 Jitzen MSP 25:200 629.95 Jitzen MSP 25:200 939.95 W 2000 33cps 48k 79995	Grappier wi64k Quadram 64k Fazer r Quadram 128k Fazer r IS DOT MATRIX Epson FX 100 Epson JX 80 Color Gemini Deta SD 10 Gemini Deta SD 10 Okidata 92 Okidata 92 Okidata 92	199 95 p/p 179 95 p/p 239.95 589.95 599 95 369 95 509.95	Cat Graphics Champ Lode Runner Classmath Chopiliter Comp Graphic Sys. Computer SAT Conan Crosswork Magic	24 95 24.95 34.95 24.95 49.95 54 95	Simon Sch. T Tutor 3 Solo Flight Songwriter Screerer Speed Reader II	34.95 24.95 27.95 29.95 44 95 24 95	
Brappler + 109.95 Brappler - RS232 8995 PRINTER 49955 Apple Imagewriter 49955 Apple Scrine 24995 Ditzen MSP 10 150 59995 Ditzen MSP 10 150 59995 Ditzen MSP 20 200 479.95 Ditzen MSP 25 200 629.95 Ditzen MSP 25 200 629.95 Dison IC 1500 100955 pson RX 80 22935 cson FX 80 389.95 Excent K80 389.95 Instructure HR 15XL 3995 W 2000 33cps 48k 79955	Quadram 64k Fazer Quadram 128k Fazer Erson FX 100 Eoson JX 80 Color Gernini Deta SD 10 Gernon Rada SR 10 Okidata 92 Okidata 92 Okidata 92	p/p 17995 p/p 239.95 589.95 59995 36995 509.95	Classmate Chopiliter Compligraphic Sys Computer SAT Conan Crosswork Magic	34.95 24.95 49.95 54 95	Songwriter Scroerer Speed Reader II	27.95 29.95 44 95 24 95	,
PRINTER Apple Imagewriter 49995 Apple Scrinc 24995 Stitzen MSP 10 50 Spitzen MSP 10 50 Juzen MSP 15 500 Juzen MSP 25200 629.95 Juzen MSP 25200 629.95 Josen RX 80 22995 Josen FX 80 23995 389.95 Scon FX 80 389.95 PRINTERS PRINTERS Irother HR 15/L 39995	RS DOT MATRIX Epson FX 100 Epson JX 80 Color Gemini Deta SD 10 Gemini Radi s SR 10 Okidata 92 Okidata 92 Okidata 92	589.95 599.95 369.95 509.95	Comp Graphic Sys Computer SAT Conan Crosswork Magic	49.95 54 95	Speed Reader II	44 95 24 95	VES
Apple Imagewriter 49995 Apple Scrine 249955 Sitizen MSP 10 50 Sitizen MSP 10 50 Jitzen MSP 15 50 Jitzen MSP 25 200 Jitzen MSP 10 22995 Jitzen MSP 25 31995 Jitzen MSP 125 31995 PRINTERS PRINTERS 79995 W 2000 33cps 48k 79995	Epson FX 100 Epson JX 80 Color Gemini Deta SD 10 Gemini Radix SB 10 Okidata 182 Okidata 92 Okidata 92	599 95 369 95 509.95	Conan Crosswork Magic		Spelicopter		
Zitizen MSP 10 150 359 95 Zihzen MSP 15 160 509 95 Jühzen MSP 15 160 509 95 Jühzen MSP 15 2000 479 95 Jühzen MSP 25 200 629 95 Jösen LO 1500 1009 95 Jösen RX 80 229 95 Jösen RX 80 1319 95 Jösen RX 80 389 95 Lösen FX 80 389 95 PRINTERS rother HR 15XL V2000 33cps 48× 799 95	Gemini Deita SD 10 Gemini Radix SR 10 Okidata 182 Okidata 92 Okidata 92 Image	369.95 509.95			Speli It	34.95	RETURN
Ditzen MSP 20 200 479.95 Ditzen MSP 25 200 629.95 pison D.100 95 200 pison D.100 95 209.95 pison RX 80 229.95 319.95 pison RX 80 389.95 389.95 PRINTERS PRINTERS 309.95 39.95 w 2000 33cps 48× 79.95	Okidata 182 Okidata 92 Okidata 92 Image			39.95 27.95	Squire SSI Baseba I	34.95 27.95	
pson LO 1500 1009.95 pson RX 80 229.95 pson RX 80 F1 pson RX 80 319.95 pson RX 80 PRINTERS pson RX 80 399.95 W 2000 33cps 48x 799.95	Okidata 92 Image		Dallas Quest Dazzle Draw	24.95 39.95	SSI Gemstone W SSI Gott	27.95 27.95	
Dson RX 80 Fit 31995 Dson FX 80 389.95 PRINTERS 39995 worker HR 15XL 39995 W 2000 33cps 48k 7995		399.95 469.95	Deadline Deita Draw	34 95 34 95	Story Machine Stellar 7	24 95 19 95	this case, the program could sim
DSON FX 80 389.95 PRINTERS rother HR 15×L 399.95 W 2000 33cps 48k 799.95		599.95 679.95	Dig Dug Dragon World	19.95 27.95	Sticky Bear ABC Sticky Bear Math	27 95 27 95	cycle back to generate another r
rother HR 15XL 399.95 W 2000 33cps 48k 799.95	Toshiba P1340	699.95	Ebyx Basebail Exp Amazon	Cal ¹ 24 95	Sticky Bear Reading Success w/Math (ea)	27 95 18 95	dom number, and this proced
W 2000 33cps 48k 79995	Silver Reed 550 17cp	DE 419.95	Exodus Ultima III	45 95	Suspect	29.95	would work well at the beginn
SOFTW	PowerType 17cos	349.95	F-15 Strike Facemaker	24.95 24 95	Terrapin Logo Transylvania	24.95	when the new number is probable
	ARE FOR IIe, IIc		Fahrennet 451 Felony	27.95 24.95	Trivia Fever Tycoon	27 95 34.95	usable value. But toward the e when most of the cards have be
Vord Processing Bank Street Writer 44.95		25.95 20.95	Flight Simulator II Gertrude's Secret	34.95 29 95	Welcome Aboard Word Atlack	27 95 34 95	pulled from CD(II), the compu
Bank Street Speiler 44.95 Bank Street Fier 44.95	Graphics	34.95 39.95	Gertrude's Puz Ghostbusters	29.95 27.95	Wizardry 1 Wizardry 2	34 95 24 95	might have to generate 100 rand
Bank Street Mailer 44.95 Creative Writer 34.95	Fat Cat	27.95 25 95	Gorens Bridge Graphic's Dept.	54 95 74.95	Wizardry 3 Xyphus	27.95 24.95	numbers before finally hitting one t
Dictionary 69.95 Format II Enh 89.95		20 95 79 95	Graphics Magician Hitchhikers Guide	34.95 27 95	Zaxxon Zork 1.2.3(ea)	24 95 29 95	has not been chosen yet.
Homeword 44.95 Homeword Filer 44.95	Crosstalk	129 95 34.95	K as on Keys Kindercomp	19.95 19.95	Books Apple Grap/Arc	18.95	To avoid this time-consuming p
Homeword Speller 34.95 Megaworks 79.95	Creative Calc	34 95 . 279 95	Kings Quest	34 95 49 95	Bag of Tricks Beneath Apple DOS	29.95 18.95	lem, I have used a different appro
Megaworks 79.99 Megawriter 64.95 Megaspell 39.95	DB Master V 4.0 +	209.95 64.95	Koala M Keys Lode Runner	24.95	Understanding the Ap	ple19.95	when an unacceptable random nu
PFS Write 74.95	Dollars & Cents ilc	74.95 94.95	Magic Paintbrush Master Type	24 95 27.95	Invisiciues Master PFS	9.95 14 95	ber has been generated. Instead
Screenwriter Pro 79.95	DJ Market Anal	209.95	Math Blaster Mastering SAT	34.95 99 95	6502 Assembly	19 95	generating another, I add 1 to the o
The Write Stuff 39 95 Think Tank 94.95	DJ Spreadsheet Lnk.	149.95		MACINTOS	H SECTION	to pr	inal random number, then use it. If
Appleworks 219 95		209.95 39.95	Apple Mac 128k & 512k	Call	BASE (5) Flip & File 40	19.95 25.95	element in CD() is also zero, I ad again. The computer proceeds through
Arrays GL AR.AP. (ea) 154.95 ASCII Exp Pro 84.95	General Mng. Home Accountant	139.95 49.95	Mac Drive Mac # Pad	429 95 89 95	Kensington Mac Surge	39 95	the array until an acceptable elem
Beagle Disk Quick 19.95	Knoware Mrig. Your \$	69.95 124.95	Disks Memorex (10)	39 95	Mac Swivei Mac Disk	25 95 25 95	is found. When II surpasses a valu
DOS Boss 17.95		94.95	Maxell (10)	39 95	Mac Modern	99 95	52, it is assigned a value of 1 to w
	ESS COMPL		DS FREE				the search process back around to

the randomizing and card-value assignment routines, and **Listing 3** presents the BASIC code for this operation. When this subroutine has reached its conclusion, the initial-deck array, CD(), is filled with zeroes, and the shuffled-deck array, SD(), contains code values ranging from 21 to 144, all randomly arranged and not repeated.

Testing Subroutines

One of the great advantages to using a structured approach to writing programs is that each subroutine can be tested separately to verify that it is doing its intended job. To run just the lines of code in a subroutine, while in command, or immediate, mode enter the command GOTO, followed by the line number of the first line in the subroutine. For instance, if you have a subroutine beginning at line 1050, enter GOTO 1050. The computer will begin executing the program at the line you have designated, and it will continue until it reaches the subroutine's RETURN command, at which point the message RETURN WITHOUT GO-SUB ERROR or RG ERROR will appear and execution will stop. But that is precisely where you wanted the program to stop anyway!

The next step is to verify that the subroutine did what it was supposed to do. You can usually do this by telling the computer to display the current values of all the variables pertinent to the subroutine by using a PRINT command, such as PRINT A,RZ,B\$,C\$. If these values are array elements, you can even type in a FOR. . .NEXT loop while in command mode to display the values.

If some variables need values coming into the subroutine, you can enter assignment statements, such as AB =25.8 and RS\$ = "TUESDAY", while in command mode and before entering the GOTO. Unlike the RUN command, GOTO does not initialize the variable space in memory, so whatever values you assign will be available to the subroutine.

To illustrate the use of this technique, enter **Listings 1**, **2**, and **3** into your Apple. Save them on disk, so you can finish the program next month. Now, since the subroutines at 1050 and 1100 both use arrays, and since arrays must be dimensioned, add the line 105 END to your program. This



HOGWASH SOFTWARE CO.

proudly announces

INCOME AVERAGING 1982 - 1983 - 1984

... new TAX software for individuals, accountants, tax preparers.

Killer tax regulations rendered harmless. Saves time, money, frustration. 6,500,000 taxpayers chose income averaging in 1981. Average savings: \$578.

• Quick,

- complete (not like other packages!).
- easy to use,
- works for THREE tax years, and
- manual, all forms provided.

Works on IBM PC, and APPLE II family with 48K. One or two disk drives. Printer optional (supports NEC 8023, Okidata 92/93, maybe others).

\$50.00 To (tax deductible). All tax changes ncorporated. Updates at minimal cost.

Every customer a potential distributor.

Write, or call (collect) to order your copy:

HOGWASH SOFTWARE CO. P. O. Box 5101

Arlington, VA 22205 (703) 237-7424

MASTERCARD and VISA. Checks accepted. Money back guarantee. Apple" and "IBM" are registered tradmarks of Apple Computer Inc and International Business Machine Corp.



You have a large technical audience that speaks English and is in need of the kind of microcomputer information that CW/Peterborough provides.

Provide your audience with the magazine they need and make money at the same time.

For details on selling 80 MICRO, inCider, HOT CoCo, RUN contact:

SANDRA JOSEPH WORLD WIDE MEDIA 386 PARK AVE., SOUTH NEW YORK, NY 10016 PHONE (212) 686-1520 TELEX—620430 way you can RUN the program and it will stop as soon as the arrays have been dimensioned.

Next enter RUN to dimension the arrays, followed by GOTO 1050. After a few seconds you'll see the error message that signals to you that the computer has finished the subroutine. Did the subroutine work? If it did, the CD() array should hold sequential values from 1 to 52. Find out by typing in FOR I = 1 TO 52: PRINT CD(I): NEXT I, as a single line with no line number. Then press the return key. Since the subroutine assigned values to CD(I) that corresponded to the values of the subscript I, the numbers 1-52 should scroll on your screen. To stop the scrolling, hold down the control key and press S. To restart the process, hit control-S again.

If your values for the CD() array seem correct, enter the command GOTO 1100. This subroutine takes a little longer to complete, but the error message will appear shortly. Enter FOR I = 1 TO 52: PRINT SD(I): NEXT I. Again, 52 numbers should scroll down the screen, but this time the numbers should range from 21 to 144 in random order, with no repeats and no number having a right digit larger than 4. Further checking should reveal that all 52 cards are represented.

You have just tested two subrou-

tines to verify that they work properly, without having to complete the whole program first. Furthermore, by testing individual subroutines, you know right away where any problems lie. Programming becomes simpler and less prone to bugs when you use structured design.

You now have saved two subroutines that can be inserted into any program that requires a deck of 52 shuffled cards. Professional programmers keep whole libraries of such subroutines, merging them together as needed for each new program. There's no counting the time and trouble saved by this approach.

Conclusion

Next month I'll conclude construction of the Idiot's Delight simulation. I'll describe in detail the design and coding for the card-removal. vacancyfilling, and video-display subroutines. In the meantime, you may wish to design an algorithm for converting the codes placed in the shuffled-deck array, SD(). with alphanumeric strings for display, so, for instance. 112 displays as J-H and 84 displays as 8-D.■

You can write to Dan Bishop at Custom Comp, P.O. Box 429, Buena Vista, CO 81211.

Listing 3. Subroutine that creates a "shuffled" deck, SD(), and encodes the numeric elements to depict both card value and suit in a single number. Suit is represented by the rightmost digit (1–4), while card value is the leftmost one or two digits (2–14).

```
1094
       REM
             *******
1095
       REM
       REM
             CREATE SHUFFLED DECK
1096
1097
             WITH CARD VALUES
       REM
             ******
1098
       REM
1099
       REM
       HOME : PRINT "SHUFFLING": FOR I = 1 TO
1100
      52
1105 II = INT ( RND (1) * 52 + 1)
      IF CD(II) < > Ø THEN GOTO 1130
1110
1115 II = II + 1
1120 IF II > 52 THEN II = 1
       GOTO 111Ø
1125
1130 CX = INT ((CD(II) / 13 - INT (CD(II) /
13)) * 13.001) + 2
1135 SD(I) = 10 * CX + ( INT ((CD(II) - 1) /
      13) + 1)
1140 CD(II) = 0
      NEXT I
1145
1150
       RETURN
```

O'BRIEN'S

See It in Print

hen compared to the more than one million operations your Apple can perform per second, even the fastest printers are agonizingly slow.

However, we do still need them. While we have monitors and modems that display and transfer information electronically, we haven't yet relinquished the last vestige of our arboreal heritage—paper, the concrete carrier of our thoughts. So, until we climb down from the trees, we'd do well to follow the old proverb's advice to "know thine enemy."

Types

All printers are alike in that they use paper, and that paper must move through the machine. Over and above that, there must be a way to make impressions of characters print on the paper. The ways in which the printhead does this divide printers into two supergroups: impact and non-impact.

Impact Printers

Dot-matrix and letter-quality are probably the two most familiar types of impact printers. While the cost of letter-quality is dropping, unless your primary goal is word processing, you'll probably head toward dot-matrix.



Dot-Matrix Printers

While dot-matrix is inexpensive, its disadvantage is poorly formed characters, because each element in the printhead matrix makes a separate impression. Manufacturers have attempted to compensate for this deficiency. Some have added printingenhancement instructions to ROM that permit a second impression. On a second "pass," the printhead shifts slightly to fill in the open spaces. Called bold or double-strike printing, this markedly improves the typical "gappy" character formation.

Another alternative is to increase the density of the printhead matrix to increase the number of dots in a charNew printer technologies—from dot-matrix to laser can do the job on all that's fit to print.

JOURNAL

by Bill O'Brien

acter. When you use double-strike techniques with a higher-density printhead, the result closely rivals the fully formed characters of letter-quality printers. This correspondence-quality output, as it is called, may fall just short of formal business requirements, but for most correspondence it's more than adequate.

Daisy-Wheel and Ball Printers

There are two types of impact printers that create fully formed characters. One is the daisy-wheel, where raised characters at the ends of the spokes of either a plastic or metal wheel are driven against a ribbon to make the impression. A similar arrangement involves an IBM Selectric-type ball that contains the characters. No matter which type you look at, you'll notice that, though they print faster than you can type, letter-quality printers are slower than dot-matrix printers.

Non-Impact Printers

Until a few years ago, the only printer that qualified in the non-im-

pact group was a thermal printer, which uses a wire matrix printhead in almost the same fashion as dot-matrix printers do. However, at the command to print, minute sparks from the wires in the thermal printhead discolor heatsensitive paper. This type of printer is not fast and the paper is unacceptable for most purposes, but it is very quiet. Apple's first printer, the Silentype manufactured for them by Trendcom, was thermal.

The latest twist in thermal technology is represented by Apple's Silent-Scribe printer. Instead of treated paper, it uses a treated ribbon which is available in both black and colors. The problem with this type of printer is that, while the purchase price is usually quite low, the per-sheet printing cost is higher than average. The price of the ribbon (\$6.95 for SilentScribe ribbons at a store near me) and the fact it can be used only once make it costly.

Ink-jet Printers

The new wave of affordable printer technology for microcomputer owners

Circle 361 on Reader Service Card.

BACKUP PROTECTED SOFTWARE WITH COPY II PLUS[™] 5.0

From the team who first brought you **COPY II PLUS** in 1981 comes a completely updated disk backup utility for your Apple *II* computer. New features include:

- Fully automatic bit copy. All parameters are stored on disk and are revised quarterly. Simply type in the name of the program you wish to backup, and **COPY II PLUS** does the rest!
- New utilities including Alphabetize Catalog, Fast 2-pass Disk Copy on a *IIc* or *IIe*, and an all-new Sector Editor.
- Supplied on a standard DOS diskette. Not copy protected, of course.

Increase the power of your APPLE *II* . . . Use **COPY II PLUS**[™] **5.0**

Available at your local dealer or direct from us. Current owners may update for \$20 with the return of your original disk.

ENTRAL POINT Software, Inc.



See us at WCCF in Booth #1045

9700 S.W. Capitol Highway, #100/Portland, OR 97219

(503) 244-5782 WELCOME (Prepayment Required) Backup Utilities Also Available For IBM PC, MACINTOSH, and COMMODORE 64 is the ink-jet printer. The ink-jet printer doesn't use a ribbon, doesn't have an impact mechanism, doesn't employ heat, and doesn't use sensitized paper. It prints by pulsing a small jet of liquid ink from a cartridge through a nozzle onto the paper. Color printing is simply a matter of putting a color-ink cartridge in the machine. Black and color cartridges can be used simultaneously. The color cartridge is divided into three compartments containing red, yellow, and blue. If the software that controls the printing contains color instructions, ink flow is generated from the color cartridge; if it doesn't, then only black is used.

Ink-jet printers work well with graphics, because the nozzle can spray until the dots reach the desired density. This also creates fine bold standard print. However, regular unenhanced print is generally agreed to be barely acceptable from current inkjet technology.

Keeping your ink jet working is another problem. Some manufacturers supply a new nozzle with every ink cartridge to avoid clogging. However, for many situations, especially when multiple color cartridges are involved, that isn't practical.

All this leads to a very sensitive issue, "the aftermarket"—the source of cheaper ribbons, ribbon refills, and other printer products that cost less and, according to some, are worth less—than the equivalent merchandise offered by the machine's manufacturer.

Cheap (as in quality) ribbons are usually more of a nuisance than a danger to impact printers. They break, tangle, or produce uneven ink coverage. But do you remember the clogs and blotchy print when you filled that old fountain pen with the 15-cent-perbottle ink? Nozzles on ink-jet printers can clog just as easily. If you do buy an ink-jet printer, always use quality ink from reputable suppliers.

Laser Printers

Behind every good laser printer is a good photocopy machine. And it's no accident, either; that's one of the reasons they're so expensive.

In a laser printer, a petroleum-based plastic powder adheres to the paper in character shapes as the result of laserinduced static charges. Heat then





This Passover, start a new holiday tradition with Davka, the world's leading developer of fine Jewish software. You can study the timeless traditions and customs of Passover with **How** to Conduct a Seder, an entertaining instructional program with colorful animation, all the popular Seder melodies, and

concise text. Whether you're a Seder veteran of Passovers past, or attending your very first AIS SOFTWARE DIFFER Seder, you'll find HOW TO CONDUCT A SEDER helpful and informative. ONLY \$29.95



DTHER SOFTWAR Because it's "Kosher for Passover" And if selecting unusual and welcome Seder gifts for your family or hosts is your goal, look to Davka for these other programs guaranteed to provide hours of creative fun long after the Seder has ended.

The Game of Jericho—Arcade

Jewish I.Q. Baseball-For all-

around family fun there's Davka's popular

Cousin—Just the game for lovers of

mystery and sleuthing. It's a trek through

modern Israel to find a mysterious long-

Jewish Knowledge game, with outstanding

struggle to knock down the city's

Search for Your Israeli

legendary walls.

Ages 7 and up \$29.95

sound and animation.

For all ages \$24.95

lost relative.

fans will take delight in the action-packed

Crumb Eater—an intriguing maze game in which you have to gobble up the bread crumbs before Passover starts. You'll learn a lot about Passover, as well as about mazes.

Ages 7 and up \$24.95

Afikoman Adventure—Adventure buffs will love this colorful hi-res thriller set in Biblical Egypt. Ages 12 and up \$29.95

All About Passover-A comprehensive guide to Passover traditions, customs, and observances, complete with colorful animation and helpful text.

Ages 10 and up \$29.95

Ages 10 and up \$24.95 AND HERE'S AN OFFER YOU WON'T WANT TO **PASS OVER!**

Buy two or more programs-save 25%! Buy any six programs for \$99—save over \$60!

Programs are compat CALL TOLL-FREE 1-800-621-822				e Pass	ove
Name	QTY.	PROGRAM NAME	LIST PRICE	DISC. PRICE	AMT
Street Address		HOW TO CONDUCT A SEDER	\$29.95	\$22.50	
		THE GAME OF JERICHO	29.95	22.50	
Phone # ()		AFIKOMAN ADVENTURE	29.95	22.50	
Enclose check or complete below:		JEWISH I.Q. BASEBALL	24.95	18.75	
Please charge my:		ALL ABOUT PASSOVER	29.95	22.50	
MasterCharge		SEARCH	24.95	18.75	
		CRUMB EATER	24.95	18.75	
Card # Exp. Date		PASSOVER BONUS PACK (any six programs)	170	99.00	
Signature		SHIPPING & HAND	LING CH	ARGES	2.00
DAVKA CORPORATION 845 N. Michigan Ave., Suite 843		T	OTAL CH	IARGES	
Chicago, III. 60611 (312) 944-4070	Apple	is a registered trademark	of Apple	Comput	er Cor

Appie

"Behind every good laser printer is a good photocopy machine."

melts it into permanent position on the paper. To keep the room from filling with unused black or colored powder, also called toner, the excess is returned to the printer's reservoir.

As in its distant dot-matrix cousin, each printed character or symbol is composed of dots. However, the laser is programmed to address all points on the page. Because of this, and since the toner is composed of particles meaured in thousandths of an inch, the resulting print can be very attractive. This technology is also very fast. While dot-matrix and letter-quality printers are rated in characters per second, laser printers are usually rated in lines per second or pages per minute.

The problem with laser printers is that they're only good for coarse output in graphics work. Apple's laser printer might break this rule, but as of this writing it's still not on the market to tell.

My Recommendations

When you look at printers, you probably should pass over dot-matrix machines that use spools of ribbon. They're messy and they're outdated. The only exception is Okidata. They make an excellent, durable printer that still uses spools.

If you need a printer to fill in preprinted forms, make sure it has a tear bar close to the printhead and the sprocket assembly is behind or alongside the printing mechanism. That way you can tear off the printed form without losing the blank form that follows it.

Lower-priced letter-quality printers are generally less durable than the more expensive spread. If you print more than a handful of pages each day (and certainly if you're doing program listings), none of the "under \$1000" models will suit your needs; they tend to break when stressed.

Typewriters that double as computer printers are usually bad news. I have yet to recommend one and I don't think I'll change my mind.

There are two types of tractor-feed mechanisms: uni- and bidirectional. If your work includes things like subscripts and superscripts, or if you use forward and reverse vertical paper movement, a bidirectional tractor is imperative.

Although I've seen output from laser printers, I've never used one. They create a printed page that looks like a very well-done photocopy, but barring a compelling need for extremely highspeed printing, and until the graphics question is ironed out, I'd be hard pressed to recommend one. The least expensive laser printer is still as expensive as some of the more costly letter-quality printers—in the \$3500 range.

GOOD NEWS

The Sider 10-megabyte hard disk drive (see *inCider*'s review on p. 93 of this issue) seems to be an excellent buy. The only drawback is that it works only with the Apple II series and the Franklin. An Apple clone called the Basis (BAH-sis) is out there and its owners comprise a sizable group. It would be nice if the Sider worked with this computer as well.

Well, it just might. Last December, a New York Basis user group disassembled the Sider ROM and modified it to work with the German Apple work-alike. As of this writing the group hasn't decided whether to do anything with it, but perhaps they will. Contact them through your local Basis group.

A PLEA

Hardly a month goes by that the mailbox here at Futility Base doesn't receive at least one desperate request for help: "What Apple should I buy? Which peripherals? I'm going to do some word processing. . .or some spreadsheet work. . .or some database analysis."

I love to help. In fact, my friends know that sometimes it's difficult to keep me from helping. But there must be a starting point, a common ground of understanding. Michelangelo did some painting; so does Earl Scheib. But somehow, I don't think the Sistine Chapel would have looked as good in Diamond Gloss Enamel.

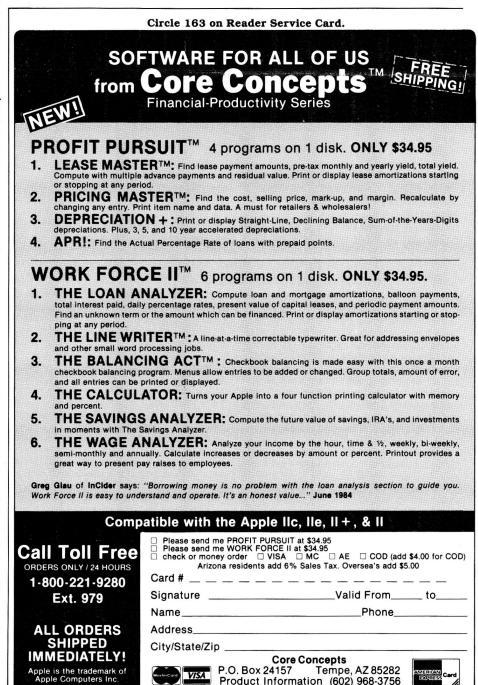
If you really want a valid recommendation for something you'll spend quite a bit of money on, please try to be as specific as possible: What exactly do you want to do? Is it word processing? All right, but is that for memos, letters, short stories, or novels? Maybe you're doing data-base work, but does that mean a list of 30 friends who get Easter cards, the third-world members of the United Nations, or every person in the world whose first name begins with D?

I believe you're writing to me and *inCider* for a more qualified opinion than you feel you could get from a salesperson. Thank you for that trust. But if you want me to live up to that

trust, I'll need an exact description of what you want to do. Okay? Okay.

With that, I'll finish and slip away for a week to somewhere quiet. Things get rough when you have six printers and none of them has an acoustic enclosure. By the way, that's something you might consider for your computer environment. Unfortunately, it's one of the few things I can't say to, "Make mine Apple." They don't sell one.

Write to Bill O'Brien at P.O. Box 1010A, Fort Lee, NJ 07024. Or call him up on CompuServe. His user ID is 74216,1215.



DEALER INQUIRIES INVITED

Circle 214 on Reader Service Card.



The Complete Computer Here's a 50 character per second, plain paper, dot matrix printer that you can use with virtually

Here's a 50 character per second, plain paper, dot matrix printer that you can use with virtually any home or office personal computer. It's built really tough to withstand heavy use. It's really easy to use. And, it even prints graphics. **Price Slashed to \$129.**

By Drew Kaplan

Complete your computer. Now you can harness the full power of your computer. From writing letters to listing programs, your computer will be incredibly more useful.

It uses **plain paper** and it's super reliable. It prints both upper and lower case characters. And, if you aren't using a printer with your computer, read on.

LISTING/INDEXES/LETTERS AND MORE

Experience the thrill of actually writing your letters and reports on your computer. Now you'll be able to use all of your computer's word processing and correcting capabilities to really explore your creative talents.

It's easy. Some of the new word processing programs are so 'user friendly' that you can learn to use them in just about 10 minutes. Change a line, change a word, move a line. Just push a button.

Are data bases a four letter word? Not on your life. Now you can use your computer to organize all your telephone numbers, your stocks, stamps, and recipes.

If you're using your computer for business, you can have a complete, instantly accessible file for each customer by name, what they bought, when, etc.

A data base will let you find or organize and print out any information you want, however you want, whenever you want. There's no more complicated programming required. And, inexpensive data base programs are available at any computer store.

PERMANENT RECORD

If you have a modem, you're in for a treat. You can access encyclopedias, stock market reports, and much more. When you sign on a service like Com puServe or The Source, the world is quite literally at your finger tips.

With a printer, you can get a 'hard copy' of all the incoming information. You can get everything from SAT test simulations and IQ tests to loan amortization schedules.

AFRAID OF PROGRAMMING?

You don't need to know the first thing about programming to use this or any printer. But, if you've never typed in and run a program, here's the easiest one I know. Turn on your computer.

Commodore Owners, and Atari Owners, your computer, and most others will say 'Ready'. Just push Control and Reset on an Apple. Then type the following: 10 PRINT "DAK IS WONDERFUL" 20 GOTO 10 RUN

You should type a carriage return at the end of each line. Why not try this program now? Next time, I'll tell you how to get out of the program, and maybe even discuss peeks and pokes. If the program isn't running, type LPRINT instead of PRINT in line 10.

To you sophisticated programmers, think how easy your life will be when you can print out program lists that you can study at length.

And, you won't have to load a bunch of disks to find a program when you print out a menu for each of your disks.

LOOK AT ALL IT DOES

An ad in several August computer magazines listed a \$149 thermal printer (that needs expensive thermal paper) as the lowest priced printer in the U.S.

Imagine a 50 character per second, plain paper, full 80 column dot, matrix printer with a built-in standard Centronics Parallel Interface, slashed to just \$129.

This printer handles plain old cheap standard fanfold pin feed computer paper from 4.5" to 9.5" wide, with it's built-in adjustable tractor pin feed drive.

It's so powerful you can even use twopart forms for a carbon copy. Plus, there's an impact control for print darkness.

It understands and prints 116 upper and lower case characters, numerals and symbols. And that's not all.

You can even print Double Width characters. And, look at this. This printer has full graphic capabilities with 480 dot horizontal resolution and 63 dot per inch vertical resolution. So, you can print out your pictures, pie charts or graphs.

Circle 214 on Reader Service Card.

It prints 10 characters to the inch, six lines to the inch. In short, it's going to make typewriters into dinosaurs. When hooked to your computer, you'll never have to retype anything again. If you find an error, just make the correction and let the computer retype your work for you.

The printer is made by C.ITOH/Leading Edge in Japan. It's built to really take heavy use. But in the unlikely event that it should need service, there are approximately 400 service centers nation wide.

It takes standard long life inked ribbon cassettes that are readily available nation-wide. This is a printer that will give you many years of continuous reliable service and enjoyment.

AND NOW THE BAD NEWS

If you're the president of a large company sending important business letters, you may want a \$1000 daisy wheel printer. But for most uses, dot matrix printers are incredibly faster, and there isn't any way to print out a graph or picture on a daisy wheel printer.

But, there are two things you need to know about this printer. First, it has about the dumbest name I've ever seen. It's built tough and rugged. So, they named it The Gorilla Banana Printer.

Second, like many dot matrix printers, the letters g, j, p, q, and y are level with the other letters. Each letter is completely and perfectly formed, but each sits level with the rest of the alphabet.

Upper case letters and symbols are unaffected. So, if you don't want letters that look like they were printed by a computer, this printer isn't for you.

But for most letters, term papers or reports, programming and all the data bases and information you'll get through a modem, this printer is perfect.

COMPATIBLE COMPUTERS

Any Computer with a standard Centronics parallel port, such as: Apple, Franklin, IBM PC, TRS80, Osborn, Atari, Commodore VIC 20, Commodore 64, Kaypro, and virtually any other personal computer. Plus, most briefcase portables. FEAR OF INTERFACES?

FEAR OF INTERFACES

Your computer is smart. But, it doesn't know how to 'talk' to other devices. That's why you need an interface.

An interface isn't just a cable. It's actually an intelligent translator that lets your computer talk to other equipment.

Usually the computer manufacturers don't include the various interfaces when you buy your computer, because they don't know if you'll ever add peripherals such as disk drives, printers or modems.

So, rather than sell you something you don't need, you don't buy an interface until you add onto your computer.

There are two types of printer interfaces. The first allows you to do text word processing. For 99% of computer use, this is all that is needed. It translates all the possible letters and punctuation known as ASCII. This printer understands 116 characters and symbols.

A second type of interface also allows you to dump pictures or graphics from your screen or memory. This is more complicated because every dot must be told where to go. This interface, or 'driver program' as it is called, is available in two forms; built into an interface card, or as a program on a disk which you use in conjunction with any standard interface.

Either way, you'll have the printer operating in just a few minutes. And if you already have a printer, the same Centronics parallel interface and cable (about 85% of all printers are compatible) should work with this printer.



With this printer you can alter your graphics as you desire. You can print normal or reversed (both shown above, reduced to fit in this catalog) and you can even print double size.

WHY SO CHEAP

A new model will emerge soon with a different name. Leading Edge had just 28,000 of these remarkable printers which have been selling at discount for as little as \$199, left in stock.

DAK bought them all for cold hard cash. And now we're offering them to you for less than the original price we were quoted as wholesale.

The printer is approximately 16½" wide, 9" deep and 7" tall. It's backed by Leading Edge's standard limited warranty.

ADD PRINTING POWER TO

YOUR COMPUTER RISK FREE Now you can really make use of your computer. 50 characters per second printing on plain paper for just \$129. Wow!

Now you can print out your programs, your notes or your letters. If you're not 100% satisfied, simply return the printer and any accessories in their original boxes to DAK within 30 days for a refund.

To order your 50 Character Per Second Dot Matrix, Plain Paper Printer with a built-in Centronics Parallel Interface, risk free with your credit card, call toll free, or send your check for the breakthrough close-out price of just **\$129** plus **\$8** for postage and handling to DAK. Order No. 4101. CA res add 6% sales tax.

Special Note: If you need a serial printer for a computer, such as the TRS80 Color Computer, order the identical printer with a built-in Serial Interface for the same price. Use Order No. 4102.

The Printer comes packaged with a long life ribbon. Extra ribbons are available at computer stores. DAK has them for \$4 each (\$1 P&H) Order No. 4103.

Standard Centronics Interfaces for your computer are available at any computer store. This Printer has its receiving interface built in. You simply need one, complete with its cable, to plug into your computer 'to send' information. Below are our favorites for 5 of the most popular computers.

For your Apple. We have Practical Peripherals' text interface for just \$49 (\$2 P&H) Order No. 9877. We have their graphics capable interface for just \$79 (\$2 P&H) Order No. 4104. If you already have a Centronics Parallel Interface, we have a graphics driver program on disk for just \$7 (\$1 P&H) Order No. 4105.

For your IBM PC, you don't need an interface. It's usually already built-in. But, you do need a cable. We have a cable, ready to connect this printer to your computer, for just **\$19** (**\$2** P&H) Order No. 9879. We have a graphics driver program on disk for just **\$7** (**\$1** P&H) Order No. 4106.

For your Atari 800, 800XL, 400, or 600XL, we have a text interface for just **\$69** (\$2 P&H) Order No. 9881. We have a graphics driver program on disk for just **\$7** (\$1 P&H) Order No. 4107.

For your Commodore VIC 20 or 64, we have a text interface for just \$39 (\$2 P&H) Order No. 9883. We have a Graphics Interface for just \$54 (\$2 P&H) Order No. 4108.

Special Bonus for Commodore 64 owners. We have a powerful word processing program with editing, including changing a line, a word, or moving a line. Once you've tried computer word processing, you'll never want to look at a typewriter again.

Plus, we have a super data base program that lets you use 8 fields of information on up to 200 subjects at a time. Then you can search for any part, sort alphabetically or numerically and print out an address book, a list of your stocks or anything you can imagine. They're both yours for just **\$5** (\$1 P&H) with purchase of the printer. Use Order No. 4122 for Disk, or Order No. 4123 for Cassette.

For most TRS 80 Computers, you don't need an interface, just a cable. For the Black and White Computers, we have a Parallel Cable for just **\$18** (\$2 P&H) Order No. 9885. For the Color Computers we have a Serial Cable (you need the Serial Printer as well) for just **\$18** (\$2 P&H) Order No. 4109.

For briefcase-type portables, the Centronics Interface is usually built-in. Just stop by any computer store. All Centronics Printers use the same cable at the printer end, but you'll need a cable that fits your particular computer's plug.

Get hard copy print-outs of your programs or your graphics. Turn your computer into a powerful word processor. Forget retyping ever again. For just \$129 you can make your computer complete.

Apple, Atari, IBM PC, Franklin, Commodore VIC 20 & 64, TRS80, Osborn, and Kaypro, are regestered trademarks of Apple computer, Atari Inc., International Business Machine Corp., Franklin Computer, Commodore Electronics Ltd., Radio Shack/Tandy, Osborn Corp. and Kapro respectively.



SOFTWARE REVIEWS

inCider's Ratings

- ★★★★ Superlative
- ★★★ Above average
- ★★ Good
- ★ Not recommended Stay away

Murder on the Zinderneuf

Electronic Arts 2755 Campus Drive San Mateo, CA 94403 Mystery game Any Apple, 48K \$40

 $\star \star \star$

A murderer lurks aboard the luxury dirigible, Zinderneuf. You, a world-famous detective, must expose the villain in the 12 hours before the airship's scheduled arrival in New York. Witness Murder on the Zinderneuf, Electronic Arts' tantalizing first entry in the whodunit genre.

Choose a detective from a gallery of eight sleuths. Pick from the likes of Harry Hacksaw, Agatha Marbles, and Chief Inspector Emile Klutzeau. Next, you find out that one of the Zinderneuf's 16 passengers is dead.

The remaining passengers wander through the lounge, kitchen, cabins, and corridors pictured on screen in a structural diagram of the Zinderneuf. You may use a joystick or the keyboard to amble among the characters.

To uncover the murderer, it's necessary to extract information from the passengers. Each detective has five personality characteristics for interrogation. For example, detective Jethro Knight's bearing can be forceful, seductive, friendly, polite, or naive. Characters answer up to three questions, depending on the detective's demeanor.

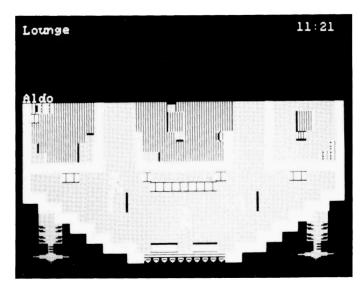
In one scenario, Harry Hacksaw's violent interrogation of librarian Hester Prymme revealed vital data about a sadistic cult. The same approach didn't work on Hungarian aristocrat Anton Peste, who responded, "Sir, I do not desire your company. Leave me."

After you enter a room, you may uncover a tuft of carpet, piece of hair, sample of dirt, Olympic gold medal, or other clues as evidence. Motive clues, like a plane ticket, diary, or insurance policy, are found in the same rooms as ordinary clues.

When you think you know the killer's identity, you may "bump" into that character and accuse him or her of murder. If the suspect is the murderer, and believes you have sufficient evidence, the character will confess to the deed. Otherwise, the character will refuse to answer questions for the rest of the game. If no one has confessed by the time you arrive in New York, you may advise the city police to apprehend one passenger in the "final accusation."

The game's superior quality is shadowed by the smoothly scrolling hi-res diagram of the Zinderneuf and its adequate graphics. Beneath the game's nondescript appearance lies a fascinating simulation that is different each time you play.

Murder on the Zinderneuf introduces a limited artificial intelligence not found in computerized derivations of the board game, Clue. The outcome depends not only on the player's deductive reasoning, but also his or her



Hunting for clues and suspects aboard the dirigible Zinderneuf.

verbal interaction with a host of suspects including a magician, evangelist, ballerina, industrialist, burlesque dancer, anthropologist, debutante, and soldier of fortune.

Electronic Arts' program support challenges that of Infocom, publisher of the Zork series. In the manual, a character silhouette and witty biographical sketch describe each detective and passenger. Thanks to the program, design, and story line, Murder on the Zinderneuf offers outstanding entertainment.

> Steven Williams Chester, NJ

Dollars and Sense

Monogram


8295 South La Cienega Boulevard Inglewood, CA 90301

Financial management Apple //c, or //e with 128K \$100

 $\star \star \star \star$

Dollars and \$ense is an excellent money-management system that helps you keep track of and make sense of your home or small-business finances. It's an electronic financial environment into which you can enter all kinds of money and credit transactions, and from which you can observe, using a variety of reporting and graphing capabilities, summaries and trends based on your entries. If you're willing to invest the time and effort necessary to master its many features, you'll find this package to be more than an automated checking account.

You can enter transactions into up to 12 separate checking accounts and 120 budget categories-more than adequate for general home use, but limiting to businesses tracking 100 or more clients. Dollars and \$ense also provides three predefined account sets (household, business, and tax preparation) which can be used as is, changed, or added to. All other accounts are labelled by categorychecking, asset, liability, income, expense, or miscellaneous. You can, if you prefer, prepare an account set from scratch. This program can also flag tax deductible expenses for later recall, apportion transactions over



several different account categories, edit or change information at almost any point, and reconcile your checking account records with the bank's.

The program stores account data on separate data disks. You can put additional data onto extension disks, and must do so if the number of transactions exceeds 2000 (the capacity of each disk), or when you are starting a new year. Every category must have a specified beginning balance; if you're creating a budget, the monthly amount you wish to budget for that account is optional.

Dollars and \$ense uses several techniques to keep keyboard entry to a minimum: the arrow keys, a mouse, or menus. The program also tries to anticipate some of your choices. For instance, it displays checks sequentially, and dates are based on your last entry. Press the return key or click the mouse's button to accept the information and make the cursor jump to the next item. You will have to enter the transaction description and the check amount fields, however, from the keyboard.

To reduce confusion as you learn and experiment, an extensive help feature provides information on each option. Pressing the open-apple key with a particular key from the screen you are viewing will bring forth several lines of helpful text. If the on-line facility isn't sufficient, check the manual.

Using the report format you can track year-to-date totals or compare actual against budgeted expenditures. The graphics option lets you compare accounts using a variety of bar-chart presentations. The entire program comes on a double-sided disk. The "Booter" side to start up the program is copy protected, but you can get a back-up copy by mailing in the registration card. The other side contains the system program, which can be copied. If you don't mind constantly flipping floppies, the program will run on singledrive systems. A second disk drive, though, is highly recommended.

The manual is easy to follow. The first section prompts you through the set-up procedures, and a 21-page tutorial helps the novice explore the program features. Another section suggests various applications for financial management tasks such as client billing and credit card management. The manual also explains how to use the various reporting and graphing capabilities. Rounding out the manual are a glossary and several appendices. ■

Paul DiBara Rockland, MA

Blazing Paddles Take 1

Baudville

1001 Medical Park Drive S.E. Grand Rapids, MI 49506 Graphics and animation Any Apple II \$50 Blazing Paddles, 48K, requires input device \$60 Take 1, 64K


 $\star \star \star$

You oughtta be in pictures, and two new graphics tool kits are here to help you find your first big break. Blazing Paddles and Take 1 represent a new generation of software that draw illustrations and animated graphics on an Apple computer.

Commercial artists frequently use clip art when they construct an illustration: Blazing Paddles similarly uses your hi-res images as part of a drawing through a cut-and-paste operation. Ten shape-table files, each with about 12 images, make up a library of animals, trees, buildings, geometric shapes, music symbols, and musical instruments. A shape-table image may be rotated in 45-degree increments or flipped left or right before you include it in the drawing.



<u>SOFTWARE</u> REVIEWS



Fully animated shuttle mission demonstrates Take 1.

"Cutting" is done by enclosing part of your image within a rectangular window and then copying it into a memory buffer. "Pasting" involves recalling the image from the memory buffer and redrawing it at other locations, or copying it onto a disk as an Applesoft hi-res picture file for use in another picture.

Other features of Blazing Paddles are similar to the Micro Illustrator software which accompanies the Koala-Pad. Both programs draw dots, lines, circles, and boxes with several weight brushes and different colors. They also perform color fill, type text within a picture, and save or load picture files on disk. Blazing Paddles, however, can also handle spray painting, control variable width ovals, and mix colors to produce more than 200 colors and textured hues. The software includes an "Undo" command that cancels your last graphics operation and gives you the chance to experiment with various graphics effects.

This program can use any one of five graphics input devices: a mouse, a graphics tablet, a touch pad, a joystick, a trackball or similar paddle port device, or a light pen. You must use one of these devices because there is no provision to move the cursor with keyboard controls. Blazing Paddles includes printer drivers for 11 different printers and 15 printer interface cards.

The documentation is very well done, and the easy-to-use program contains useful, new features. For example, it can use a variety of graphics input and printing devices as well as cutting and pasting of graphics images.

Take 1, an animated film maker's tool kit, creates and shows a motion picture on your Apple. The procedures are similar to conventional animated film making: Individual picture frames are prepared with actors (animated objects) and a sequence of frames record each actor's actions. Action sequences combined with text, sound effects, and background graphics produce specific scenes. The scenes are then linked with special effects to make a movie. The finished version is shown using your computer as the projector and the CRT as the screen.

Take 1's art starts out as standard Apple hi-res pictures. You can create these pictures with Take 1. Blazing Paddles, or any program that produces standard Applesoft hi-res picture files. If you already have hi-res pictures or shape tables on disk, you have a head start in making animated movies.

Animated objects, called *actors*, are made by cutting out snapshots from hi-res pictures. An actor can be a single snapshot or a sequence of several snapshots that depict movement, such as someone walking. These movements may be recorded and saved as "actions" that are used repeatedly while shooting "frames."

A snapshot of an object may be saved as a *sprite*—an object without its background. The area between the

Circle 49 on Reader Service Card.

shape outline and the cut frame is transparent. You can also create sprites with transparent windows or holes inside the shape.

A scene is a series of frames that use one background, like in a play or film. Each scene may contain different elements: actors, text, sound effects, and pauses. Three type fonts print text which can be animated in scenes.

A "movie" is made from one or more scenes spliced together using fade-ins and fade-outs like sweeps, scrolls, splits, shrinks, dissolves, and checkerboard effects.

Menu-driven routines in Take 1 direct the required editing operations. Impressive animated films may be produced, but their length is limited to only a few minutes because of the Apple II's memory and disk storage limitations. A well-designed program, Take 1 can be used for teaching and demonstrating animation techniques as well as preparing brief, animated sequences.

Blazing Paddles and Take 1 offer significant improvements over earlier drawing and animation software for the Apple. Blazing Paddles, like a manual set of illustrator's tools, can be enjoyed by users of all ages. Take 1, however, requires greater patience and planning, because you must create and coordinate multiple images. It may be a long way from a set of tools to a finished graphics product, but Blazing Paddles and Take 1 provide realistic, useful tools.■

> Allan Schmidt Concord, MA

Mind Prober

Human Edge Software

2445 Faber Place Palo Alto, CA 94303

Personality evaluation Any Apple II, 48K \$49.95

 \star

Those beautiful green eyes mesmerize, lure you. Mind Prober tastelessly promises to get you into her psyche. Touted as "personality software that lets you see people as they really are," Mind Prober does no such thing. Rather, it lets you see people as you see them. The program is based on your impressions of other people fleeting glimpses that are at best partially correct; at worst, dangerously inaccurate.

The theory behind Mind Prober comes from the Human Edge school of pop psychology which advocates "I'm okay; I'm okay." Two-thirds of the manual is called Reading Others, a section that teaches you how to get what you want from someone.

If you glance at the extensive bibliography (77 references), you'll be impressed. Closer scrutiny reveals that all but a handful of the citations are written by one of Mind Prober's three developers. My confidence began to wane before I booted the disk.

Mind Prober's theory should be taken with the proverbial grain of salt, but the software is well-written and easy to use. Before you use your computer to psychoanalyze your friend or boss, you must enter the person's sex, age, and name.

On the monitor, you'll see a sevenscreen list of 66 adjectives that represent personality traits ranging from "achieving" to "kind" to "wary." You must indicate whether you agree or disagree with the qualities given your subject. If you agree, press the left-arrow key; if you disagree, press the right-arrow key. If you change your mind, press P to return to the unwanted answer. For assistance, press H to get limited help.

Once you complete the assessment process, the information is stored on the program disk, which has room for eight assessments. Afterward, you can eliminate one person and probe another.

Mind Prober's strength is its report generator. When you select the Reporting the Results option, the program seems to hang as it evaluates your responses to the descriptive words. The report concentrates on the following areas: relationships, attitudes toward work, coping with stress, personal interests, attitudes toward sex (attitudes toward school for those under 18), and what makes your subject tick.

Though the reports seem professional, objective, and convincing, remember that the software hasn't

.....

, , *i*





Mind Prober entertains, but don't take it seriously.

probed your subject's mind—you have. You'll find it uncanny that the reports don't contain the adjectives you indicated in the assessment section. Your inputs are conceptualized instead. The value of the program depends on how well you understand the person. You might ask why you need a program to tell you what you already know.

Still, Mind Prober is entertaining.

My friends and I had fun when we analyzed ourselves, relatives, and mutual acquaintances.

Don't take Mind Prober seriously. This program, like a Ouija board, is best classified in the entertainment category.■

> Cynthia Field Wakefield, RI



The Incredible Laboratory

Sunburst Communications 39 Washington Avenue Pleasantville, NY 10570 Logic game \$55 ★★★

The Incredible Laboratory, one of a software series on problemsolving, is a fine program that develops children's note-taking skills. While designed for the young, adults will also find The Incredible Laboratory fun and worthwhile.

The program has three ability levels, each with two modes called Play and Challenge. In the lowest-level Play mode, you choose chemicals that go into a beaker to produce a colorful monster. Then you must figure out which chemical produced which body part. The chemical names, alien oil or fuzzy mold, for example, are descriptive and give clues to what parts of the monster they form.


In the Challenge mode, each of two players chooses chemicals and then must figure out which one of three monsters on-screen those chemicals created. When you pick the right monster, the imposters fade away to the sound of a fanfare.

The Apprentice and Scientist levels each have two sublevels, which have, in turn, their own Play and Challenge modes. As an apprentice, you must choose among more chemicals. When you're a scientist, the chemicals produce different monster parts each time.

The fascinating point about playing The Incredible Laboratory is that you don't realize you're learning skills. One 12-year-old first commented, "I consider The Incredible Laboratory more of a game than a learning tool." However, later on she observed, "When I created monsters I wrote down the mixtures I used and was able to discover what chemical did what." She increased her problem-solving skills while having fun. What better way is there to learn! Sunburst Communications has produced a winner.■

> Bonnie Fox Merrimack, NH

SOFTWARE REVIEWS



Learn cause and effect in The Incredible Laboratory.

Ramdrive e/c

Precision Software

6514 North Fresno Street Milwaukee, WI 53224

Utility Apple //e or //c \$29.95

 $\star \star$

Disk drive emulation packages for the Apple //e and //c are programs that, when executed, let you use the auxiliary memory as you would a disk drive; that is, the memory card performs disk operations. But, instead of slot 6, slot 3 is specified for saving and loading programs. All other normal disk commands, except INIT, are active and will perform as always.

Ramdrive e/c is a no-frills program that performs the basic job of disk emulation adequately. BRUNing the program disk's short binary file called RAMDRIVE initializes your Ramdrive. Pressing the open-apple key while setting up the Ramdrive energizes the audio indicator and provides an audible click every time a disk sector is written to or read from the Ramdrive. I couldn't find a way to deactivate this indicator short of turning off the computer. If you don't use the audio indicator, a visual indicator—an inverse R or W appears in a corner of the screen.

Several Pascal files, included with Ramdrive, let you use the auxiliary memory as a pseudo-drive with Pascal. While I don't use Pascal, the instructions for using Ramdrive with Pascal seemed simple and easy to execute. I do use CP/M, however, and was disappointed that the menu item "CP/M RAMDRIVE //e" wasn't present on the program disk, but must be bought separately from Precision Software.

The original disk, when booted, shows a product logo. Then it displays a nine-point menu: Most of the menu choiceslet youread the documentation file on the screen. One choice prints the documentation; another copies the Ramdrive program to another disk. One program on the disk, SPEEDOS, is a public-domain program. It speeds up disk operations, although the instructions point out some limitations (including the disabling of the INIT command) when SPEEDOS is enabled.

Another program, COPY ALL FILES, uses FID to automatically transfer all files on the disk to the Ramdrive. It works rapidly and, after the proper hello program gets it going, it performs without trouble. A third program, RAM-COPY, makes disk copies like the COPY-A program, but reduces disk swapping for single drive owners.

The instructions properly warn that using RAMCOPY disables Ramdrive and destroys any programs saved there, so, when you are done, you must copy any files on the Ramdrive that you want to save to a disk in one of the regular disk drives or else your file will be lost. FID is about the only way to do Circle 185 on Reader Service Card.



OUR REFERENCES: We have been selling computers since 1977 and in computer Mail Order since 1980. Our bank is: First Fidelity, West Milford, N.J. D&B listed.



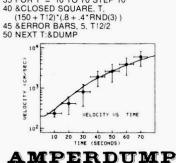
AMPERGRAPH is a powerful, easy-to-use relocatable graphics utility for the Apple II + /e/c. AMPERGRAPH adds twenty-two Applesoft com-mands that allow effortless generation of profes-sional-looking plots of scientific or financial data. All of the necessary scaling and screen formatting is acof the necessary scaling and screen formatting is ac-complished with just a few, simple Applesoft lines. Unlike most other plotting systems for the Apple II

which are stand-alone systems, the AMPERGRAPH utility provides extended BASIC graphics language macros that you can use directly in your own Applesoft programs. The additional commands are &SCALE, &LIMIT, &AXES, &GRID, &FRAME, &LOG X, &LOG Y, &LABEL AXES, &LABEL, &VLABEL, &CENTER LABEL, &CENTER VLABEL, &DRAW, &PENUP, &CROSS, &OPEN SQUARE, &CLOSED SQUARE, &OPEN CIRCLE, &CLOSED CIRCLE, &ERROR BARS, &DUMP (to dump the graph on a Silentype printer) and & DUMP (to link with AMER-DUMP, see below).

\$45.00

- SAMPLE AMPERGRAPH PROGRAM LISTING:
- 10 &SCALE, 0, 80, 80, 13000 15 LX\$ = "TIME (SECONDS)":LY\$ = "VELOCITY (CM/SEC)"
- 20 &LOG Y: &LABEL AXES, 10, 10 25 LABEL\$ = "VELOCITY VS. TIME":&LABEL, 30,
- 200
- 30 FOR T = 0 TO 80:&DRAW, T, 150 + T12:NEXT T 35 FOR T = 10 TO 70 STEP 10





AMPERDUMP is a high-resolution graphics dump utility which can be used either in menu-driven mode, or directly from your Applesoft program, with, or without AMPERGRAPH. The following printers will work with AMPERDUMP: Apple Dot Matrix, Imagewriter: Epson; Gemini; NEC PC-8023A-C; C. Itoh 1550, 8510A/B, 8600; Toshiba 1340, 1350. AMPERDUMP offers many features which are not available in other graphics dump routines:

- Horizontal magnifications: 3 to 12, depending on
- printer. Vertical magnifications: 2 to 9, depending on printer
- Horizontal and vertical magnifications can be specified independently. . .-

2	\$40.00
 Adjustable horizontal tab Compatible with AMPERGRAPH 	 Easy to use Relocatable
Normal / Inverse dumps	Fast

The AMPERGRAPH and AMPERDUMP graphics utilities require an Apple II + /e/c. The AMPERDUMP utility requires one of the following interface cards: Epson. Apple. Graphic: Iterational and a second secon Epson, Apple, Grappler, Interactive Structures, Mountain Computer, Epson Type2, Tymac, or Microbuffer II, Tackler, Microtek, Printerlink, Super Serial

PERGRAPH and AMPERDUMP are available from your dealer or order direct. Include \$2.00 for shipping and handling; Wisconsin residents add 5% sales tax.



SOFTWARE REVIEWS

this, but it's quite inconvenient, especially if you want to copy the files back onto the original working disk. If you use the global copy command without prompting, the program copies the files of the same name that it finds on the target disk, which includes all the files you started with. I tried using the COPY ALL FILES program in reverse but it didn't work.

Besides the obvious benefits of saving and loading program files, it's possible to EXEC files from Ramdrive and to access the drive from within a running program. Protected software won't work with Ramdrive, but any program you use that doesn't use a protection scheme would benefit from the disk access speed of Ramdrive.

The instructions for setting up a turnkey disk are adequate, and the turnkey disk works fine. Clearer steps could have been presented, however, for the new computer user.

Ramdrive e/c is the choice if you want to use a pseudo-drive with Pascal or if you have more than 64K of auxiliary memory that you want to use as your pseudo-disk drive. The extra memory cards that are sold, however, are different, and the Ramdrive e/c might not work with the card you have. Call the vendor to find out.

> Kenneth S. Close Cincinnati, OH

Value/Screen

Value Line

711 Third Avenue New York, NY 10017

Stock analysis Any Apple II Plus or //e, 64K, 80 columns, two disk drives \$95

 $\star\star\star\star$

alue Line is a well-known service that provides the investor with facts about companies worth investing in. It publishes a weekly booklet, crammed with opinion, history, trends, and the latest information. The booklet provides thousands of data points about each company, enabling in-depth research and informed decision-making.

Value Line has just introduced Value/Screen-an Apple investor's dream-to provide, in the software mode, monthly top-of-the-line data about 1650 companies. With Value/ Screen you can access 32 items of key information on each company easily, winnowing down your investment possibilities step-by-step. A glossary, the ticker symbols, company name codes, and the industry classifications are included in the program.

The Value/Screen package contains three disks: the program disk, a portfolio disk (where you keep your information), and a data disk (mine was labelled "August 1984"). Every month for the next 12 after you purchase Value/Screen, you will get an updated data disk from Value Line. As soon as they receive proof of purchase, they send the current disk.

You hardly need the manual since the on-screen instructions are simple. The main menu displays your basic options. The menu of 32 criteria on file about each company is the other primary screen. You might ask which companies have annual sales greater than X. From the resulting list, you could narrow the field further to those that have a current price-earnings ratio greater than Y and less than Z. You can also combine up to nine criteria for each pass through the list. Value/ Screen will tell you how many companies it has found that meet your criteria, storing their names in memory. Then you go back to the main menu to ask for a report.

The report can be as simple as an alphabetical listing of all the matching companies, or you can call for up to seven columns of data, from the 32 data points filed about each company, sorted by any one of the criteria. Display the data on the screen or on your printer. If you would like to see the same company list with different data points, just order it up.

A nice extra is the Portfolio Analysis and Management option. This lets you load your own portfolio (or up to 20 dummy ones, if you like to play "what if') and generate a status report every time you get the update disk from Value Line.

Value Line is an old and trusted name in both stock market reporting and opinion. The lists of selection criteria they chose to include in Value/

Screen are those that most experienced investors use as the top-line factors. Value/Screen is not for the "barber shop" investor, but offers much power to the beginning serious investor. Value/Screen is a good program, easy-to-use and well-presented, that may make your fortune.■

> Archie Mason Stamford. CT

Halley's Comet

American Only 13361 Frati Lane Sebastopol, CA 95472

Astronomy program Any Apple II, 48K \$49.95

 $\star \star$

The full moon brings on all sorts of reported craziness, but did you know that in 1910, an Oklahoma religious sect tried to sacrifice a virgin to Halley's comet? The comet returns early in 1986, and you should be prepared for more cosmic nuttiness. Bone up on your galactic knowledge with Halley's Comet, a software package that will help you locate and plot the comet's course. Serious stargazers, however, will want more detailed charts and information.

The menu-driven programs, on a single unprotected disk, run on the Apple II computers. Six menu selections let you read the comet's history, study its orbit, plot its path, and locate it among the stars or from any point on earth.

Unfortunately, like all too many educational programs, the first three options merely provide information. The history segment presents 16 screens of text. You can't back up to a previous screen and you can't escape from the series without pressing reset. The orbital information fills one text screen and one graphics screen. The third option, the list of past appearances, is two screens long. This material could have been condensed into four book pages for a much easier and portable guide.

Since the computer's power isn't in presenting information but in interacting with the user, the remaining three



Hi-res simulation from Halley's Comet.

options are an improvement over the first three.

Option 4 plots the orbit of Halley's comet. Through on-screen instruction, the program helps you calculate the comet's position, orbit, and celestial coordinates (right ascension and declination) on a given date. You may also choose one of three scales for your solar system diagram which will show the sun, Venus, Earth, and Mars, but not their respective orbits. Plotting the orbit can take up to four minutes, depending on the selected starting date, and you can't back out of the plot without pressing the reset key. Unfortunately, in this segment, a program bug produces an illegal quantity error message in line 53 if the program tries to plot near the edge of the screen.

Option 5 pinpoints Halley's comet among the stars. You may plot the path of the comet for the 1986 appearance on an all-sky star chart, or you may plot the comet's position in a smaller area of the sky. The all-sky plot takes three minutes, and you can't back out. This plot is always the same and there seems to be little reason to put it on a computer screen instead of on a printed chart.

The last option, and the most useful, requests that you specify a date, time, and location so the program will draw a diagram that shows the comet, sun, moon, and planets in position given your horizon. Drawing the diagram takes a few minutes if you want the program to include stars. This function can't be duplicated in any book and justifies the purchase if you journey to a different latitude to trail the comet.

Dabblers in astronomy may want Halley's Comet, but if you're serious about observing Halley's comet you'd do better to read books and magazines that have been recently published on the subject, especially if your supply of \$50 bills is limited. ■

> Mike Seeds Lancaster, PA

Circle 281 on Reader Service Card.



"TermExec does a lot for the money." InCider

A total communications resource, Term-Exec lets you talk with any other phoneaccessible computer...mainframes, information services, or micro-based Bulletin Board systems. A lot for \$95.00 with our money-back guarantee. American Express, Visa & Mastercard accepted. Write or call today for more information and our free brochure.

Quinsept, Inc. P. O. Box 216, Dept. IC Lexington, MA 02173 / (617) 641-2930 Bulletin Board (617) 863-0282

The Number One, Best Selling, Expandable Ram Card for the Apple Is **RAMWORKS**[™]



A Few Reasons Why!

It's Appleworks' Best Friend

A 64K RAMWORKS will add 46K to your available desktop memory, a 128K RAMWORKS will add 91K, a 256K RAMWORKS will add 182K, and 512K RAMWORKS will add 364K and a 1 meg RAMWORKS will give you nearly an 800K DESKTOP. But RAMWORKS does more than just increase the desktop memory (as if that weren't enough). With RAMWORKS, Appleworks will be able to run up to 20 times faster. And now only RAMWORKS does this all automatically with no need for any optional software. Appleworks is a very large program. So large, in fact, that it won't all fit in a 128K Apple, so Appleworks has to constantly go back to the disk drive for more data. When you have a RAMWORKS card, you can have enough memory so that the entire Appleworks program can be loaded into the computer. This greatly increases the speed at which Appleworks operates because the disk drive operates at 300 RPM. RAMWORKS operates at the speed of light!

It's Compatible

The simple fact is that RAMWORKS is compatible with more off-the-shelf software than any other RAM card. RAMWORKS is 100% compatible with ALL software written for the Apple 80 column and extended 80 column card. Additionally, RAMWORKS can emulate other RAM cards so software written for other cards will run without modification. Software written for RAMWORKS will not work on other cards. We can emulate others, but others can't emulate us.

It's Easy

RAMWORKS just plugs in and clear instructions show how to plug more memory chips into RAMWORKS as your needs increase.

It's Popular

Popularity translates into great software support because software companies can't support all RAM cards, they can only support the ones their customers are likely to own.

It's Reasonable

Applied Engineering's years of experience and wide product line really pays off, and because of our high sales levels we buy most of our I.C. chips factory direct. So don't let our low prices fool you, they're caused by high volume production. That's why we can offer the most memory for the least money.

It's In Color

For only \$129 an RGB option can be added to RAMWORKS to give you double high resolution color graphics and sharp 80 column text on any Apple compatible RGB monitor. The RGB option does not take up another slot, but rather it plugs into RAMWORKS. You can order the RGB option with your RAMWORKS or add it on at a later date.

It Corrects Mistakes

Let's say you bought some other RAM card (and that's a mistake) and your RAM card is not being recognized by Appleworks, Advanced VisiCalc, FlashCalc or other programs and you want RAMWORKS. No problem. The memory chips on the card that you have now, which is where most of the money is, can be unplugged and then plugged into the expansion sockets on RAMWORKS.

It's Got It All

- 2 80 Column Text ☑ Double high resolution graphics (with or without RGB option)
- ☑ User Expandable to 1 Megabyte
- D Can Use 64K or 256K RAMS in any combination
- M Adds Memory to Appleworks
- Accelerates Appleworks
- 100% Compatible with All IIe software
- RAM Disk software available, compatible with PRO-DOS, DOS 3.3, and PASCAL (\$29.00)
- ☑ RAM Disk available for CP/M (\$29.00)
- Visicalc preboot available (\$29.00)
- ☑ RGB option
- I Takes only one slot ☑ 3 year no hassle warranty

 Ramworks™ with 64K Installed
 \$179

 Ramworks™ with 128K Installed
 \$249

 Ramworks™ with 256K Installed
 \$399

 Ramworks[™] with 512K Installed \$649 Ramworks™ with 1 MEG Installed......\$1199 RGB Option (can be added later)..... \$129 Call (214) 492-2027 9 a.m. to 11 p.m. 7 days a week or Send check or money order to: P. O. Box 798 Carrollton, Texas 75006 MasterCard, Visa and C.O.D. welcome. No extra charge for credit cards. Texas residents add 51/8% sales tax. Add \$10.00 if outside U.S.A.

When you want to expand your IIe's memory and make Appleworks and other programs have more memory and go faster, why not do what Apple computer does, call Applied Engineering and ask for RAMWORKS.



HARDWARE REVIEWS

inCider's Ratings

- $\star \star \star \star$ Superlative
- $\star \star \star$ Above average
- ★★ Good
- ★ Not recommended Stay away
- The Sider

First Class Peripherals

P.O. Box 6187 Lehigh Valley, PA 18001 Hard disk drive Apple II Plus and //e \$695

 $\star \star \star \star$

he Sider, a high-capacity massstorage system for the Apple II, provides outstanding performance at a very reasonable price. Anyone limited by the Apple's modest, 143K-perdisk storage capacity will appreciate having The Sider's 10 megabytes of storage (the equivalent of 70 standard floppies) at his fingertips. In addition, The Sider supports the most popular operating systems and programming languages used on the Apple, so almost any application can use this extra storage. Best of all, the system is priced less than most dual floppy-disk units, and far less than comparable mass-storage devices.

Installation and Set-up

When The Sider was delivered to me, it was suspended by foam blocks, safely isolated from the outer carton. It was refreshing to see that the manufacturer took a few extra steps to assure the product's safe arrival.

A circuit card installed in slot 7 connects the unit to the Apple. A ribbon cable leads from this card to a connector box, which you mount onto the computer's rear panel, and The Sider's main cable attaches to this box the complete connector assembly protruding about 5 inches from the rear of the computer. If you require extra storage, you can chain two Siders together. In that case, a cable is routed from the rear of the first Sider and attached to the second.

The unit stands just 7½ inches high, with a width of only 3½ inches. Lengthwise, though, The Sider needs a bit of room, measuring 16 inches front-toback, with another 5 inches necessary for the cable assembly on the rear. Its white, textured cabinet is vented along the top and bottom for cooling. Aside from a rear-mounted power switch, the unit has no adjustments or controls. A single lamp on the front panel indicates the unit is reading or writing data, and the motor produces only a soft whirring sound.

Every part of the system—The Sider itself, the controller card, and connecting cable—has an unmistakable feel of quality. First Class Peripherals chose premium-grade parts for everything from hardware on up. When small things look this good, you feel confident about the components inside the case, which you can't see.

Operating Systems

The Sider supports four of the Apple's most popular operating environments: DOS 3.3, ProDOS, CP/M, and Pascal. You can set aside as much, or as little, disk space as you wish for each system, or you can choose the default settings—roughly one quarter (about 2.5 megabytes) of the disk's



storage capacity for each system.

The DOS area is broken down into three large volumes of 1600 blocks each (the size of three standard floppies), and nine smaller volumes of 560 blocks each. All of The Sider's DOS 3.3 data is accessed through slot 7, drive 1 of the Apple. Although the storage capacity of each large volume is much greater than that of a floppy disk, the maximum number of files per volume, 106, remains the same. You can change the number of large and small volumes during the set-up process to suit specific needs.

The ProDOS portion appears as two separate volumes-/Hard1 and /Hard2each with 2432 blocks; this default size can be increased or decreased. You can access the volumes either by name or as slot 7, drive 1 and slot 7, drive 2. The directory and subdirectory structure of ProDOS is especially helpful when using mass storage devices.

I loaded AppleWorks into the Pro-DOS portion of The Sider and found the two to be an ideal combination. There is enough room for any data files you're likely to need, and The Sider's speed enhances many of AppleWorks' normally sluggish commands.

Four volumes-4, 5, 11, and 12comprise The Sider's Pascal area. The unit treats the floppy disks (normally volumes 4 and 5) as volumes 9 and 10. Pascal installation is more involved than that for DOS or ProDOS, and re-

"With the right software, you can do almost any task without touching a floppy disk."

quires careful adherence to the manual's step-by-step instructions.

I was disappointed when I tried to install CP/Monto The Sider. Even though I had allocated space on the disk for that system, the installation utility supports only Microsoft CP/M 2.23 and PCPI CP/M. My system uses a Microsoft Premium Softcard //e, which requires CP/M 80, version 2.25. I called First Class Peripherals to see if there was some way around the problem, and was informed that an installation driver for the newer version of CP/M was in development but not available as yet. When CP/M is installed properly, The Sider promises four volumes-addressed as disks A:, B:, C:, and D:-of 608K each in its default configuration. The floppy drives in slot 6 will be seen as drives E: and F:.

Operation

Once the system is installed and configured, it's delightful to use. The

computer boots directly into the hard disk; no floppy disk is required. In fact, with the right choice of software, you can do almost any task without ever touching a floppy disk, and in a fraction of the time. I loaded a 115-block BASIC program from The Sider in just under ten seconds; the same program takes 29 seconds to load from floppy. Catalog listings appear almost immediately, and text files move on and off the hard disk swiftly.

For initial start-up, First Class Peripherals recommends that you wait a few seconds after you first turn on The Sider, then apply power to the computer itself. Almost immediately, a menu appears from which you select the desired operation: proceed into any one of the four operating systems, boot a disk in slot 6, run The Sider's support utilities, or quit and park the heads for transport. The start-up menu also appears whenever you re-boot the computer from the keyboard.

Software Utilities and Support

The software utilities supplied with the unit include FCP's FID, a version of Apple's File Developer routine enhanced to support The Sider's multiple-volume structure. This program makes it easy to transfer programs and data files between different DOS volumes on the hard disk, as well as to and from a floppy. The Sider also provides a complete diagnostic routine to check out all parts of its system.


Circle 31 on Reader Service Card.



94 inCider April 1985

Circle 67 on Reader Service Card.

Attention! State of the Art [®] software users with Apple II, Ile your program can run 3 to 4x faster with our Speedup System



 $\langle N \rangle \langle O \rangle$

The Lobero Building P.O. Box 2342 Santa Barbara, Ca. 93120 (805) 966-1140

PERSONALITY PADFILE This is a new self-analytic program that is astucie in its accuracy at determining one's personality dynamics. This will give you some buildiant insights new thoy our ratily are. No matter what kind of personality analysis you have taken before, you will agree that this is the best. This program also includes useful functials on understanding personality growth and development. 5:39,50

ASSERTIVENESS TRAINING This new program gives you the help to become the person that you have always wanted to be. First there is an analysis to ottermine how assertive you actually are. Then the an of asser-tiveness is clearly defined with turbrais dealing with all major aspects of being assertive 'You can serie wan now to ay. 'Now intitud tealing guilty.' Sage of the series of the series

INTINACY. THE ART OF COMMUNICATION This program is an individual tool for understanding and evaluating your relationships. The pro-gram allows your to goen the doors of communication and develop its services near teationships and identify problem areas and significant issues. This program hakes you steep by store transmis-and identify problem areas and significant issues. This program hakes you steep by store for more to make that its all important contact to working out old relationship problems. \$3950

ON BECOMING A HERO

ON BECOMING A HERO localitying one s value system is the most important growth process with which a leenager must deal ON BECOMING A HERO is a tool for this process. It helps young people clarify which like values are most important, and enables them to choose their most cleans deal deals. As given are programs for evaluating both character and maturity. There is seen a part which allows sets problem sover. This program is an usual to all tenagers as one of here essential like poor es-timation. The process of the set of the problem sover. This program is an essential like poor essential to be set of the s

THE SCAREDY-CAT erience of fear. This program is a story to help the child deal The SCAREUT-CAI A part of normal childhood is the experience of lear. This program is a story to help the child d with his lears. The concepts presented are both psychologically sophisticated and delight isomple We cannot make a child multite any more than we can make at lower gow. What we c do is provide the best possible environment for his growth. This program is part of such an a

STRESS MANAGEMENT In this age of STRESS from every factor of our life, dealing with this problem is of the utmost im organizer. Many of lour physical aiments are simply a result of life stress and not knowing how to deal with it effectively. This new program defines exactly what stress is and what causes it measures the stress in your life graphs. It and helps to deal with this causes. This program gives you all this information and more, to reduce the stress in your life

ALL PROGRAMS FOR THE APPLE II, II+, IIe. Check or money order must accompany your order inn credit cards, please). Add \$1.50 for shipping on any size order. From California add 6% sales tax

PSYCHOLOGICAL PSOFTWARE 4757 Sun Valley Road • Dei Mar, California 92014 (619) 481-4182

A back-up utility makes archival records and restores data to The Sider if necessary. This routine supports all but the ProDOS section; back-up there is done with ProDOS' own file utilities.

FCP provides toll-free telephone support for Sider users. I called the number several times for technical information, and found the staff to be friendly and informative. Support like this is an important fact to consider whenever buying a product by mail order.

The Sider carries a one-year warranty on both parts and labor. After the first year, FCP will repair the unit for a fixed rate of \$150. The manual provides a very thorough diagnostic checklist to help you locate the cause of any trouble that may arise.

Overall Impression

The Sider is one of the nicest accessories I've ever used with an Apple II. I operate an electronic bulletin board, so my equipment remains on 24 hours a day; through four full weeks of nonstop operation, The Sider never let me down.

The Sider's \$695 retail price is less than the cost of an Apple DuoDisk. Comparing The Sider to Apple's 5megabyte ProFile hard disk is no contest: The Sider costs half as much, stores twice the data, supports more operating systems, and is much more convenient to use.

In short, First Class Peripherals' Sider is a first-class peripheral by any-

one's standards. It has that rare combination of modest price and top-rate performance. I recommend it highly for any serious user.■

> W. Charles Doherty South Dartmouth, MA

SpeeDemon

McT

1745 21st Street Santa Monica, CA 90404 Speedup card Apple II, II Plus, //e \$295

f you'd like to put your Apple in the fast lane, McT offers SpeeDemon, a peripheral board that makes the Apple II Plus and //e run up to 3½ times faster than normal.

This compact unit occupies less space in your computer than many printer-interface and modem cards. Among the 26 integrated circuits on SpeeDemon's 7½-by-3-inch real estate, you'll find the expected complement of gates, buffers, and latches, along with 8K of fast static RAM, 2K of PROM, programmable array logic (PAL) chips, and a 65SC02 microprocessor—a faster (4 MHz) version of the standard 6502 Apple microprocessor.

SpeeDemon, unlike other peripherals, affects your Apple's performance on a global scale. However, fitting it into a II Plus or //e system is surprisingly painless. Any slot will do, except for the II Plus slot 0 and //e slot 3.

How do you run a 32K program with only 8K of fast RAM, you may ask. McT's solution is to move code, as it's encountered, from Apple memory into SpeeDemon RAM and execute it there. (When reading from or writing to Apple memory, SpeeDemon slows down to 1 MHz.) PAL circuitry partitions fast RAM so the code (which may hop from one end of Apple memory to the other) can occupy adjacent bytes in fast RAM.

I tested SpeeDemon on two sample systems. One was a II Plus equipped with a disk controller, printer interface, RAM card, and Mockingboard. The other was a //e similarly configured, except for an extended 80-column card in the expansion slot and the addition of modem cards.

Because SpeeDemon is incompatible with some peripheral cards, McT has provided a self-test (a series of checks including one for memory compatibility) that works on systems with some form of game button 1. If you have the game-button capability, activate it within two seconds of turning the computer on. If all is well, in a few minutes SpeeDemon will proceed to a standard disk boot. (A II Plus without a RAM card in slot 0 will hang at test address \$D000. This is normal, but you must turn off the computer to exit the test sequence.)

Circle 168 on Reader Service Card.



RS232C Computer compatible Paper Tape Transmitter/Model 612

Stops and starts on character at all speeds, uses manual control or X-on, X-off 90-260 volt, 50-60 Hz power. 50-9600 baud, up to 150 char/sec synchronous or asynchronous; gated internal or external clock, RS 232C, current loop or parallel output, reads 5-8 level tape, 7-11 frames per character, even or odd parity. Desk top or rack mount.

Addmaster Corporation, 415 Junipero Serra Drive, San Gabriel, CA 91776, (818) 285-1121, Telex 674770 Addmaster SGAB. Downloaded from www.Apple2Online.com

For Apple II, Commodore 64, TRS 80 Color, Timex, and others. Connects to CPU bus 8 channels A/D & 8 channels D/A 1.6 µS A/D convert time. 8 bit res. Easy to program. Box8 cable available. \$220.
Software for Apple II & Commodore: SCOPE SCOPE Scope S
Commodore Scope/FT disk & manual \$100.
Timex Scope/FFT Eprom Card
(omputer (ontînuum
75 Southgate Avel, Suite 6 Daly City, CA 94015 (415) 755/1978

Circle 31 on Reader Service Card.



The board's designers have supplied two "off buttons." If you press the escape key within two seconds of turning the computer on, or later use a single POKE to the board, Spee-Demon will release the bus and lock itself in a loop. Unfortunately, there is no way to switch in and out of Spee-Demon's control during program execution.

Zipping Along

I verified McT's speed claims by running the code sequence:

\$0F00:A9 00 4C 00 90 \$9000:A9 00 4C 00 0F

A frequency-counter tap on the microprocessor-clock output read the maximum possible speed of 3½ times normal. However, this simple loop requires only one group of fetches. Large BASIC programs will operate at only 2½ to 3 times the normal speed.

SpeeDemon always slows down for disk access to preserve critical timing relationships. Other input/output block (\$C080-\$C0DF and \$C0F0-\$C0FF) access occurs at maximum speed. Fortunately, most peripherals either do not use the I/O area or employ circuitry that works easily at the higher speed.

When a slowdown is necessary, SpeeDemon provides a "speed jumper." With the jumper plugged in, access to slot 4 and slot 5 input/output occurs at normal Apple speed.

Hardware Considerations

The peripherals in my test systems worked fine under SpeeDemon's control in a number of applications. Problems arise, however, when correct functioning depends on critical timing loops, such as in communications and music applications. For example, modem/phone dialer utilities must run at normal speed. Programs that use the Mockingboard will run, but the music or speech is usually speeded up or absent. Joystick input, unfortunately, is also a timing-loop function. Consequently, games and utilities that require a joystick, a graphics tablet, or paddles can't run with SpeeDemon.

SpeeDemon's current drain mea-



sures 1.2 amps (whether or not the board is active). While //e users don't need to worry, II Plus owners using peripherals such as an 80-column card or a modem board should check present usage before taking the plunge.

Since PAL chips tend to run hotter than most integrated circuits, I checked SpeeDemon's effect on the Apple's operating temperature. After one hour with the cover on, the temperature inside the case was five degrees higher than usual.

Performance

If time is money, then SpeeDemon should top the Apple business user's wish list. It is valuable with word processors, spreadsheets, and data bases, as well as disk-filer and copy utilities. I found that, with SpeeDemon, Screenwriter II replaces a word 2.6 times faster than usual; Incredible Jack performs calculations 2.6 times faster; AppleWorks sorts 679 records 1.8 times faster; Disk Vector II sorts 97 entries 3.5 times faster; and Locksmith 5.0 copies disks 1.8 times faster. The lower figures reflect disk accesses.

For those who regularly program in machine code, note that by executing under SpeeDemon you acquire eight powerful new instructions (27 new opcodes). Fast screens (both hi-res and text) and improved keyboard response are additional benefits guaranteed to spoil programmers and business users alike.

Because of its alacrity, SpeeDemon makes most fast-paced arcade games unplayable. But it improves the performance of adventure games written in hi-res and double-hi-res graphics. Chess fanatics will especially appreciate playing against a higher-level computer opponent with less delay.

SpeeDemon suffers from having no documentation. However, its virtually transparent operation minimizes the problem. All in all, it's a very attractive package, ranking, at \$295, among the better bargains on the peripherals scene. Even where normal task execution time is only a few seconds, SpeeDemon contributes to the subtle, yet significant, difference between waiting for the computer and having the computer wait for you.■

> Jeff Hurlburt Houston, TX

DHUR UP 1047			C			Printers	
Software Our Price	PROG	KAN	3	riu.	S	APPLE ImageWriter ImageWriter (Wide Carriage)	565.00
CIA Files (Best Disk Utilities!) . 48.00 Copy II Plus - Central Point 22.00 Locksmith 5.0 - Omega 68.00		New Sbowroom: Ext				Scribe Printer BROTHER HR-35	
49.00 Copy Master II 128K w/Gr. Dump 99.00 Wildcard II - Central Point 99.00	Stationhouse Square, 2	2505 Main Street • Stra	atforc	l, Connecticut 0649	7	DYNAX DX-15XL DM-40	379.00
Replay II - MicroAnalyst 80.00	Corporate and	School Purchase	Ora	ters Accepted		EPSON FX-80 +Call	
Macintosh Our Price		MonFri. 9-6; Sat. 10-	-6			FX-100 + For RX-80 F/T + Most RX-100 Recent	Call Call
Copy II Mac 25.00 DB Master Mac 117.00 Dollars & Sense 90.00 Filevision 117.00	ORDERS O	NLY 1-800-	27	2-3201		LQ-1500 LOW LOW JX-80 Prices!	Call
Helix 249.00 Home Accountant 62.00	I OLL FRI Inquiries & Conn	. residents call (203) 3	78-36	62 or 378-8293		JUKI 6100 6300	399.00 769.00
Mastertype 31.00 Microsoft Basic 90.00 Microsoft Chart 78.00 Microsoft Multiplan 119.00	•		-			OKIDATA Microline 82A Microline 83A	309.00 549.00
Microsoft Word 119.00 PFS: File Report Combo 117.00	υριά	o 50% off		elali		Microline 83A Microline 92S //c/Mac/Lisa Microline 92P Microline 93P Microline 84P	429.00 359.00
Sargon III	MACINTOSH COMPU APPLE //c, //e COMP	TERS	• • • •		Call Call	PANASONIC	
Think Tank 82.00 Typing Tutor III 37.00	LOWEST PRICES ON	EPSON PRINTERS	.		Call	KPX-1090 KPX-1091 KPX-1092	299.00 439.00
Entertainment Our Price Seven Cities of Gold		HAYDEN				KPX-1093	619.00
Murder on the Zinderneuf28.00Archon28.00Pinball Construction Set28.00	Business Our Price ADVANCED LOGIC SYSTEMS T-Maker	Pie Writer V2.2	5.00 B	ENSIBLE SOFTWARE	78.00	ProWriter 8510 AP ProWriter 1550 AP ProWriter 1550 AP StarWriter A10-30P StarWriter A10-30P	449.00 399.00
One-On-One	APPLE Access // (//e //c) 65.00	HOWARDSOFT Real Estate Analyzer II 155 Tax Preparer 1984 169	5.00 T 9.00 s	he Sensible Speller	37.00 74.00	SILVER REED	
Wizardry 31.00 Knight Of Diamonds 21.50	Apple Works 215.00 Apple Writer // (//e, //c) 128.00 Quick File (//e, //c) 79.00	HUMAN EDGE SOFTWARE Communications Edge 119 Management Edge 149	9.00 T	he General Manager II he Screenwriter //e	132.00 78.00	EXP-400P EXP-500P EXP-550P EXP-550P	269.00 339.00 399.00
Legacy of Llylgamyn 25.00 Return Of Werdna 25.00 Rescue Raiders 22.00	APPLIED SOFTWARE TECHNOLOGY Versaform 175.00	Mind Prober 3 Sales Edge 14	9.00 L	ist Handler (II+, //e, //c) he Handlers (II+, //e, //c)	48.00 103.00	STAR MICRONICS	799.00
Crypt of Medea 22.00 Wiziprint 16.00 The Quest or Ring Quest 21.80	ARTSCI 94.00 MagiCalc 94.00 Magic Office System 189.00	KENSINGTON MICROWARE Format II Enhanced	2.00	Word Handler II (II+, //e, //c)	48.00	SG-10 (120 cps) SG-15 (120 cps) SD-10 (160 cps)	349.00
Expedition Amazon, or Xyphus 21.80 Sword of Kadash	Magic Window II 94.00 ASHTON TATE 279.00	Think Tank II+ or //e	18.00 S	OFTWARE ARTS	179.00	SD-15 (160 cps) SR-10 (200 cps) SR-15 (200 cps)	499.00
Solo Flight or Nato Commander 23.00 Amazon or Dragon World 26.00	BPI SYSTEMS (II+or //e) GA, AR, AP, PR or INV. ea 235.00	MegaSpell	9.00 S	he VisiCalc Package OFTWARE PUBLISHING PFS: File	115.00	Powertype	329.00
Flight Simulator II	CONTINENTAL SOFTWARE F.C.M./FL	MegaWriter 64 MICROPRO		PFS: Graph PFS: Report	73.00 73.00	P-1340 P-1351	1225.00
Choplitter! or Karateka 22.00 Pole Position or Zaxxon 20.00 Bruce Lee	Home Cataloger	Calcstar	9.00 P	PFS: Write (//e, //c) PFS: Proof (//e, //c) PFS: Access (//e, //c)	43.00 43.00	APPLE	our Price
Buck Rogers or Up in Down 28.00	CREATIVE PERIPHERALS Time Trax	Wordstar Pro w/Z-Card 22 PRACTICORP Practicalc II	l r	STONEWARE DB Master Business Team DB Master Business Writer	219.00 98.00	Disk II Drive Duo Disc w/Acc. Kit ProFile w/Acc. Kit	1135.00
Beyond Castle Wolfenstein 22.00	The Business Accountant 152.00 DOW JONES SOFTWARE	MICROSOFT	95.00 D	DB Master Version Four Plus DB Master (Corvus)	210.00	Apple //c External Drive Macintosh External Drive HABA SYSTEMS	399.00
Cutthroats, or Seastalker 25.00 Hitchhiker's Guide to The Galaxy 25.00	The Market Analyzer	OUARK Word Juggler & Lexicheck 11	F	/ISICORP Flashcalc II+, //e, //c /isitrend/Visiplot	62.00 62.00	HabaDisk - //e or //c HabaDisk - Macintosh	349.00 349.00
Witness, Planetfall, or Enchantor 25.00 Infidel or Sorceror	Educational		s	CHOLASTIC WIZWARE	24.50	Slimline //e Slimline //c	209.00
Zork II, Zork III, or Suspect 28.00 Zork I	Software Our Price		23.00 S	Operation: Frog Story Maker or Story Tree	24.50	Micro Sci C2 Controller RANA Elite I	
50 Mission Crush	APPLE Apple Logo // (//e, //c) 84.00 BARON'S	Compu-Read 1 Compu-Math: Arithmetic Skills 2	7.00 D	SIMON & SCHUSTER Discover'g Your Baby-Birth to 2 Discover'g Your Baby-2 to 5 yrs.	49.00 49.00	Elite II Elite III Rana Disk Controller	355.00 429.00
Baltic 85 37.00 Questron 31.00	Computer SAT 54.00 GMAT 54.00	Introduction to Counting 2 Learning To Read 1.2.3, or 4 2	25.00 S	PINNAKER Aerobics	27.50	QUENTIN AP 100A Full Height	199.00
Broadsides	CBS Career Planning	SAT Word Attack Skills 2 Spelling Bee w/Reading Primer 2	28.00 F	Fraction Fever	31.00 19.00	AP 105A Slim Line AP 110A Twin Pak	415.00
Battle For Normandy	Goren's Bridge 49.00 Mastering the SAT 93.00 Micro Speed Reading 78.00	EINSTEIN CORP.	5 00	ley Diddle Diddlen Search of	19.00 25.00	Monitors O AMDEK Color 300 (Composite)	our Price
Gulliver's Travels by Windham. 20.00 Wizard Of Oz by Windham 20.00	Success w/Math (ea.) 15.50 DAVIDSON & ASSOCIATES Classmate 30.00	HARCOURT, BRACE Computer SAT 4		Kidwriter. Kindercomp. President's Choice Snooper Troops for 2	19.00	Color 600 (RGB) Video 300G Green	419.00 129.00
Hobby Our Price	Math Blaster		39.00 S	Snooper Troops for 2 Sum Ducks	27.50 19.00	Video 300A Amber PANASONIC Hi—Res Green	149.00
Apple Mechanic 18.50 Beagle Basic 22.00 Beagle G.P.L.E. 31.00	Speed Reader Data A,B,C, or D 15.00 Speil-It 30.00 Word Attack! 30.00	Krell Logo 6 Krell SAT - Gold 22 LEARNING COMPANY Addition Magician 2	F	Early Games or Music Maestro Fraction Factory or Make a Match Rainbow Painter or Puzzle Master	19.00	Hi—Res Amber 10" Dual Mode Comp. Color TEKNICA	155.00 259.00
D-Gode	DESIGNWARE Grammer Examiner	Bumble Plot	24.50 S	SUNBURST	30.00	MJ-22 RGB Color	
Disk Quick 18.50 Dos Bos 15.00 Double Take 22.00	Mission Algebra	Magic Spell 2 Beader Babbit 2	22.00 T 24.50 T	easers by Tobbs The Factory The Incredible Laboratory	30.00 30.00 30.00	SC-100 Color SC-200 RGB Color SG-1000 Green	455.00 95.00
Fat Cat	States & Traits	Rocky's Boots 3	22.00 T	TERRAPIN Terrapin Logo	61.00	SA-1000 Amber STS-1 Stand TAXAN	110.00
I.O. Silver	Alligator Mix		49.00 E	(EROX Chivalry Explor'g Tables & Graphs 1 or 2 Pic. Builder	32.00 23.00	RGB Vision III (Hi-Res) 210 12" Color (Lo-Res) Green (Hi-Res)	399.00 264.00
Triple Dump 25.00 Typefaces 12.50 Utility City 18.50	Number Farm 19.00 Spelling Wiz 21.00		24.50 P 24.50 S	Stickybear Series (ea.)	24.75 24.75	Amber (Hi-Res) 410-64 RGB-2 Interface	130.00 185.00
Bag of Tricks 25.00 Applesoft Compiler (Microsoft) 109.00 Einstein Compiler 85.00	-	Microsoft Premium Softcard //e 29	15.00 K	Kraft Joystick	33.00		ur Price 43.00
Compiler Plus (Hayden) 37.00 Orca/M 62.00	Accessories Our Price ALS Cards	Extend 80 (Carib. Computer) . 11 MCT Speed Demon	5.00 T 9.00 A	G Select-A-Port Apple Super Serial Card SeriAll Interface Card	28.00 129.00	Home Accountant Dollars and Sense (II+, //e) Dollars and Sense (//c)	71.00
Lisa V2.6	Kensington System Saver 64.00 Cool + Time	Saturn 128K Ram 21 Neptune 80 Col. 64K Card 18 Accelerator //e 24 Videx Videoterm w/SS Inv 19	5.00 A	Alpha Bits Interface	85.00	Monogram Forecast	60.00 62.00
The Graphics Magician 37.00 New Complete Graphics Sys. 49.00	Hayes Micromodem //e 220.00 Hayes 300 Baud Smartmodem 199.00 Hayes 1200 Baud Smartmodem 459.00	Videx Videoterm w/SS Inv 19 Videx Ultraterm	15.00 B Call	Grappler + Buffered Grappler + Nice Print (Spies Labs)	149.00	Money Street Networth Financial Cookbook	48.00 35.00
Dazzle Draw	Novation Apple Cat II 195.00 Novation 212 Apple Cat II 375.00 Pro Modem 1200 (External) Call Pro Model 1200A (Internal) Call	Mockingboard C Board 14 Mockingboard D Board (//c) 14	8.00 F 15.00 P 15.00 T	Print-It	139.00 109.00	Cut and Paste The Write Choice Bank Street Writer	27.00
Take I 37.00 Blazing Paddles 31.00 Zoom Graphics 31.00 Sideways 37.00	Pro Model 1200A (Internal) Call Popcom X-100 (1200 Baud) Call ERA 2 by Microcom 375.00	Echo II Plus 11 The Cricket (//c) 12	0 00 L	Digital Paintbrush System Muppet Learning Keys Koala Pad	45.00	Bank Street Speller Homeword Homeword Speller	42.00 43.00
Sideways 45.00 Fontrix 45.00 Font Paks 1-9 ea 13.00 Printographer 24.00	Zoom /Modem //e 129.00 Apricorn 16K Ramcard 68.00	Haves Mach II Jovstick //e 3	31.00 K 37.00 T	Koala Pad Key Tronic Keyboard Irackhouse Key Pad	245.00 110.00	Homeword Filer ASCII Express Professional Softerm II	43.00 79.00
	For fast del	lvery send cashier's check, certif	fled che	ck or money order. Persona	al and	Compuserve Starter Kit	25.00
Blank Media Our Price Elephant SS/DD (10) 13.00 BASF SS/DD (10) 17.00	V/SA* additional \$	ecks allow 3 weeks to clear. Shipp 1.75. Shipping - Hardware (please o nin. Foreign orders - \$15.00 min. an	call). Ala	aska, Hawaii, Canada, PO, AP of all orders over \$100. Master	O and Card &	Typing Tutor II. Typing Tutor II. Master Type Crossword Magic	31.00 25.00 30.00
Maxell SS/DD (10) 18.00 Verbatim SS/DD (10) 18.00	Visa (includ ship same d	e card # and expiration date). Cor ay for most orders. PRICES SUBJE	nnecticu ECT TO	ut residents add 7.5% sales ta CHANGE WITHOUT NOTIC	IX. We CE. All	Crossword Magic Micro Cookbook (II+, //e) Music Construction Set Print Shop Print Shop Graphics Library	23.00 28.00 29.00
3M SS/DD (10) 18.00 Memorex SS/DD (10) 18.00 Dysan SS/DD (10) 23.00 Generic SS/DD (100) 145.00		t have a return authorization numb loods for replacement. NOT R	Der. Call RESPON	1203-378-3662 to obtain one I NSIBLE FOR TYPOGRAPH	IICAL	Turbo Pascal Verbatim Drive Analyzer	33.00 24.00
Generic 33/00 (100) 145.00	Ennoria.				21	Gibson Light Pen	159.00

Muppet Learning Keys

Koala Technologies

3100 Patrick Henry Drive Santa Clara, CA 95052

Alternative keyboard Preschool software Apple //e and //c \$79.95



oung children have difficulty finding letters on the standard computer keyboard. So, Muppet Learning Keys, a 14-inch square touch tablet, positions letters in the order in which kids learn them, sequentially, with the alphabet appearing in a fiverow grid. This piece of hardware is a well-designed number- and letterlearning toy for preschoolers. The child who will use it to best advantage is one who has already learned the alphabet, but who does not yet consider it old hat. However, the accompanying software doesn't fully exploit the keyboard's potential.

The keyboard-designed by Muppets' New York art director Michael Frith, a master of classy form-looks great. The board, measuring 1 inch thick and weighing less than a pound, resembles a school desk top. Colorful membrane-type keys represent items on the desk. Along the top lies a realistic-looking 9-inch ruler, and directly beneath is a set of plastic water colors spanning the spectrum and including black and white. Then come the letters: capital letters on a slate-green board, each letter slightly raised. It reminds me of the alphabet cards that used to line the upper rim of school blackboards.

A hard, blue plastic case surrounds the keys and forms a handle for easy portability. The board is also easy to clean and should be able to withstand some rough-and-tumble handling. A cord-wrap on the back takes care of the wire. To plug it in, just attach the 9-pin connector to the game port at the back of the computer. The only glitch is that you must internally disconnect any joystick.

Thought and care went into the concept of this keyboard, resulting in a non-threatening introduction to the world of computers. The problem is that the program is strictly an alphabet- and number-learning tool: Once the child has mastered the alphabet and counting to nine, there's nothing left to do except look at the funny pictures.

The software doesn't let the child spell words or perform arithmetic operations, even though function signs $(+ = - \times + \text{space})$ are keys on the board. The child can only watch these signs move. The equal sign jumps back and forth and the division sign up and down. Punctuation keys can be used only for identification, and the color keys, while providing fun as you change walruses from green to red, fail to offer the child an opportunity for creativity.

Program Operation

The menu gives you a choice of three options: Discovery, Letters, or Numbers. Pressing the arrows on the Official Frog Scout compass moves an on-screen arrow from one choice to the next. When you press the Go button, a green traffic sign above Kermit, you get the selection.

With Discovery, a stage a la Muppet Show appears. If you touch a number, that number appears on the side of the screen and in the center will be little blobs, as many as the number you hit. You can change their colors by pressing the appropriate water-color key. The pink Eraser button clears the stage for more fun.

Press a letter and you see that letter and an animal or object beginning with that letter. If you touch a number right after a letter, instead of one alligator (for A), you'll get as many as the number you hit. Change the traditional green with the water-color keys. Want to see an alligator do a soft shoe? Hit Go. To the tune of "Camp Town Races," the alligator, with cane in hand, begins to shuffle. Is he driving you nuts? Press Stop, Fozzie Bear holding a stop sign. I and the children who played with me had the most fun in the Discovery mode watching each animal or object perform.

The other two activity choices, Letters and Numbers, offer fairly standard fare, except the Eraser and color keys don't work here. Numbers and letters appear randomly and the child must hit the correct corresponding



key. In the Letters mode, when the child hits the correct letter, the same moving animal or object seen in the Discovery mode appears. Numbers shows a collection of those objects, and the child must hit the numeral for the correct number. A Parent mode lets you modify the letters and numbers that appear on the screen. The documentation clearly explains what to do but offers no additional activities.

Help!—Miss Piggy tied to a railroad track—is available at any step of the way. On the Oops! key, Gonzo, fired from a cannon, is headed for a brick wall. This key takes you back one step from where you currently are—not one of the more exciting buttons. Zap! takes you to the original menu.

Conclusions

Overall, the keyboard is a cheerful alphabet-learning toy. Its handsome design will attract kids as well as adults; fun and humor do pop right off the board, and the graphics and sound are terrific. However, I think it's a tremendous limitation that a child cannot spell words with this keyboard no matter how many fire-breathing dragons or popping jack-in-the-boxes can fill the screen at once.

It does look as if the board has spelling and math potential, since Koala informs me that new software (hopefully for those purposes) is being developed. For the moment, though, I can't find much longevity here, and for \$79.95 any hardware or software for children has to offer extended use. Also, at some point the child will have to graduate to a standard keyboard—and then what? This Muppet keyboard will have contributed nothing to adjusting to the real one.■

> Anita Malnig San Francisco, CA

<u>NEW</u>SOFTWARE

New from Sir-Tech

From your command helicopter high over the battlefield, you direct the action in Rescue Raiders. This hi-res game runs on any 64K Apple II, requires a joystick, and is priced at \$34.95. Raiders combines arcade skills with strategic planning to produce a wargamer's delight. It comes from the wizards at Sir-Tech Software, 6 Main Street, Ogdensburg, NY 13669. Use number 475 on the Reader Service card.

Music to My Keys

Your Apple can become a **Magic Piano** (\$49.95) with help from EduSoft. Learn more about music fundamentals, write your own music, and print out your masterpiece on many popular dot-matrix printers. Magic Piano includes two skill-building exercises, the Rhythm Game and the Melody Game. For all the details, send a note to EduSoft, P.O. Box 2560, Berkeley, CA 94702. Circle number 474 on the Reader Service card.

Product descriptions contained in this section are based on information supplied to us by the respective manufacturers. These announcements are provided solely as a service to our readers and do not constitute endorsement by inCider of any given product.


Bridge Tutorial

Compubridge (\$24.95) ends the frustration of learning how to play bridge. The ten chapters and eight quizzes teach you the basics, while the computer randomly generates practice hands. As you play, Compubridge evaluates your moves, corrects mistakes, and suggests alternatives. It runs on any Apple II and is published by Artworx, 150 North Main Street, Fairport, NY 14450. The Reader Service number for Compubridge is 482.


AppleWorks Templates

Save hours of work by loading these templates into your AppleWorks. **Accountant** (\$29.95) monitors income and expenses for your home or small business. Portfolio (\$29.95) tracks your stocks, bonds, and other investments. For \$39.95, Payroll figures employee pay, overtime, days off, and taxes. Financial Cal**culator**, at \$29.95, puts many financial formulas at your fingertips. These programs require Apple-Works and an Apple //c or 128K //e. Contact Rocky Mountain Research Group, 416 Arnold, Bozeman, MT 59715. The Reader Service number is 476.

Rescue Raider features land and air battles.



Write, play, and print music with Magic Piano.



Compubridge, your complete bridge tutor.

edited by Kerry J. Lanz

Back Issues

January 1984: 11 cottage industries, Poster printer, Using Pascal, Game port modification, "Jigsaw Puzzle"

February 1984: Apples and solar energy, Environmental control and design, Classy computer music, "Serpent," Combine MBasic and machine language

March 1984: Macintosh sneak preview, Lisa 2, "Starfrog and Flutterbye," "Presidential Power," Pascal, "Shogun"

April 1984: Apples and Olympic athletes, "Softball Statistics," "Ten Pin Tally," "Golf Slice II," "Design Maker," VisiCalc Tax Preparation, "Clearmem," "Builder"

May 1984: Interview with Bill Budge, "Flashcards," ASCII tutorial, Creating 35 mm slides, "Stack Attack," "Pascal word processor," "Baby's First Program"

June 1984: Choosing a letter-quality printer, Apple Writer utility, Budget analysis, "Ultima III Character Generator," "Scout Search," Stepper motor interface

July 1984: Introducing the //c, Interview with Steve Wozniak, Pick the right software for your kids, Russian word processor, "Piano Keys," AppleWorks reviewed, "Munch Mouse"

August 1984: How to buy a modem, Directory of modems, "Grape Gobbler," //c vs PCjr, Apple modem reviewed, Early childhood software, "Joysticking"

September 1984: "Hypnosis," "Talk to Me," Apples in Education, SuperPILOT, "Instant Alphabet," Gameport interfacing, "Typing Defense"

October 1984: Apples in business, Choosing business software, Sales leads on disk, "Pie Charts," "Letterhead Creator," Guide to Mouse Software, "KidWord"

November 1984: Top 40 games of all time, Wizardry, "Saving Graphics Screens," "Fast Tracks," Free Data Bases, Apples in Politics, "Dino Math"

December 1984: Holiday gift guide, Apple poker, "MousePaint Printer Dump," "Wundersheet," "Random Music," "Trim an Apple Tree," Spreadsheets reviewed

In each back issue you'll also find our regular features, including reviews of important new software and hardware. Also, advice on business applications and programming from our nationally recognized team of columnists.

Each back issue costs \$3.50 plus \$1 shipping and handling. On orders of ten or more back issues, there is a flat \$7.50 shipping and handling fee. Quantities are limited so some issues may not be available. Send your orders to *inCider*, Attn.: Back-Issue Orders, 80 Pine Street, Peterborough, NH 03458.

Articles set off by quotation marks are published complete with typein program listings.

NEW SOFTWARE



Call the Ghostbusters, care of Activision.

Computerized Health Education

Developed by a practicing family doctor, Home **Doc** (\$49.95) gives you answers to the most-often asked questions and complaints brought to a doctor's office. Data ranges from common colds to cancer prevention. It also keeps medical records for all members of your family. Available for any Apple II, the Doc's office is located at Comp Doc, 6538 South Jungfrau Way, Evergreen, CO 80439. The Reader Service number is 485.

Education from Hayden


Space Sagas helps children aged 6-10 write and illustrate their own adventure stories. Telly Turtle is a Logo-based graphics language that uses icons instead of typed commands. Learn How to **Program in Basic** includes sound, color graphics, and animation. All these programs work on any Apple II computer and cost \$29.95. They come from Hayden Software, 600 Suffolk Street, Lowell, MA 01854. Use number 483 on the Reader Service card.

Meet the Ghostbusters

Who're you gonna call? Call your local dealer for Ghostbusters (\$39.95). Join the battle against slime in the world as operator of a Ghostbuster franchise, struggling through a series of arcade-style screens to capture Zuul, titan of the netherworld. You can bust on any Apple II and you need a trusty joystick. The game comes from Activision, 2350 Bayshore Frontage Road, Mountain View, CA 94043. The Reader Service number is 479.

Beagle Strikes Again

Get the bugs and bytes out of your programs with **D Code** (\$39.95). This utility works on any Apple II to analyze your programs and combine program lines, shorten variable names, and check syntax while you type. On the lighter side, I.O. Silver (\$29.95) combines strategy and arcade action into one fast-moving game. Both come from those crafty devils at Beagle Bros, 3990 Old Town Avenue, Suite 102C, San Diego, CA 92110. Use Reader Service number 470.



Right Again helps you learn more about the Bible.

Computer Helps Bible Studies

Learn more about the Bible from Right Again, an educational game designed for ages 8-12. Priced at \$39.95, this program features several hires games that help you identify a person, place, or thing from the Bible. Right Again works on the whole Apple II family of computers. Get more information from Ascension Designs, 6108 North Western, Oklahoma City, OK 73118, or check number 473 on the Reader Service card.

Graphing AppleWorks

Add full-featured graphing to your AppleWorks spreadsheet files. Graph-Works (\$79.95) is a standalone ProDOS utility for an Apple //c or //e. It draws line, bar, stacked bar, and pie charts from Apple-Works files. The final graph can be sent to many popular printers, including Imagewriter, Scribe, and Epson. Get the complete picture from PBI Software, 1155B-H Chess Drive, Foster City, CA 94404. Use number 486 on the Reader Service card.

Milliken's New Adventure

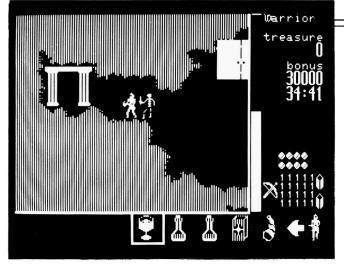
You may want your home to be a castle, but Lantern of D'Gamma (\$34.95) leaves you just outside. Logic, problem solving, and creative thinking will get you across the moat and inside, then help you locate the hidden treasure. This is part of a series of adventures from Milliken Publishing, 1100 Research Boulevard, St. Louis, MO 63132. The Reader Service number is 477.

Utility for Apple Writer

Your Apple Writer needs a Companion (\$30.95) for sophisticated mailing projects. Companion creates and edits mailing lists, merges a letter with your list, makes labels, and converts existing lists from AppleWorks and Quick-File. You need Apple Writer and an Apple //e or //c. and it comes in DOS 3.3 or ProDOS. For details write to Companion Software, 1956 McCollum Street, San Luis Obispo, CA 93401. Mark number 478 on the Reader Service card.



NEW SOFTWARE



Become the Gemstone Warrior seeking treasure.

Real-Time Adventure

The newest game from SSI is **Gemstone Warrior**, a fast-action strategy game. With real-time combat and hi-res display, Warrior (\$34.95) is different each time you battle monsters and the clock to find the missing Gemstone. This challenge comes from Strategic Simulations, 883 Stierlin Road, Building A-200, Mountain View, CA 94043. Mark number 481 on the Reader Service card.

Help with Career Planning

Examine your job skills and your career objectives with Career Planning (\$79.95). Compatible with any Apple II computer, this four-disk package analyzes your current and ideal work environment, job responsibilities, and salary. Planning could help you develop an effective career path. Check with CBS Software, One Fawcett Place, Greenwich, CT 06836, or circle number 480 on the Reader Service card.

Arcade Word Game

Children learn word recognition and spelling when they play **Boppie's Great Word Chase** (\$29.95). Chase has a 256word list in eight levels of difficulty and works on any 64K Apple II. You guide Boppie around the screen, avoiding hazards as you build words. The chase begins at DLM, One DLM Park, Allen, TX 75002. Use Reader Service number 484.

Applesoft Editor

Edit your Applesoft programs with word-processor-style commands using DAS Editor (\$39.95). This ProDOS editor works on the Apple //e and //c and adds such editing features as search, replace, and macros. Write and debug your program as easily as you write a letter. Contact Night Owl Productions, 5734 Lamar Avenue, Mission, KS 66202. Circle number 489 on the Reader Service card.

Circle 204 on Reader Service Card.

LET YOUR APPLE SEE THE WORLD!

The DS-65 Digisector[®] opens up a whole new world for your Apple II. Your computer can now be a part of the action, taking pictures to amuse your friends, watching your house while you're away, taking computer portraits ... the applications abound! The DS-65 is a random access video digitizer. It converts a TV camera's output into digital information your computer can process. The DS-65 features:

• High Resolution — a 256 × 256 picture element scan • Precision — 64 levels of grey scale

• Versatility — Accepts either NTSC or industrial video input • Economy — A professional tool priced for the hobbyist

The DS-65 is an intelligent peripheral card with on-board software in 2708 EPROM. Check these software features:

- Full screen scans directly to Apple Hi-Res screen
- Easy random access digitizing by Basic programs
- Line-scan digitizing for reading charts or tracking objects
- Utility functions for clearing and copying the Hi-Res screen

HI-RES PICTURE USING THE DS-65 AND PICTURE SCANNER SOFTWARE

Use the DS-65 for precision security systems; computer portraiture; robotics; fast to slow scan conversion; moving target indicators; reading UPC codes, musical scores and paper tape and more! **GIVE YOUR APPLE THE GIFT OF SIGHT!** DS-65 Price: \$349.95 RCA 1500 Series Camera w/6:1 zoom lens Price: \$399.90/Combination Price: \$729.95

ADDITIONAL SOFTWARE FOR THE DS-65

- Picture Scanner: An applications tool for processing video images for display on the Hi-Res screen. A variety of dithering algorithms are provided, for compressing the digitized image into the Hi-Res screen and simulating grey scales. Price: \$39.95

— Superscan: Enables you to enhance the DS-65's Hi-Res pictures with colors! Choose from 21 different colors and assign them to grey scale values, modify pictures, zoom, enhance contrast, etc. Includes print routines for Anadex 9500 or 9501; Epson MX-80GFT and MX-100; and IDS 460 Paper Tiger*. Written for The Micro Works by Magna Soft. Price: \$99.95



Spreadsheet Companion


Get behind-the-scenes help for VisiCalc or Magi-Calc with vc/KIT (\$45 for any Apple II). Sort the spreadsheet files, display and print out the formulas, and load files from word processors and data bases. Some features are active along with your spreadsheet. Find out more from Proform Development, P.O. Box 1602, Êdmonton, Alberta, Canada T5J 2N9. Use Reader Service number 488.

Mailing Lists Made Easy

Rolodex, a company synonymous with address lists, has published **Label Express**, priced at \$49.95, for the Apple //e and //c. Create your own labels, maintain mailing lists, address envelopes, and print name badges. You can even merge two mailing lists into one. The address for more details is Rolodex, 245 Secaucus Road, Secaucus, NJ 07094. The Reader Service number is 487.

Haunting Adventure

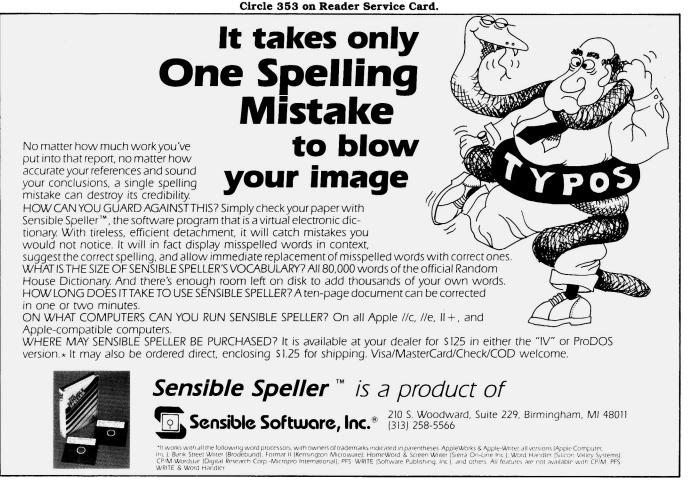
Do you dare explore the Count's castle in the illustrated and animated game Werewolf (\$36.95 for any Apple II)? Try your hand at solving the mystery, set in a castle full of danger, suspense, and the unexpected. Keyboard commands guide your character as you avoid hazards that literally leap at you. If you dare, contact Gambit, P.O. Box 70858, Houston, TX 77270. Use number 472 on the Reader Service card.

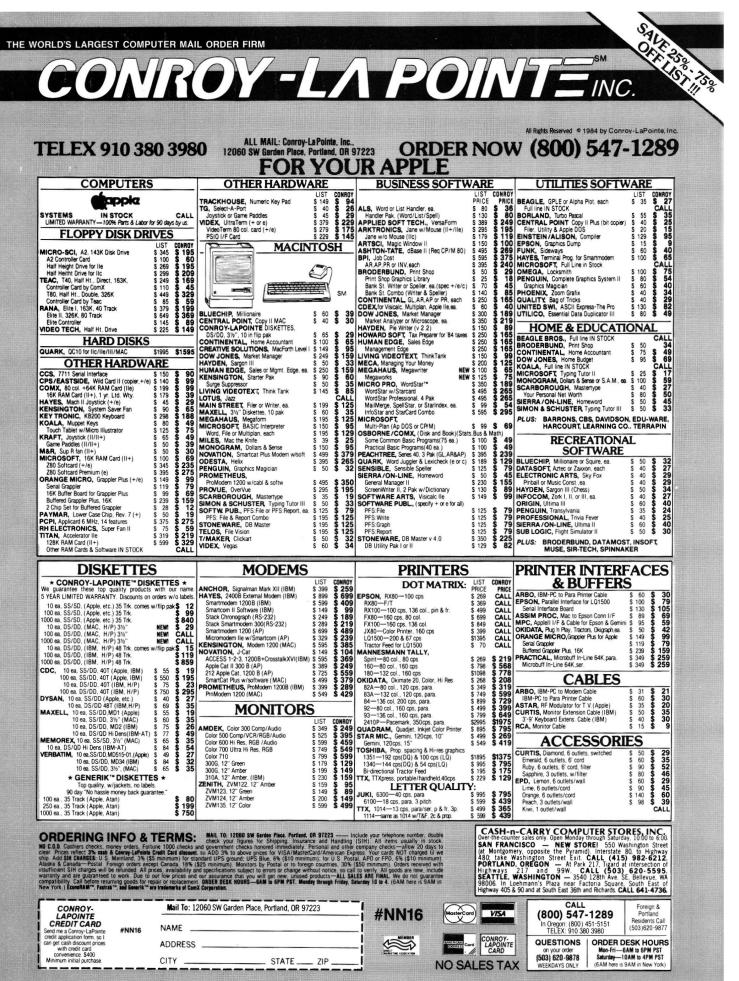


Bounty Bob tries again in Miner 2049er II.

Return of Bounty Bob

Just when Bounty Bob got out of the radioactive mine, along comes **Miner 2049er II** (\$40) with ten new screens. Chutes, ladders, transporters, and conveyors challenge even the most experienced prospector. The game works on any Apple II and requires a joystick. Get this treasure from Micro-Lab, 2699 Skokie Valley Road, Highland Park, IL 60035. The Reader Service number is 471.





Circle 17 on Reader Service Card.

NEW PRODUCTS

Sharing the Port

Share one RS-232 port between two peripherals with the **DSS** (\$42). Press the button to switch between two modems, printers, or other serial applications that require access to your Apple's serial port. This product comes from Via West, 534 North Stone Avenue, Tucson, AZ 85705. Mark number 454 on the Reader Service card.

Alphacom's Daisy Wheel

The Alphapro 101 daisy-wheel printer (\$399.95) gives letter-quality printing at 20 cps. Designed for high reliability, this rugged printer offers proportional spacing, boldface, super- and subscripts, and reverse line feed. You will also need an interface cartridge and cable (\$49.95 for the Apple //c, \$69.95 for the //e and II Plus). Write to Alphacom, 2323 South Bascom Avenue, Campbell, CA 95008. Mark Reader Service number 459.

Product descriptions contained in this section are based on information supplied to us by the respective manufacturers. These announcements are provided solely as a service to our readers and do not constitute endorsement by inCider of any given product.


Transparencies from Your Printer

Charts and graphs speed from monitor screen to projection screen with **Dot Matrix Printer** Film. Each sheet is clear, coated polyester that accepts an image from fabric ribbon. The result is a projectable transparency generated by your business-graphics program. With a color printer, you get full-color transparencies. Ten sheets cost \$10 from Arkwright, Main Street, Fiskeville, RI 02823. The Reader Service number is 451.


Big News in Small Drives

Add the convenience of 31/2-inch disks to your Apple with the HabaDisk. This drive stores 320K on each disk and plugs into your Apple //e controller card or //c external drive port. Along with the drive you get four utilities: HabaMemoryManager, HabaMerge (mail merge for AppleWorks), Haba-Templates (AppleWorks formats), and HabaCom (telecommunications). The package costs \$449.95 and comes from Haba Systems, 15154 Stagg Street, Van Nuys, CA 91405. Use Reader Service number 450.

Two peripherals on one serial port with DSS.




Alphacom's low-cost letter-quality Alphapro 101.



Transparencies from your printer with Dot Matrix Printer Film.

edited by Kerry J. Lanz



World-Wide's case protects your Apple //c.

Carrying Case for Your //c

Pack up your Apple //c and take it on spring break. The **Computer Carry Case** (\$99) surrounds your computer with shock-absorbent foam. Each case comes with adjustable shoulder strap, lock, and outside storage pockets. For more information, write World-Wide Case, 648 North College Street, South Bend, IN 46628. The Reader Service number is 460.

Double Your Drive

Add a slim-line external drive to any Apple II with the FD 100c. Priced at \$179.95, this unit comes with an adapter plug to fit any Apple II computer, including the //c. The drive runs all Apple-compatible software, yet measures only half the height of standard drives. The FD 100c is from Video Technology, 2633 Greenleaf, Elk Grove Village, IL 60007. The Reader Service number is 467.

Microcom's 2400


Microcom accepts the challenge of 2400 baud with the **PC/2400**, a modem with all the features you expect and a fast, new speed. For \$899 you get the modem and Era 2 error-correcting software. Hook it to your Apple through an RS-232 interface. Learn more from Microcom, 1400A Providence Highway, Norwood, MA 02062. Check off number 465 on the Reader Service card.

Volksmodem 12

The 300/1200-baud **Volksmodem 12** provides data transportation for \$299. Features include auto-dial and auto-answer, RS-232 interface, and tone



Intelligent 300/1200-baud Volksmodem 12.



or pulse dialing. Fully Hayes compatible, the Volksmodem can operate unattended. Contact Anchor Automation, 6913 Valjean Avenue, Van Nuys, CA 91406. Use number 461 on the Reader Service card.

Voice Control


Add sophisticated speech recognition to your Apple II Plus or //e with IntroVoice. Once the unit learns your voice, it works with any Apple operating system and all software that accepts keyboard input. IntroVoice I (\$460-\$625) remembers 80 words, while IntroVoice II (\$1045-\$1225) holds 160 words. Learn more from The Voice Connection, 17835 Skypark Circle, Suite C, Irvine, CA 92714, or mark Reader Service number 462.

Modem Protection


Data transmitted by modem can be garbled by interferences but the **Modem Spike Protector** guards your modem from phone-line voltage spikes. This easy-to-install protection is priced at \$59.95 by Indus-Tool, 325 West Huron, Chicago, IL 60610. Circle number 455 on the Reader Service card.

Latest in 6502 Chips Try the W65FC02

(\$6.55) from Western Design Center. This CMOS 8bit chip is fully compatible with the 6502 chip in your Apple II, but adds eight new instructions and a new address mode. Get technical details from Western Design Center, 2166 East Brown Road, Mesa, AZ 85203. The Reader Service number is 458.



Modem Spike Protector guards data transfer.



New CMOS microprocessor from Western Design Center.

The Truth About inCider

You probably already know that **inCider** is the fastest-growing Apple*-specific magazine on the market today.

What you might not know is that there are nearly 2 million Apple computer owners out there. And, many of them buy their copies of **inCider** at dealerships like yours every month. They might even be buying it from your competitors. . ..

The remarkable success Apple has enjoyed shows no signs of slowing. As a result, **inCider**'s continued growth is assured—and so is yours, as an Apple dealer.

We make it easy for you to sell **inCider**. We give you:

- liberal reader discounts
- four month, full-refund returns
- a toll-free number for customer service
- a colorful poster to spur sales

To place your order, call our Direct Sales Department today at 1-800-343-0728

or write to **inCider** Direct Sales Department 80 Pine Street Peterborough, NH 03458



*Apple is a registered trademark of Apple Computer Inc.

MOVING? SUBSCRIPTION PROBLEM?

Get help with your subscription by calling our new toll free number:

1-800-645-9559*

between 9 a.m. and 5 p.m. EST, Monday-Friday.

If possible, please have your mailing label in front of you as well as your cancelled check or credit card statement if you are having problems with payment.

If moving, please give both your old address and new address.

* New York State residents call 1-800-732-9119.

Circle 34 on Reader Service Card. Maximum Protection for your Apple




The APPLECENTER protects your Apple II system from theft and unauthorized use. The MODEL 12 features a built-in filtered cooling fan plus stateof-the-art voltage surge protection. All metal construction, the APPLECENTER bolts

easily to the worksurface (or use optional adhesive plate) to secure your Apple II or IIe, 2 disk drives or Duodisk. You control the use of your Apple with the key locking on/off switch. Our MODEL 10 is compatible with side mounted fans.

Our EMBLEM secures your IBM PC from theft. Our SECURITY CORNERS are designed to secure printers, hard disks, and other computers.



NEW PRODUCTS



You can draw a masterpiece with MouseTracer.

Receive TV on Your Monitor

After several hours of processing words and basing data, relax with TV on your computer's monitor. The RMT 300 (\$149.95) converts your composite color monitor into a remote-control, high-resolution TV. There are plugs for cable and antenna, audio input and output, and video input and output. Get more details from Kette Group, 13895 Industrial Park Boulevard, Minneapolis, MN 55441. Use number 452 on the Reader Service card.

Hi-Res Oscilloscope

The Digital Oscilloscope Peripheral turns your Apple into a valuable lab instrument. The interface is a 4-channel oscilloscope and the results are seen in hi-res color. For \$499, you get interface, cables, and software for any Apple II computer. Get the graphic details from Rapid Systems, 5415 136th Place S.E., Bellevue, WA 98006, or check number 468 on our Reader Service card.

Help Your Artistic Mouse

Draw like the pros or just trace their work with MouseTracer. Mounted on a 12-by-12-inch drawing board, this heavygauge metal holder lets you trace with your mouse. Use it with any available drawing software to copy sketches, photos, and art classics. Priced at \$36.95. Mouse-Tracer comes from Brimark Innovations, 9821 Yolanda Avenue, Northridge, CA 91324. Reader Service number is 453.

Pascal Tutor

Teach Pascal the painless way with Pascal: A Modern Programming Language. At \$125, this package, designed for classroom use, includes five full-color filmstrips. five audio cassettes, and a teacher's handbook. The series covers introduction to Pascal, loops, decision making, and procedures. Write to Educational Activities, P.O. Box 392, Freeport, NY 11520. The Reader Service number is 464.

Circle 91 on Reader Service Card.

Panasonic Modems

This new family of modems begins with the KX-**D401** (\$99.95), featuring auto-answer and 300 baud. The KX-D4130 is a 300-baud modem combined with a phone, offering auto-answer and autodial. for \$199.95. Model **KX-D402** (\$299.95) works at either 300- or 1200-baud. All these modems use an RS-232C port to interface with your Apple. Get information from Panasonic, One Panasonic Way, Secaucus, NJ 07094. Reader Service number is 456.

Networking **Hard Disk**


The **Big Tree** hard disk supports up to eight different operating systems, including DOS 3.3, ProDOS, CP/M, and Apple Pascal. With 63 levels of access protection, the disk is a single-computer, multiuser system. Available models include: 10-Mbyte (\$1795), 20-Mbyte (\$2495), and 5-Mbyte removable disk (\$2295). For details, write to Micro-Design, 6301 B Manchaca Road, Austin, TX 78745, or circle Reader Service number 457.

Mouse Mat

Give your mouse a place to roam with Mouse MATe-2. This 10-by-12inch foam pad (\$9.95) provides sure footing for your mouse, with no scraping or wear on your polished desk by moving parts. With an open foam-cell underside, the mat does not slide on smooth surfaces. It comes from The Mouse MATe Company, P.O. Box 623, Derby, KS 67037. The Reader Service number is 469.

Quiet Printing

Ever try to use the phone while your printer is doing mailing labels? SoundTrap encloses your printer in a sound-deadening shell of plastic and foam. SoundTrap 80 (\$149) works with most 80-column dot-matrix printers. SoundTrap 136 (\$269) holds wide-carriage printers. For large office printers, try SoundTrap XL (\$449). Get all the quiet details from Trace Systems, 900 Stierlin Road, Mountain View, CA 94043. Circle number 466 on the Reader Service card.



Silence your printer with SoundTrap 80.





Beginner's Cookbook

How to Type in inCider Program Listings

he purpose of these pages is to give beginners the knowhow they need to type in and enjoy the programs *inCider* publishes. It presents information in recipe form, with the number of potentially confusing explanations kept to a minimum.

The instructions assume that you have an Apple II, II Plus, //e, or //c computer with one disk drive and either DOS 3.3 or ProDOS. You also need one blank, $5\frac{1}{4}$ -inch disk. To type in and run *inCider*'s programs, just follow the specific instructions for your computer-operating system combination.

CREATING A BASIC PROGRAMS DISK

The first step is to prepare a disk on which to save your programs. This process is called *formatting*. In addition, ProDOS requires you to copy two files to create a startup disk.

ProDOS, version 1.0.2—Apple //c 1) Put your System Utilities disk into the internal drive.

2) Turn on your monitor or TV set.3) Turn on your computer.

4) After the disk-use light goes out and the main System Utilities menu appears, type 6 and hit return.

5) At each of the next two menus, type 1 and hit the return key.6) Accept the default volume name

by pressing the return key. 7) Remove the System Utilities disk

from the internal drive.

8) Insert the blank, unformatted disk into the drive and hit the return key.9) After about 30 seconds, the message "Formatting. . .Done!" will appear. Hit the escape key.

Although formatted, the disk needs two files—PRODOS and BA-SIC.SYSTEM, both on the System Utilities disk—to be useful as a place to store programs. To copy them to your programs disk, continue with the following instructions:

10) Type 1 and hit the return key. (Do this three times.)

11) Remove your programs disk from the drive and insert the System Utilities disk.

12) Type S and hit the return key.

13) Press the down-arrow key until PRODOS is highlighted.

14) Hit the right-arrow key.

15) Hit the down-arrow key until the brackets surround the words BASIC .SYSTEM.

16) Hit the right-arrow key, then press the return key.

17) When prompted, remove the System Utilities disk and insert your programs disk (the destination disk). Then hit the return key.

18) When prompted, remove the programs disk and insert the System Utilities disk (the source disk). Again, hit the return key.

19) When prompted, remove the System Utilities disk and insert your programs disk. Hit the return key.20) The message "Copying PRO-

DOS. . .Done!" will appear, followed by "Copying BASIC.SYSTEM. . . ." When prompted, remove the programs disk and insert System Utilities. After that, hit the return key. 21) When prompted, remove the System Utilities disk and insert your pro-

grams disk. Hit the return key. 22) When copying is done, remove the disk, label it "inCider programs disk #1," and turn your computer off.

Note: You can avoid disk swapping if you have an external drive, but, for the sake of uniformity, that method isn't shown here. See page 20 of the System Utilities Manual.

ProDOS, version 1.0.1—Apple //e or II Plus with 64K RAM

1) Insert the ProDOS User's Disk into drive 1.

2) Turn on your monitor or TV set.3) Turn on your computer.

4) When the first menu comes up (after the disk stops working), hit the F key.

5) At the next menu, tap the V key.

6) Hit the F key, then press the return key twice.

7) Remove the User's Disk.

8) Insert a blank, unformatted disk into drive 1 and hit the return key.9) When formatting is complete, hit the escape key twice.

You now have to copy PRODOS and BASIC.SYSTEM onto your newly formatted disk. To do so, follow these instructions. You should be at the Filer menu.

10) Hit the F key, then hit the C key.

11) Type PRODOS and hit return.

12) Type /BLANK00/PRODOS and hit the return key.

13) Remove the formatted disk (your programs disk) from drive 1.

14) Insert the User's Disk into drive1. Now hit the return key.

15) At the prompt, remove the User's Disk (the source disk) and insert your programs disk (the destination disk) into drive 1. Hit the return key.

Note: If you have a two-drive system, drive 2 will spin for a while before you get the prompt to insert the destination disk. If you want to take advantage of your second drive in the copying process, see page 80 of the ProDOS User's Manual.

16) When you see the "Copy Complete" message, type in BASIC.SYS-TEM and press the return key.

17) Type in /BLANK00/BASIC.SYS-TEM and hit the return key.

18) Remove your programs disk from the drive and insert the User's Disk. Now hit the return key.

19) At the prompt, remove the User's Disk and insert your programs disk. Hit the return key.

20) When copying is complete, remove the programs disk, label it "inCider programs disk #1," and turn off your computer.

A CONTRACTOR OF THE OWNER OF THE

DOS 3.3—Apple II Series

1) Insert the DOS 3.3 System Master disk into drive 1.

2) Turn on your monitor or TV and your computer.

3) If you have a //e, make sure the caps lock key is down.

4) When the disk stops and the Applesoft prompt "]" appears, type in NEW and hit the return key.

5) Type in 10 HOME and hit return.

6) Remove the System Master disk from drive 1 and insert a blank, unformatted disk there.

7) Type in INIT HELLO and press the return key.

8) When the disk stops working and the cursor appears, remove the disk from the drive, label it "inCider programs disk #1," and turn your computer off.

TYPING IN APPLESOFT BASIC PROGRAMS

Instructions for typing in BAS_{AC} programs can't be as detailed as the instructions for formatting a disk because every program is different. In general, however, you should follow the guidelines given below.

•When you find a program you'd like to type in, put your programs disk into drive 1 (the internal drive on the //c) and turn on your computer. After the disk stops, the Applesoft prompt "]" appears near the upperleft corner of the screen. At this point, type in NEW and press return.

•Having cleared memory with the NEW command, you are now ready to enter the first line of the BASIC program. First, type in the line number (most BASIC programs begin with line 10), and then type the rest of the line exactly as it appears in the magazine. Don't worry if the line is longer than the width of your screen display. The program line will automatically jump to the next line on your screen. Once you have entered the entire program line, hit return.

• Continue to enter program lines in this manner until the entire program is in memory. Now, even before you run the program, save it to disk so that all of your work won't accidentally be lost. The SAVE command copies a program from main memory (RAM) to disk. Just type SAVE filename (where filename is the name of the program) and press return.

•Since the program is still in (RAM) memory, you can run it with the RUN command. Unless you are a very careful typist, you now face the task of removing syntax errors from the program. For example, if, when you run the program, you get a message saying SYNTAX ERROR IN 1050, it's a good bet that you made a typing error in line 1050. The simplest way to correct it is to retype the entire line. The computer will automatically delete the old line and replace it with the new one.

• When you have the program running properly, save the corrected version by typing SAVE filename again. This command overwrites the old version of the program with the corrected version.

TYPING IN MACHINE-LANGUAGE PROGRAMS AND SHAPE TABLES

Many programs in *inCider* use machine-language routines and shape tables. The listings for machine code consist of hexadecimal RAM addresses followed by the hex code (5E00— A9 04 30 65 FA 8C 1B 09, for example). To type in such a listing, follow the guidelines below:

• Turn on your computer with your programs disk in drive 1.

• From the Applesoft prompt, type in CALL -151 (the dash is a minus

sign) and hit the return key.

An asterisk, the Monitor prompt, now replaces the Applesoft prompt.
At this point, get the first address of the machine-language program from the listing. This address is the first four characters in the listing.

• Type in this address, followed by a colon (not a minus sign!). Now type in the hex numbers as they appear in the magazine. For example, if the hex line shown above were the first line of a hex program, you would enter:

5E00:A9 04 30 65 FA 8C 1B 09 and then hit the return key.

• For subsequent lines in the machine-language listing, you don't have to type in the address. Just type in a colon at the start of each line and then the hex bytes, followed by a return.

• To check your typing before you save the listing, type in the starting address of the program and hit the return key. Hitting it again produces the rest of the first program line on the screen. Subsequent returns make additional program lines appear for your inspection. If any line requires changing, just retype that line, being sure to include the address, and using a colon in place of the minus sign.

•Once the entire listing is correct, you have to save it. First, type in 3DOG and hit the return key to return to the Applesoft prompt.

• Now type BSAVE filename, Aa, Ll (where a is the starting address of the routine and l is the length). If these are hexadecimal instead of decimal values, then a \$ will precede them. Don't worry about having to figure out the address and length parameters yourself; these are always published with the program.

You now know what it takes to type in and use the programs published by *inCider*. Consult your manuals for more detailed information.

inCider's Index to Advertisers

Reader Service

Page

Page

Reader Service

Applied Engineering 87 Applied Software Tech 29 159 Baudville CII 29 **Business** Computers of Peterborough74 172 Caribbean Computer 361 Central Point Software 78 Computer Continuum95 185 Computer Discount of Conroy-LaPointe104 17 108 Diversified Software63 Doss Industries 108 34 318 Fastrack Computer 510 First Class Peripherals9 146 Golem Computers 126 198 Grolier Electronics H & E Computronics 2 66 40 Harcourt Brace 427 Hardcore COMPUTIST 86 229 High Order Micro 43 Human Systems Dynamics 10, 38 inCider Magazine Back Issues 100

Toll Free # 108 33 12 Interactive 157 International Apple Kensington Microware31 86 Kyan Software 109 91 Madwest Software90 * Microsoft1 310 Northeastern 31 Pacific Exchanges 94, 95 49 268 Prometheus Products CIV Psychological 16 353 Sensible Software 103 218 Sir-Tech CIII 11 Southern California ٠ 67 355 Street Electronics 125 122 Troy Software Designs 65 544 Turning Point Software ... 49 264 Utilico Microware 106 190 Zoom Telephonics 25

For further information from our advertisers, please use the Reader Service card.

*This advertiser prefers to be contacted directly.

Advertising Sales: (603) 924-7138, (800) 441-4403 Paul Boule, Sales Manager; Barbara Alvarez

READER SERVICE

This card valid until May 31, 1985

A. My favorite article in this issue begins of	on page
C 3. Newsstand	D 5. At work D 6. Library C 7. Friend/Colleague D 8. Other
C. How many of each issue's program list 1.0 2.1 3.2	ings do you actually type in? □ 4, 3 □ 5, 4 □ 6, 5 or more
90 days? 1. Apple lle 2. Apple llc	s do you plan to purchase during the next 2 4. Apple compatible 5. Other 2 6. No plans to purchase
E. Are you interested in reading about the	Macintosh in inCider?
F. Do you influence the computer purchas	e decisions of other people? □ 2. No
G. Would you buy a \$20 disk containing in	Cider program listings if available?
to see included?	ble, what type of programs would you like 5. Home/Personal 7. Science 8. Business 9. Other
 How long have you subscribed to inCide Less than 3 months 2.3-6 months 3.6 months to 1 year 	 ∴ 4. 1-2 years ∴ 5. More than 2 years

J. What is your level of computing expertise?

K. On a scale of 1 (no interest) to 5 (great interest), please rate your interest in the

C 3. Advanced

following inCider columns:	
1. Fermentations	7. The Applesoft Adviser
2. The Game Reserve	8. The Cider Press
3. The Glau Report	9. Fudge It!
4. O'Brien's Journal	10. Ask inCider
	11. The Apple Clinic
6. Product Reviews	12. Apple Extract

L. If you are not a subscriber, please circle 500.

M. If you would like a one year subscription to InClder, please circle 501 on the Reader Service Card. Each subscription costs \$24.97. (Canada & Mexico \$27.97, Foreign Surface \$44.97, one year only). Please allow 10-12 weeks for delivery.

READER SERVICE This card valid until May 31, 1985

A. My favorite article in this issue begins on page

B. Where did you get this copy of inCider? ☐ 1. Personal subscription ☐ 2. Computer store ☐ 3. Newsstand ☐ 4. Bookstore	⊂ 5. At work ⊆ 6. Library ⊂ 7. Friend/Colleague ⊂ 8. Other
C. How many of each issue's program listi [_ 1.0 [] 2.1 [] 3.2	ngs do you actually type in? ⊆ 4, 3 ⊑ 5, 4 ⊡ 6, 5 or mole
D. Which of the following microcomputers 90 days? E 1. Apple IIe ∑ 2. Apple IIc ∑ 3. Macintosh	i do you plan to purchase during the next ☐ 4. Apple compatible ☐ 5. Other ☐ 6. No plans to purchase
E. Are you interested in reading about the $\overline{\mathbb{Z}}$ 1. Yes	Macintosh in inCider? □
F. Do you influence the computer purchas □ 1. Yes	e decisions of other people? E: 2. No
G. Would you buy a \$20 disk containing in _ 1. Yes	Cider program listings if available?
H. If a disk of program listings were availa to see included? T. Music/Sound 2. Graphics 3. Games 4. Utilities 2. 5. Education	ble, what type of programs would you like ::: 6. Home/Personal ::: 7. Science ::: 8. Business ::: 9. Other
C 3.6 months to 1 year	☐ 4. 1-2 years ☐ 5. More than 2 years
J. What is your level of computing expertis	ate D 3. Advanced
K. On a scale of 1 (no interest) to 5 (great following inCider columns: 	interest), please rate your interest in the

L. If you are not a subscriber, please circle 500.

M. If you would like a one year subscription to inCider, please circle 501 on the Reader Service Card. Each subscription costs \$24.97. (Canada & Mexico \$27.97, Foreign Surface \$44.97, one year only). Please allow 10-12 weeks for delivery.

Reader Service: To receive more momanon from any of the advertisers in this result, circle the number on the Reader Service Card that corresponds with the Reader Service number on the ad in which you are interested. You will find numbers near the logo of each advertiser. Complete the entire card, stamp and drop into a mailbox. In 4-6 weeks you will hear from the advertiser directly.

1	6	11	16	21	151	156	161	166	171	301	306	311	316	321	451	456	461	466	47
2	7	12	17			157						312						467	
3	8	13	18	23		158						313						468	
4		14	19	24		159						314			454	459	464	469	47
5	10	15		25		160						315			455	460	465	470	47
26	31	36	41	46	176	181	186	191	196	326	331	336	341	346	476	481	486	491	49
27	32		42	47		182						337						492	
28	33	38	43			183						338						493	
29	34		44			184						339						494	
30	35	40	45	50		185				330	335	340	345	350	480	485	490	495	50
															L				
51	56	61	66	71	201	206	211	216	221	351	356	361	366	371	501	506	511	516	52
52	57	62	67	72	202	207	212	217	222	352	357	362	367	372	502	507	512	517	52
53	58	63	· 68	73	203	208	213	218	223	353	358	363	368	373	503	508	513	518	52
	59			74		209						364						519	
55	60	65	70	75	205	210	215	220	225	355	360	365	370	375	505	510	515	520	52
70					000	004	000		0.40	0.70	004	000					5.00		
77	81 82	86							246 247			386 387						541 542	
78	83	88	92	97 98		232						388						543	
79	84		94	99					249			389						544	
	85			100		235						390						545	
00	00																0.0		
101	106	111	116	121	251	256	261	266	271	401	406	411	416	421	551	556	561	566	67
102	107	112	117	122	252	257	262	267	272	402	407	412	417	422				567	
	108				253	258	263	268	273	403	408	413	418	423	553	558	563	568	57
				124	254	259	264	269	274	404	409	414	419	424	554	559	564	569	57
105	110	115	120	125	255	260	265	270	275	405	410	415	420	425	555	560	565	570	57
106	121	126		146	276	281	200	201	206	100	421	436	445	446	676	6.04	500	591	60
				140		282						430						592	
	133					283						438						593	
				149		284						439						594	
				150		285						440						595	

Name_

Address

City ____

Telephone (

Cider • April 1985

)

Reader Service: To receive more information from any of the advertisers in this issue, circle the number on the Reader Service Card that corresponds with the Reader Service number on the ad in which you are interested. You will find numbers near the logo of each advertiser. Complete the entire card, stamp and drop into a mailbox. In 4-6 weeks you will hear from the advertiser directly.

_ Title _

_ State _____ Zip ___

234	7 8	12 13 14	17 18 19	24	152 153 154	157 158 159		167 168 169	174	302 303 304	307 308 309	312 313 314	317 318 319	321 322 323 324 325	452 453 454	456 457 458 459 460	462 463 464	467 468 469	472 473 474
27 28 29	31 32 33 34 35	37 38 39	42 43 44	47 48 49	177 178 179	182 183 184	187 188 189	192 193 194		327 328 329	332 333 334	337 338 339	342 343 344	346 347 348 349 350	477 478 479	481 482 483 484 485	487 488 489	492 493 494	497 498 499
52 53 54	56 57 58 59 60	62 63 64	67 68 69	73	202	207 208	212 213	217 218	221 222 223 224 225	352 353	357 358	362 363	367 368	372 373	501 502 503 504 505	507 508	512 513	517 518	522 523
77 78 79	81 82 83 84 85	87 88 89	92 93 94	97 98 99	227 228 229	232 233 234	237 238 239	242 243 244	246 247 248 249 250	376 377 378 379 380	381 382 383 384 384	386 387 388 389 390	391 392 393 394 395	396 397 398 399 400	526 527 528 529 530	531 532 533 534 535	536 537 538 539 540	541 542 543 544 545	546 547 548 549 550
102 103 104	107 108 109	112 113 114	117 118 119	121 122 123 124 125	253 254	257 258 259	262 263	267 268 269	271 272 273 274 275	401 402 403 404 405	406 407 408 409 410	411 412 413 414 415	416 417 418 419 420	421 422 423 424 425	551 552 553 554 555	556 557 558 559 560	561 562 563 564 565	566 567 568 569 570	571 572 573 574 575
126 127 128 129 130	131 132 133 134 135	136 137 138 139 140	141 142 143 144 145	146 147 148 149 150	276 277 278 279 280	282 283 284	287 288 289	292 293 294	296 297 298 299 300	426 427 428 429 430	431 432 433 434 435	436 437 438 439 440	441 442 443 444 445	446 447 448 449 450	576 577 578 579 580	581 582 583 584 585	586 587 588 589 590	591 592 593 594 595	596 597 598 599 600
Name _										.					Title				
Addres	s																		1
City										_St	ate				_ Zip				
Telepho	one	()														

inCider · April 1985



First Class Permit No. 27 Dalton, MA 01226

POSTAGE WILL BE PAID BY ADDRESSEE

inCider P.O. Box 336 Dalton, MA 01227





BUSINESS REPLY MAIL

First Class Permit No. 27 Dalton, MA 01226

POSTAGE WILL BE PAID BY ADDRESSEE

inCider P.O. Box 336 Dalton, MA 01227





T, **EARNING**

Data Bases for Kids

f Eddie Langer had only had a computer and a data-base program when the two of us were in school together, we could have tormented Mrs. Rush, our fifth grade teacher, all the more.

Eddie used to time Mrs. Rush's breaks during lunch or recess and then announce to her how many minutes and/or seconds she had stayed away. His reports infuriated her, but Eddie would just smile and halt his time-

keeping practice—until the next day.

If Eddie were in the fifth grade now, he'd probably be using a data base to track the teacher. He could get his record-keeping down to a fine science, noting which days she took the most breaks, whether she was gone longer in the morning or in the afternoon, if there were a correlation between the kind of food being served in the cafeteria and the duration of her breaks, and so on *ad infinitum*.

Obviously, I don't recommend you buy your child a data base so he or she can emulate Eddie's tactics. What I do recommend is that you buy your fifth grader or older student a data base to help him or her develop higher-level thinking skills. I guarantee it will keep your child occupied longer than Lode Runner or Space Invaders ever will.

The Data Base: A Definition

A data base is simply a program that lets you gather information easily and put that information into a useful order. If you used a data base to keep track of your money, you'd create categories for your various kinds of expenses. Depending on how it was set up, the data base could then help you determine which purchases made on a given day exceeded \$15, and which of these were tax-deductible. Your child can "get organized" while having fun with a data base.

MACHINE



Had Eddie Langer kept his data on a computer through a data base, he could have been learning averaging skills, graphing and charting, and perhaps even some higher-level thinking skills—making comparisons, analyzing data, drawing conclusions, and even problem-solving (especially if he were trying to determine the best time to pull off one of his pranks).

A Data Base for Your Child: A Rationale

You're probably not thinking of buying your child a data base as you walk down the rows of educational software in your local software store. But you should be.

A data base, when used correctly with a parent's gentle guidance, can open up new worlds to a child. It can help make the mundane interesting. For example, a data base can help your enterprising daughter keep track of customers on her paper route. Depending on the data base, she could print out monthly bills with a personalized message—great for helping to earn bigger tips. A data base could even be handy in documenting late payments. More important, though, a data base can help her develop those cognitive skills I mentioned above.

Your child's data-base project, moreover, can lead to other things. A project identifying by breed all of the dogs in the neighborhood could expand to include other animals, and from there become a school or science fair project.

Using a data base can result in other forms of learning. For example, have your daughter chart the amount of time everyone in the family watches television, and you both might be surprised. Then have her ascertain the days of heaviest viewing, and analyze the kind of programs watched as well as the genre of commercials for individual programs. Her findings will probably pique the whole family's interest.

If nothing else, your daughter will be so busy working on her data base she won't have time to *watch* television.

Household Inventory

Among the more constructive database projects your child can pursue is a household inventory—a list of valuable possessions you can refer to, particularly in case of fire or theft. Most data bases can make a quick job of this Figure 1. With a simple data-base program, your child can create a household inventory like this one.

ITEM	BRAND/MODEL	LOCATION	SERIAL #	PUR. DATE	PUR. PRICE
COMPUTER	APPLE +	DEN	A64321	7/2/79	1150
KEYBOARD	EPS	DEN	42434T	6/23/82	300
PRINTER	JUKI 6100	DEN	LKF43K34	9/23/83	500
TYPEWRITER	OLYMPIA ES100	DEN	424343	3/28/84	600
GUITAR	MARTIN D-18	FAMILY ROOM	MG4234	12/20/72	495
STEREO	PHASE LINEAR AMP	FAMILY ROOM	XRB41232	2/24/82	800
GUITAR	MOZRITE	FAMILY ROOM	424343	5/30/68	325
TELEVISION	SONY 19"	FAMILY ROOM	45354	5/13/81	499

chore. Set up a file called INVENTORY with fields for the name of the item, brand name, its location, the serial number (if any), and current value or original purchase price (see **Figure 1**).

Ask your child to inventory the entire house for anything of value. (It's better to have too many items rather than too few.) Print out multiple copies of the list and store them in several secure places, including your safe deposit box. Should disaster strike, you'll be able to settle with your insurance company quickly and efficiently. Don't make the mistake of keeping the record on floppy disk only. If you're robbed, chances are you'll lose your computer system.

You might even consider rewarding your child with a \$5 or \$10 payment for a job well done. (I've never found a motivator for kids more effective than cold, hard cash.) After all, should you ever need the information, you'll have saved yourself a lot of money and grief through being prepared. And make sure your child knows that he or she is providing a useful service for the whole family.

Unless your child is unusually precocious, he'll need you to set up the data base the first time. Keep the fields down to four or five to begin with. Ask him to catalogue all the software you both use. Give him an example (see **Figure 2**) to get him started.

A Gardening Calendar

The next project could entail scheduling garden maintenance. For example, have your child set up a calendar to show when to prune the roses and fruit trees, when to spray each plant, when to sow seeds, and so on. Then he should draw up lists showing you all the tasks to be accomplished in both alphabetical and chronological order. An additional field could break the lists down into front-yard chores and backvard chores. Leave a blank column for noting when each chore was accomplished-handy for analyzing next year why the Elberta peach tree didn't do so well this year.

Figure 2. A software-inventory data base, with just a few fields, can introduce children to cataloguing and record-keeping.

2/2/85			P	AGE
NAME	PUBLISHER	ТҮРЕ	NUMBER	FIL
ALIEN RAIN	BRODERBUND	GAME	84	в
DATA FACTORY	MICRO LAB	DATA BASE	88	Α
DOSS BOSS	BEAGLE BROS.	UTILITY	90	D
MASK OF THE SUN	ULTRASOFT	ADV. GAME	86	В
PLE	SYNERGISTIC	UTILITY	89	D
WORDSTAR	MICROPRO	WORD PROCESSING	83	A
WURST OF HUNTINGTON	HC	ENTERTAINMENT	87	ċ

Circle 197 on Reader Service Card.

For Value Line's New Investment Software.

5)

"VALUE/SCREEN is a fast fundamental analysis screening package that can save you hundreds of hours in screening and analysis time . . . It is a powerful and flexible program. . .? PC Magazine (July 10, 1984)

"I recommend this program to . . . anyone . . . who wants the ability to sift easily and rapidly through large amounts of monthly stock market statistical data."

Financial and Investment Software Review (January/February 1984)

"... saves me 2 days work per week." Business Consultant, McAllen, Texas

"... it makes perfect sense that Value Line should have sought to boil down its database into a package that could run on a personal computer. This is just the kind of information that makes VALUE/SCREEN particularly valuable... Wall Street Computer Review (August/September 1984)

"It is so user-friendly, a complete idiot could operate it. It is almost impossible to make an error." Money Manager, Carlisle, Mass.

"... I found the program interesting and useful..." Computerized Investing (April, May 1984)

"With VALUE/SCREEN and my computer I can do months of tedious evaluations in a couple of hours a month. Instead of following only 20 or 30 stocks, I can follow over 1,000 in a moment's notice."

IBM Advanced Customer Service Representative, San Antonio, Texas

ALUE/SCREEN: The only investment software you'll ever need. Stock Selection * Data Disks Stock Reports * Portfolio Management

Get VALUE/SCREEN Today!

I want VALUE/SCREEN!

Dept .348K01

- □ I'd like the \$39 trial offer, which includes complete documentation, 2 program disks, and a current data disk-PLUS the next monthly updated data disk.
- □ I'd like an immediate 12 month subscription to VALUE/SCREEN with 12 monthly data disks for \$443 or 4 quarterly data disks for \$211.

Tax-deductible if used in managing your investments. Purchase is nonassignable. NY residents, add sales tax.

Doroonol	aama	utor on	uinmor	nt.
Personal	comp	ulerey	uipillei	п.

□ IBM □ PC □ XT □ Portable

- □ Apple II, II+, Ile. 80-column display recommended.
- □ My check for \$ _____ is enclosed.

 Please bill my
 American Express
 MasterCard
 Visa Exp. Date _____

Account # _

Signature _ Name_

Address

City ____

ZIP.

Value Line, Inc. 711 Third Avenue NY, NY 10017

___ State ___

This project isn't simple; it involves more than the computer itself. Creating a garden maintenance schedule means getting out a reference book to learn plant names, individual plant care, the use of pesticides, and so forth. You child will need to do some reading and research—skills naturally carried over into schoolwork.

More Applications

A data base can help your high schooler get organized for term paper assignments. My own method of termpaper research used to involve stacks of 3-by-5 file cards with various bits of information on a subject summarized from encyclopedias, magazines, books, and journals. I'd lay these cards on the living-room floor (hoping my younger brother didn't come through in a playful mood) and look for matches among the various cards. As I found matching items I'd arrange them in some sort of order and then refer to them as I wrote my report. Does that sound familiar?

If that same information were put into a data base, the computer would make the matches much more quickly and efficiently, and would, no doubt, suggest matches I never considered. Such a data base could make writing the bibliography (the worst part of a term paper) a breeze.

Another use for a data base at home is to have your child enter references to the magazines he or she reads. The budding photographer might want to go back and find out where she read that article on how to shoot sunsets. The computer could find it in a hurry, and the data base itself is easily kept up to date.

Keeping track of articles in computer magazines could be especially helpful to both of you. Consider setting up such fields as Name of Magazine (*inCider*), Type (Computer), Date (April 1985), Article Title ("Data Bases for Kids"), and content (data-base programs). Periodically (no pun intended), your child can sort this list according to content, and then print it out.

The stamp, coin, or record collectors in your family will find data bases useful for classification. Using Ashton-Tate's dBase II, for example, I grouped my records according to artist, title, instrument played, medium (tape, record, or compact disc), and an identification number. I marked each album with that number and filed them in ascending order. Now I have a handy 32page printout of the 1500 jazz records in my collection.

Which Data Base?

You may want your child to have the "best" data base and be tempted to rush out and buy him or her a copy of dBase II. But to start off, what you really need is the simplest data base you can find. Inexpensive, or even free, copies of Apple File Cabinet are still floating around. Consult your local Apple user group for further suggestions, too.

The data base I used to print the figures in this month's column is a modified Apple File Cabinet from Apple Corps, Dallas, Texas. And chances are, on your System Master disk you already have a simple data base—Phone List—that you can modify easily.

For a more sophisticated data base that won't cost you a fortune, I recommend Software Publishing's PFS:File. It's powerful yet simple to use. Later, you may want to add PFS:Report. If you already own dBase II, don't buy another data base for your child; instead, set up the fields for him or her the first few times. Scholastic's *Microzine* (Volume 1, Number 4) once published a data base specifically for children aged 10 and up, and if you can find a copy in your local computer store's close-out bin, it might be a good buy.

Friendly Filer

A new data-base program for children was recently issued by Grolier (the publishers of encyclopedias and children's books). Friendly Filer, one of the first packages in Grolier's new line of educational software, is an easyto-use data base appropriate for ages 8 (and perhaps even younger) and up. I'd recommend it to adults as a training course in data bases.

Friendly Filer is the easiest data base—both to learn and to use—on the market today. I found I could work with it almost immediately and had pretty well mastered the program before consulting directions. A sample data-base file of U.S. presidents accompanies the main program.

Searching by up to seven fields is simple. Like dBase II, Friendly Filer sorts only one field at a time.

Adults will find the program's intro-

duction slow and boring, while children might enjoy the InfoImp character who guides them through data base functions. Both a tutorial and a practice program will help anyone new to data-base operations.

My one complaint is that on neither of my Apple II Pluses (with upper/lowercase chip and shift key adapter) are lowercase letters displayed. Everything prints out as lowercase, though, unless I use a shift key, in which case all letters are displayed as uppercase.

Don't confuse this program with dBase II or one of the other powerful data bases. It takes a maximum of 360 records, seven fields per record, and 37 characters per field. The sort won't win any speed records, but it's adequate. On the other hand, there are no commands to memorize. The documentation is clear and offers several good applications suggestions.

Conclusion

No matter which data-base program you choose, finally, you'll be doing your child a favor by exposing him or her to vital skills often neglected in a standard curriculum.

Thanks for reading.

Product Information

dBase II

Ashton-Tate 9929 West Jefferson Boulevard Culver City, CA 90230 (213) 204-5570 \$495

Friendly Filer

Grolier Electronic Publishing 95 Madison Avenue New York, NY 10016 (212) 696-9750 \$39.95

PFS:File

Software Publishing 1901 Landings Drive Mountain View, CA 94043 (415) 962-8910 \$125

You can address correspondence to Fred Huntington at 21721 Marjorie Street, Apt. 223, Torrance, CA 90503.

A P P L E R C L I N I C

The Apple Clinic is a forum for discussing Apple II hardware and related subjects. If you have questions or answers, or wish to make a statement, write to Jim Sather, Apple Clinic, inCider, 80 Pine Street, Peterborough, NH 03458.

A 4-Pin Video Adapter

My Franklin ACE 1200 came with the ACE 80 CPU Card (essentially the PCPI Applicard) and two half-height 40-track drives. I recently purchased an RF modulator called SUP'R MOD II. My problem arose when I attempted to have both a monochrome monitor for 80-column text and a color TV for color graphics on-line at the same time. As you are aware, both the four-wire cable from my 80-column card (ACE Display Card) and the four-wire cable from the modem have designs upon the same single set of pins.

I attempted to circumvent the problem by using an RCA cord to go from the video output at the rear of the Franklin up to the auxiliary video input on the modulator. This arrangement produced no signal at all on the TV. I've attempted to get a connector that would fit on my set of pins and split the signal, giving me two sets of pins to which I could then connect both the monitor and the modulator for the TV, but again to no avail. Your assistance in this matter will be greatly appreciated.

> Kenneth E. Lavoie APO NY, NY

It isn't enough just to connect video to the modulator, Kenneth; the modulator also requires DC power, normally obtained (in addition to video) from the 4-pin video connector. I suggest that you build an adapter that will extend the 4-pin connector, so you can connect more than one device to it.

The photographs below of three adapters I built should give readers some ideas for building their own. These adapters are constructed from single-row headers with .1inch pin separation (such as the AP Products 929974-01-36-R female. 929834-01-36-R straight male, and 929835-01-36-R right-angle male headers). One of the pictured adapters also uses a small piece of hobbyist PC board, but as the other adapters illustrate, the PC board isn't necessary. All of the required parts are available in many computer-oriented electronics stores. One mail-order house that carries them is Digi-Key Corp., P.O. Box 677, Thief River Falls, MN 56701;

by Jim Sather

(800) 344-4539. You can contact them to obtain their catalog.

The single-row headers come in 36-pin sections that can be broken off. You only need a 4-pin female section and two 4-pin male sections to build an Apple II adapter. The one that uses a PC board is stronger than the other two, but all three are surprisingly strong. You can make them even stronger by filling the gaps between the soldered pins with hot glue or epoxy cement.


Bank-Switching Blues

I'm sure you receive a lot of questions on Apple //e memory management; here's one more for the heap. I've pored over the Apple reference manual trying to understand what's happening, and why, with that upperbank switched memory.


•Why is there an extra 4K of RAM from \$D000-\$DFFF, and what's it used for?

• In the Apple //e Reference Manual, page 132, the illustration of I/O memory raises more questions than it answers. What do they mean by "internal" ROM?

• In the reference manual addendum, there's a listing of the 80-column firmware, addressed at \$C100-\$C3FF. Is



Three-quarter view of adapters.



Bird's-eye view of adapters.

Photography: Tors

this firmware in "internal ROM" except for the \$C300 page or what? • How much memory is being addressed altogether?

A big bank-switched thanks for your help!

Ray Geschke Cleveland, OH

Good answers to your questions would take more space than I have here, Ray. I've explained Apple //e memory management at length in my book, Understanding the Apple IIe, but I can only touch briefly here on the subjects you raise.

The Apple //e memory map is a modified version of the memory map of the Apple II with 16K RAM card in slot 0. A peripheral card in the Apple II can steal response to \$D000-\$FFFF from motherboard ROM by pulling INHIBIT' low; that's how the 16K RAM card works. Since 16K of RAM is accessed at a 12K address range, there is 4K left over. Apple solved this problem in their 16K RAM card by bank switching the \$DXXX range, and all imitations (including the Apple //e high RAM) followed suit. Some Apple programs use the secondary \$DXXX bank for data storage, and a few (such as Beagle Bros' GPLE) actually reside in the secondary \$DXXX bank.

In the Apple II, \$D000-\$DFFF is assigned to motherboard ROM and \$C100-\$CFFF is assigned to peripheral slot ROM. In the Apple //e, \$D000-\$FFFF is switched between ROM and high RAM, and \$C100-\$CFFF is switched between peripheral slot ROM and internal (motherboard) ROM. The 80-column firmware (\$C3XX, \$C800-\$CFFF), some monitor subroutines (\$C100-\$C2FF), and the firmware diagnostics (\$C400-\$C7FF) reside in the internal ROM space.

It's possible to use internal ROM subroutines in your assembly-language programs, but Apple doesn't condone this practice. They reserve the option of changing all firmwaresubroutine base addresses except those listed in the back, or on page 76, of the //e reference manual. Programs that call unlisted subroutines may become obsolete when Apple releases future upgrades to Apple //e "It's much easier to find a conversion transformer in Kuwait or in Japan than it is over here."

firmware. The only internal ROM subroutines listed are AUXMOVE (\$C311) and XFER (\$C314); calling other internal ROM subroutines is risky. If these consequences don't bother you, call an internal ROM subroutine by setting the INTCXROM soft switch (W\$C007) and calling the subroutine via JSR.

In answer to your final question, the Apple //e MMU (Memory Management Unit custom IC) supports MPU access to 64K of motherboard RAM, 64K of auxiliary card RAM, and 16K of motherboard ROM. Since the 6502 has only a 64K addressing range, the memory is heavily bank switched. Through use of state-ofthe-art ICs and bank-switching schemes, auxiliary cards or peripheral cards can be designed that extend Apple //e memory beyond a megabyte.

Taking Apples Overseas

My computing system includes a //e, Gemini 10X printer, two drives (one Apple drive, one Shugart 400A), and the System Saver from Kensington Microware. I'll be moving to an Asian country which uses 240 volts, and have the following options for my beloved computer:

• Sell the system in Canada.

• Change the transformer inside the //e and Gemini to suit 240V.

• Obtain a transformer that converts 240V to 110V, then plug the System Saver into it to avoid altering the innards of any equipment.

I'm no electronics expert, so the third option seems the most secure.

I'd like to have your advice, and if you agree with my conclusion, please

suggest a transformer I can purchase in North America. (I don't trust cheap oriental imitations, and, heck, my Apple deserves the best, right?)

> Oliver Hui Scarborough, Ontario

Since you referred to your Apple as "beloved," you'd better take it with you. You will, however, be faced with two problems: power incompatibility and video incompatibility. As you suggest in your final option, an external transformer should solve the power problem. Bringing your own monitor or television with you should solve the video problem.

You didn't say which country you were going to, but from the 240V household power, I'll guess it's a country that uses the PAL (Phase Alternating Line) television system. Your Canadian Apple //e has an NTSC (National Television Systems Committee) motherboard whose video output isn't compatible in scanning rate or color representation with any monitor or television easily accessible in the country you are going to live in.


I recommend that you purchase a 115V/240V transformer when you arrive at your destination. I've operated a multitude of American electronic gadgets in Kuwait and in Japan, and my experience is that it's much easier to find a conversion transformer over there than it is over here. Even if the country is off the beaten path, you'll probably find a variety of well-made transformers that suit your needs. It's also usually the case that a new arrival can benefit from the experiences of old hands who know of every shop and alley that can meet the needs of foreigners. By all means, look for a transformer in the electronics stores in the Toronto area. Be prepared, though, for some frustration before you find what you're looking for.

The transformer you want will have a plug that fits into 240V receptacles, one or more sockets that accept 115V plugs, and a circuit breaker or switch/fuse combination that protects the transformer from current overload and lets you switch power on and off. I recommend a 400-watt (same as 400W, 400V-A,

APPLIED ENGINEERING To a World of Compromise, We Make No Contribution

THE NEW TIMEMASTER II H.O.

- Absolutely, positively, totally PRO-DOS and DOS 3.3 compatible.
- Time in hours, minutes, seconds and milliseconds (the ONLY PRO-DOS compatible card with millisecond compatibility).
- 24 hour military format or 12 hour with AM/PM format.
- Date with year, month, day of week and leap year.
- Eight software controlled interrupts so you can run two programs at the same time (many examples are included).
- The only card recognized by both the



- DOS 3.3 and PRO-DOS versions of Apple Writer IIe.
- Appleworks will now time and date stamp all your data automatically.
- Compatible with ALL of Apple's languages. Many sample programs for machine code, Applesoft, CP/M and Pascal on 2 disks.
- On-board timer lets you time any interval up to 48 days long down to the nearest
- millisecond. Rechargeable nickle-cadmium battery will
- last over 20 years. Two BSR/serial ports for future expansion.

NO NO

Z-80 PLUS

Now Includes New 4.0[™] Software Enter the CP/M world with the new Z-80 Plus card from Applied

programs. Only the Z-80 Plus comes standard with the new 4.0

software, the most advanced system for running CP/M programs

emulation for popular memory expansion boards (those made by

system with more storage. You also get menu driven utilities that

ever. Only CP/AM 4.0[™] has advanced features like built-in disk

Apple and Applied Engineering and others) to give you a faster

are much easier to use than the older CP/M utilities so you can

own the Z-80 Plus, you can upgrade to the 4.0 software for only

\$29. The Z-80 Plus runs older CP/M programs too, down to Version 1.6 (2.2 is the most popular). With the Z-80 Plus you can

run the largest body of software in existence. Simply plug the Z-

80 Plus into any slot in your Apple. You'll have two computers in one and the advantages of both, all at an unbelievably low price. • TOTALLY compatible with ALL CP/M software.

The only Z-80 card with a special 2K "CP/M detector" chip. Fully compatible with microsoft disks (no pre-boot required) Specifically designed for high speed operation in the Apple IIe

(runs just as fast in the II+ and Franklin). Runs WORD STAR, dBASE II, TURBO PASCAL, FORTRAN-80, PEACHTREE and ALL other CP/M software with no pre-boot. A semi-custom I.C. and low parts count allows the Z-80 Plus to

fly thru CP/M programs at a very low power level. (We use

Does EVERYTHING the other Z-80 boards do, plus Z-80

get down to all that great CP/M software faster. If you already

Engineering and introduce your Apple to thousands of new

	PRO-DOS	INCLUDES DOS DATER	MILLISECOND	YEAR	LARGEST SAMPLE SOFTWARE	REMOTE SET PORT	BSR PORT	EMUL
H.O	YES	YES	YES	YES	YES	YES	YES	
BRAND A	NO	NO	YES	NO	NO	NO	NO	
BRAND C	NO	NO	NO	NO	NO	NO	NO	
BRAND M	NO	NO	NO	NO	NO	NO	NO	
BRAND P	YES	YES	NO	YES	NO	NO	NO	
BRAND S	NO	NO	NO	YES	NO	NO	NO	
BRAND T	YES	NO	NO	NO	NO	NO	YES	

Full emulation of all other clocks. Yes, we emulate Brand A, Brand T, Brand P, Brand C, Brand S and Brand M too. It's easy for the H.O. to emulate other clocks, we just drop off features. That's why the H.O. can emulate others, but none of the others emulate us. The Timemaster II H.O. will automatically emulate the correct clock card for the software you're using. You can also give the H.O. a simple command to tell it which clock to emulate. This is great for writing programs for those poor unfortunates who bought some other clock card.

REMOTE CONTROL

Our BSR X-10 interface option for the H.O. allows you to remotely control up to 16 lights and electrical appliances through your BSR X-10 home control system in your home or office. You're already wired because a BSR system sends its signals over regular 120 volt wiring. That means you can control any electrical device in your home or office without additional wiring.

PRICE \$129.00 BSR Option (may be added later) \$49.00

VIEWMASTER 80

There used to be about a dozen 80 column cards for the Apple. Now there is only ONE.

- TOTALLY Videx Compatible.
- 80 characters by 24 lines, with a sharp 7x9 dot matrix.
- On-board 40/80 soft video switch with manual 40 column override.
- Fully compatible with ALL Apple languages and software-there are NO exceptions.
- Low power consumption through the use of CMOS devices.
- All connections are made with standard video connectors.
- Both upper and lower characters are standard.
- All new design (using a new Microprocessor based C.R.T. controller) for a beautiful razor sharp display.
- The VIEWMASTER incorporates all the features of all other 80 column cards, plus many new improvements.

	PRICE	BUILT-IN SOFTSWITCH	SHIFT KEY SUPPORT	LOW POWER 80 DESIGN	COLUMN	7X9 DOT MATRIX	LIGHT PEN INPUTS	40 COLUMN OVERRIDE	
VIEWMASTER	139	YES	YES	YES	YES	YES	YES	YES	YES
SUPRTERM	MORE	NO	YES	NO	NO	NO	NO	YES	YES
WIZARD 80	MORE	NO	NO	NO	NO	YES	NO	YES	YES
VISION 80	MORE	YES	YES	NO	NO	YES	NO	NO	NO
OMNIVISION	MORE	NO	YES	NO	NO	NO	NO	YES	YES
VIEWMAX 80	MORE	YES	YES	NO	NO	YES	NO	NO	YES
SMARTERM	MORE	YES	YES	NO	NO	NO	YES	YES	NO
VIDEX	MORE	NO	YES	YES	NO	YES	YES	NO	YES

The VIEWMASTER 80 works with all 80 column applications including CP/M, Pascal, WordStar, Format II, Easywriter, Apple Writer II, VisiCalc, and all others. The VIEWMASTER 80 is THE MOST compatible 80 column card you can buy at ANY price! **PRICE \$139.00**

SUPER MUSIC SYNTHESIZER —

- Complete 16 voice stereo music synthesizer on one card. Just plug it into your Apple, connect the audio cable (supplied) to your stereo, boot the disk supplied and you are ready to input and play songs.
- It's easy to program music with our compose software. You will start right away by inputting your favorite songs. The Hi-Res screen shows what you have entered in standard sheet music format.
- Now with new improved software for the easiest and the fastest music input system available anywhere.
- We gives you lots of software. In addition to Compose and Play

END MOCKINGBOREDOM programs, 2 disks are filled with over 30 songs ready to play. Easy to program in Basic to generate complex sound effects. Now your games can have explosions, phaser zaps, train

- whistles, death cries. You name it, this card can do it. Four white noise generators which are great for sound effects.
- Full control of attack, volume, decay, sustain and release.
- Our card will play notes from 30HZ to beyond human hearing.
- Automatic shutoff on power-up or if reset is pushed.
- Many many more features.

the Z-80A at a fast 4MHZ.)

interrupts.

- Works in any slot of a IIe or II+ including slot 3 of a IIe.
 - **PRICE \$159.00**

PRICE \$139.00

Our boards are far superior to most of the consumer electronics made today. All I.C.'s are in high quality sockets with mil-spec, components used throughout. P.C. boards are glass-epoxy with gold contacts. Made in America to be the best in the world. All products work in Apple IIe, II, II+ and Franklin. Applied Engineering also manufactures a full line of data acquisition and control products for the Apple; A/D converters and digital I/O cards, etc. Please call for more information. All our products are fully tested with complete documentation and available for immediate delivery. All products are guaranteed with a no hassle **THREE YEAR WARRANTY**.

.



Call (214) 492-2027, 9 a.m. to 11 p.m. 7 days a week or send check or money order to P. O. Box 798, Carrollton, Texas 75006. MasterCard, Visa and APPLIED ENGINEERING C.O.D. welcome. No extra charge for credit cards. Texas residents add 5%% sales tax. Add \$10.00 if outside U.S.A.

or 400 volt-ampere) transformer, since it will be feeding a computer, fan, printer, and television or monitor. You probably could get by with 300W if your television or monitor draws 100W or less, but you'll have no room for expansion. Transformers are a little expensive, so I wouldn't blame you for trying to cut corners. Just remember that burning up 200W transformers won't make you rich.

Be sure to take along a 115V multiple outlet extension cord to plug into the 115V receptacle of the transformer. In fact, take two of them. You'll be dearly pressed to find such an extension cord where you are going.

I was startled by your expressed opinion of the quality of oriental electrical and electronic components, Oliver, and I strongly disagree. Any country is capable of manufacturing shoddy goods, but I believe the electrical and electronic goods that come from places like Japan, Taiwan, Hong Kong, and Thailand are, on the whole, as well made as anything being produced in the West.

Here are 70 reasons to buy at Elek-Tek,		o to 43% gested Ret. prices on
not to mention the		
	EPSUN • UKIDATA	• Gemini • NEC
fastest delivery	• TOSHIBA • C	OMREX • TTX
anywhere.	EPSON®	
PRINTER ACCESSORIES 1. FR 192 Epson 80 col. ribbon \$3.50	7. RX 80/RX 80 FT CALL 8. RX 100 \$ 350 9. FX 80 +	
2. FR 193 Epson 132 col. ribbon	11. FX 100 575 12. LQ 1500 par 1150 13. Comrex II Comriter 360	
4. FF 7353 80 col. printer stand (metal) 15.00 5. FF 7354	14. SG 10 CALL 15. SD 10/15 CALL 16. SR 10/15 CALL OKIDATA OKIDATA	EPSON FX 80+ OTHER PRINTERS 20. TTX 1014
132 col. printer stand (metal)	17. Oki 84 CALL 18. Oki 92 CALL 19. Oki 93 CALL	21. SCM D200
APPLE PRODUCTS		ng for 10 boxes or more.
24. Apple Dumpling GX Graphics Interface \$70 25. Grappler P∟US	Maxell Box of 10 43. MF1 3½" SSDD \$ 34	56. 3M8SSDD 8" SSDD 21 57. 3M8DSDD
Graphics Interface 105 26. Buffered Grappler 16K Buffer (Expand to 64K) 165	44. MF2 3½" DSDD	8" DSDD
27. PKASO Enhanced Graph. Interface 120	45. MD1 5¼"SSDD	Dysan
28. Kensington System Saver Fan and Surge Suppr. 69	46. MD2 5¼"DSDD	58. Dys 12 5¼" SSDD
29. Super Cooling Fan Fan and Surge Suppr	47. MD2DD 51/4 "DSDD/96 TPI	59. Dys 22 5¼ " DSDD
30. Rana ELITE 1 SSSD Disk Drive 175	48. MD2HD 5¼"DSDD/IBM AT	51/4 " DSDD/96 TPI
31. Rana ELITE 2 DSSD Disk Drive	8" SSDD	51/4 " DSDD/IBMAT
32. Hana ELITE 3 DSDD Disk Drive 420 33. Rana Controller	8" DSDD	8" SSDD
34. ERAM 80 80 col; 64K RAM for IIe 115	51. 3M3SS 3½" SSDD	63. Dys 8228 8" DSDD
35. Novation Apple Cat II 300 Baud Modem 200	52. 3M3DS 31/2" DSDD	wabash
36. Novation 212 300/1200 Baud Modem	53. 3M5SSDD 5¼″ SSDD	64. WAB 1111 5¼″ SSSD
37. Nov 49059112 Mod. & Soft. for MacIntosh . 320	54. 3M5DSDD 5¼" DSDD	65. WAB 1212 5¼″ SSDD
38. Hayes Micromodem IIe 300 Baud Modem	55. 3M5DSDD96 5¼" DSDD/96 TPI31	66. WAB 2222 5¼″ DSDD
 39. Hayes Smartmodem IIc 300 Baud Modern for IIc240 40. Wico 501030 Analog Joystick	67. RSI 600 51/4" Head Cleaning I	Kit (30 Cleanings) \$ 6 Kit (20 cleanings) 25
41. Amdek Monitors CALL 42. Sakata Monitors CALL	69. MM 5 Media Mate-Holds 50	10 31/2" 9
CALL TOLL	FREE 800-621-1269 EXCEPT Illin	ois, Alaska, Hawaii
Corp. Accts. Invited. Min. Ord. \$15.00. Vise or MasterC P.R., Canada add \$10.00 first item) \$1.00 ea. add'1 shop Defectives Only: Most products replaced within 30 day rival (within 3 work days of delivery). Other problems of subject to availability	FREE 800-621-1269 EXCEPT IIII in dy Mail or 800-621-1269 EXCEPT IIII a handi. Shipmana to Li addresa add 7% tax, Prices abd o purchase with identical marchandise only. Computer oversed by mr. warranty. ALL ELEXTEX MERCHANDISE is TEEK, inc. 6557. N. Lince. (312) 631.780	sonal Check (2 wka. to clear) Add \$4.00 1st liem. (AK, Hi, j. to change. WRITE for the catalog. RETURN POLICY: not large petphenals replaced only when defective on ar- BRAND NEW, FIRST QUALITY AND COMPLETE. Delivery

Circle 404 on Reader Service Card.

Undocumented 6502 Op Codes

I recall reading that the 6502 MPU has some unsupported and undocumented (officially) op codes and addressing modes. Have these ever been documented by any hackers? I'm not yet into assembly language, but I'm eager to start soon.

> Ralph C. Moredock Campbell, CA

They probably have been documented, but I don't know where or when. I've never paid much attention to them myself. Your letter stimulated my curiosity, however, and I decided to spend a short time investigating. Short time, my eye! The accompanying Table is the result of several days' investigation of a Synertek 6502 (marked 8307, S10891, 370-6502) operating in an Apple //e with all slots occupied. These results may not apply to other manufacturers' 6502s, other Synertek 6502s, or 6502s operating in different environments. They are, as you say, merely the results of a hacker's tinkering, not to be confused with reliable engineering data. I welcome corrections and further information on the subject from Apple Clinic readers.

I found that the undocumented op codes resulted in several classes of instructions: NOPs in several addressing modes, instructions that hang the 6502 at \$FFFF, combinations of two valid instructions, storing instructions, and loose ends. The combination instructions are generally the equivalent of performing two valid instructions in sequence. For example, the \$03 (ASL ORA ind,X) op code performs the equivalent of ASL ind,X followed by ORA ind,X with carry, minus, and zero flags set as if the two valid instructions were performed in sequence. Note that \$X3 op codes are combinations of \$X6 and \$X1 op codes, \$X7 op codes are combinations of \$X6 and \$X5 op codes, and \$XF op codes are combinations of \$XE and \$XD op codes. \$XB op codes are fairly unpredictable, although they sometimes seem to be a combination of \$XA and \$X9 op codes.

Table. Synertek 6502 op-code matrix. Unused op codes are shaded.

n	Ø	1	2	3	4	5	6	7	8	9	A	(3) B	с	D	E	F
Øn	BRK	ORA ind,X	(1)	ASL ORA ind,X	NOP zpg	ORA zpg	ASL zpg	ASL ORA zpg	PHP	ORA imm	ASL A	AND imm	NOP abs	ORA abs	ASL abs	ASL ORA abs
ln	BPL	ORA ind,Y	(1)	ASL ORA ind,Y	NOP zpg,X	ORA zpg,X	ASL zpg,X	ASL ORA zpg,X	CLC	ORA abs,Y	NOP A	ASL ORA abs,Y	NOP abs,X	ORA abs,X	ASL abs,X	ASL ORA abs,X
2n	JSR	AND ind,X	(1)	ROL AND ind,X	BIT zpg	AND zpg	ROL zpg	ROL AND zpg	PLP	AND imm	ROL A	AND imm	BIT abs	AND abs	ROL abs	ROL AND abs
3n	BMI	AND ind,Y	(1)	ROL AND ind,Y	NOP zpg,X	AND zpg,X	ROL zpg,X	ROL AND zpg,X	SEC	AND abs,Y	NOP A	ROL AND abs,Y	NOP abs,X	AND abs,X	ROL abs,X	ROL AND abs,X
4n	RTI	EOR ind,X	(1)	LSR EOR ind,X	NOP zpg	EOR zpg	LSR zpg	LSR EOR zpg	РНА	EOR imm	LSR A	AND LSR imm A	JMP abs	EOR abs	LSR abs	LSR EOR abs
5n	BVC	EOR ind,Y	(1)	LSR EOR ind,Y	NOP zpg,X	EOR zpg,X	LSR zpg,X	LSR EOR zpg,X	CLI	EOR abs,Y	NOP A	LSR EOR abs,Y	NOP abs,X	EOR abs,X	LSR abs,X	LSR EOR abs,X
6n	RTS	ADC ind,X	(1)	ROR ADC ind,X	NOP zpg	ADC zpg	ROR zpg	ROR ADC zpg	PLA	ADC imm	ROR A	AND ROR imm A	JMP (abs)	ADC abs	ROR abs	ROR ADC abs
7n	BVS	ADC ind,Y	(1)	ROR ADC ind,Y	NOP zpg,X	ADC zpg,X	ROR zpg,X	ROR ADC zpg,X	SEI	ADC abs,Y	NOP A	ROR ADC abs,Y	NOP abs,X	ADC abs,X	ROR abs,X	ROR ADC abs,X
8n	NOP imm	STA ind,X	NOP imm	ST(A·X) ind,X	STY zpg	STA zpg	STX zpg	ST(A·X) Zpg	DEY	NOP imm	ТХА	TXA AND imm	STY abs	STA abs	STX abs	ST(A•X) abs
9n (2)	BCC	STA ind,Y	(1)	ST(A•X) ind,Y	STY zpg,X	STA zpg,X	STX zpg,Y	ST(A·X) zpg,Y	TYA	STA abs,Y	TXS	ST(A·X) abs,Y	STY abs,X	STA abs,X	STX abs,Y	ST(A•X) abs,Y
An	LDY imm	LDA ind,X	LDX imm	LDX LDA ind,X	LDY zpg	LDA zpg	LDX zpg	LDX LDA zpg	TAY	LDA imm	ТАХ	LDA LDX imm	LDY abs	LDA abs	LDX abs	LDX LDA abs
Bn	BCS	LDA ind,Y	(1)	LDX LDA ind,Y	LDY zpg,X	LDA zpg,X	LDX zpg,Y	LDX LDA zpg,Y	CLV	LDA abs,Y	TSX	(4) abs,Y	LDY abs,X	LDA abs,X	LDX abs,Y	LDX LDA abs,Y
Cn	CPY imm	CMP ind,X	NOP imm	DEC CMP ind,X	CPY zpg	CMP zpg	DEC zpg	DEC CMP zpg	INY	CMP imm	DEX	(5) imm	CPY abs	CMP abs	DEC abs	DEC CMP abs
Dn	BNE	CMP ind,Y	(1)	DEC CMP ind,Y	NOP zpg,X	CMP zpg,X	DEC zpg,X	DEC CMP zpg,X	CLD	CMP abs,Y	NOP	DEC CMP abs,Y	NOP abs,X	CMP abs,X	DEC abs,X	DEC CMP abs,X
En	CPX imm	SBC ind,X	NOP imm	INC SBC ind,X	CPX zpg	SBC zpg	INC zpg	INC SBC zpg	INX	SBC imm	NOP	SBC imm	CPX abs	SBC abs	INC abs	INC SBC abs
Fn	BEQ	SBC ind,Y	(1)	INC SBC ind,Y	NOP zpg,X	SBC zpg,X	INC zpg,X	INC SBC zpg,X	SED	SBC abs,Y	NOP	DEC SBC abs,Y	NOP abs,X	SBC abs,X	INC abs,X	INC SBC abs,X

Notes:

(1) Five-cycle instruction which ends with 6502 hung at \$FFFF. Must reset 6502 to escape.

(2) If indexing across page boundary with op codes \$93, \$9B, \$9C, \$9E, or \$9F, resulting ADH is expected ADH ANDed with stored data.

(3) \$XB op codes are hard to predict. Programmers beware.

- (4) Transfer stack pointer ANDed with operand at abs,Y to accumulator and X-register.
- (5) $X = (A \bullet X) imm$, where imm is the immediate operand. The carry flag is not a subtraction input. The carry, minus, and zero flags are affected, but the overflow flag is not affected.
- (6) Op codes \$0B and \$2B: MSB of accumulator shifted to carry after AND imm performed.

(7) Op code \$6B: Carry and overflow flags affected strangely.

(8) Op codes \$8B and \$AB: Result in accumulator sometimes ANDed with \$EE. This may vary with data bus loading.

(9) Unused op codes are shaded.

(10) A•X indicates the logical AND of the accumulator and X-register.

CLASSIFIEDS

Miscellaneous

LOWEST PRICING IN THE INDUSTRY!

We're celebrating over one year of bargain prices from Computer Excel and we're offering free shipping and free replacements on defectives guaranteed within the continental U.S. 1,700 + Apple products for the II, II +, //e, Mac, Lisa found in our complete catalog for \$1.00 can be ordered and received quickly. Just compare these Apple II specials: Micromodem //e = \$210.00; Grappler + = \$107.00; DB Master Ver.4 + = \$214.00; Koalapad w/Koalapainter = \$75.00; Flight Simulator II = \$34.40; Pinecom 64K Apple compatible computer = \$375.00; Microsci A2 disk drive = \$198.95; Mach III Joystick = \$34.98; The Hitchhiker's Guide to the Universe = \$27.00; MDI-Maxell diskettes (10) = \$17.97; PFS File = \$79.16; Citizen 160 CPS Dot Matrix/ near letter quality mode/18 mo. warranty/10" Printer = \$359.00. PA res. add 6% sales tax. Send check or money order to:

COMPUTER EXCEL 162 East Sanner St. Somerset, PA 15501

BOOKKEEPING SYSTEM

Intro. HAMS(tm): The One Account Manager System for the Home and Small Business RECONCILES CR CARD ST'MNTS & Check Books Up to 100 Accounts—Any mix of: IN-COME, CHECKING, SAVINGS, CASH, CREDIT, EXPEN.s Default entries; HELP screens; Unlocked User Man; Req 80-col //e w/2 drives; DMP \$59.95 + \$2.50 Ship; NY Res. add Sales Tax.

HILDRETH SOFTWARE, INC. 127 Sannita Dr. Rochester, NY 14626

Entertainment

SOCIAL STUDIES

Travel across wildest Africa on the trail of a mysterious gem! Brave the dangers of the dark continent! The adventurer in your family can learn and find excitement in ADVENTURES IN AFRICA! Vocabulary list and two maps included. Apple IIe disk, only, \$22. pp. Send check or money order to:

GOLDENSOFT 5095 Pine Ridge Dr. Golden, CO 80403

Services

TRY US BEFORE YOU BUY!

l	Print Shop \$31.25
I	Mind Prober \$35.95
l	Dollars & Sense \$62.50
l	Crossword Magic \$32.95
I	PFS:File etc \$78.00
l	Koalapad \$78.00
	HOOSIER SOFTWARE

Box 275, Goshen, IN 46526 (219) 534-1012

COMPUTER MEDIA PRODUCTS

31/2 \$ 51/4 \$ 8 guaranteed turn around. Duplication on premium diskettes. 150 + formats: Mac, Apple, IBM, Tandy. Copy protection. Custom packaging, Serialization—place a blanket order now, drop ship large or small quantity at a fixed price.

\$\$ Service \$\$ Quality \$\$ Service \$\$ Quality \$\$ Service \$\$ Quality \$\$ COMPUTER MEDIA PRODUCTS

5482 Complex Street San Diego, CA 92123 (617) 565-7802

Games

\$3 ADVENTURE HINT BOOKS

Coded clues, solutions, maps: Any Zork, Enchanter, Planetfall, Witness, Infidel, Deadline, Starcross, Original Adventure, Masquerad, Expedition Amazon, The Quest, Coveted Mirror, Transylvania, Wizard and Princess, Mask of Sun, Serpent's Star, Ulysses, Mystery House, Death Caribbean, Drk Crystal. Clues, solution-Ultima III. Wizrdry, Knight Di or Legacy maps.

> ASPEN SOFTWARE Box 1962 Boulder, CO 80306

EAMON ENHANCED!

Eamon is the now classic computer game system that offers over 80 different adventures for the discriminating Apple owner. Eamon will run on almost any Apple. If you have a 64K II + or //e, you should consider Super-Eamon, which adds Hi-Res graphics (and other neato-keen things) to the system. Super-Eamon is available for \$20 + \$2 postage. For more information about the Eamon Adventure System, and Super-Eamon, write us.

LITTLE GREEN SOFTWARE PO Box 459 Glenwood Landing, NY 11547

Education

DIET WISE

Diet Wise Software puts you in control of your nutrition in ways impossible before. Now everything is at your fingertips to make it easy to follow diets, control weight, or simply live better. Nutrient data base has 800 + foods and 15 nutrients including calories, sodium, cholesterol, sugar. Apple 64K(80 col) IBM, CP/M (\$40-\$120). Professional version, Nutripak available. Visa/Master Card.

> NUTRITIONAL DATA RESOURCES P.O. Box 540-1 Willoughby, OH 44094 (216) 951-6593

DEVELOP YOUR ESP

ESPWARE offers extrasensory tests based on numbers, colors and shapes, and rates your abilities in remote viewing, clairvoyance, telepathy and psychokinesis. Very easy to use. For Apple II/II + /C/E and compatibles. Send \$34.95 + \$2 post & handling (CA res + \\$2.25 sales tax) to:

> JMG ASSOCIATES 762 Knoll Dr. San Carlos, CA 94070

Hardware

APPLE COMPATIBLE HARDWARES

1/2 HEIGHT FLOPPY DISK DRIVES for II, II + , & IIe—Direct Drive System, auto. DOS selection, w/cable—ONLY \$129.95

4 COLOR MINI PRINTER/PLOT-TER - 8-bit Parallel Centronics Type Interface, compact size & light weight— ONLY \$149.95

VISA, MC, COD/100% Money back Guarantee.

VIDEO LOGIC CORP. 597 N. Mathilda Avenue Sunnyvale, CA 94086 (408) 245-8622

Business

GRAPHIC PACKAGE

Add-on Graphic Subroutines (Axes, Scale, Mark, Plot, Label, Comment etc.) for your application program, plus stand-alone advanced plot and data-file programs, plus shape program with over 30 symbols and alphanumerics. \$29.95. Similar package for HP7470/ equivalent plotter at \$39.95. Apple II +, //e, //c. Free literature.

MARCUS SYSTEMS Box 440113 Houston, TX 77244 (713) 556-5365

Utilities

TIRED OF REPLUGGING II + GAME CONTROLLERS

THE GAME I/O BUSS delivers the versatility of individual selection and concurrent use of up to eight controllers without replugging. \$39.95 postpaid.

> I/O EXPRESS, INC. 78-82 Reade St. N.Y.C. 10007 (212) 962-2679

Software

US\$8.00 INCLUDED DISK!

Yes, we have thousand name brand disk programs for Apple II, II +, IIe (Business, Education, Games etc.), all @US\$8.00 per pc (including register air mail handling). Manuals for programs available separately at unbelievable prices. Write immediately with US\$1.00 for your airmail catalogue:

> RELIANT P.O. Box 33610 Sheung Wan Hong Kong

Use the Classifieds!

Circle 227 on Reader Service Card.

TEACH YOUR OLD APPLE SOME NEW TRICKS with these peripheral cards from Checkmate Technology, Inc.

MultiView 80/160 Card^{T*} An intelligent video card for the Apple][+ and //e. 7 screen sizes: 80×24 , 80×32 , 80×48 , 96×24 , 132×24 , 132×30 , and 160×24 . A must for spreadsheet, word processing, and data base work. Use with inexpensive monitors. AppleWorks driver, reverse scrolling, & highlighting are standard. Other features include optional **PRICE \$349.95** built-in function keys.

//e MaxiRam Card[™] A //e 80-column card w/64K that can be expanded to 576K by the user. Fits in aux. slot of //e. Replaces both standard and extended //e 80-column cards. Expandable Card w/Basic 64K \$159.95

//e 80Ram Card™ Adds 80-columns and 64K to the //e. Supports double hi-res graphics and works with all //e programs using or requiring additional memory. **PRICE \$129.95** using or requiring additional memory.

Zee 80A Card" Converts an Apple 1[+, //e, or compatible into a CP/M computer. Fast 4 MHz processor and low power circuits reduce power consumption. No software provided **PRICE \$89.95**

Dealer Inquiries Invited Prices subject to change Checkmate Technology, Inc. 509 South Rockford Drive Tempe, Arizona 85281-3021

Now you can monitor and control the world (or at least your part of it) with a little help from APPLIED ENGINEERING

12 BIT, 16 CHANNEL, PROGRAMMABLE GAIN A/D

Publications

THE ULTIMATE SOLUTIONS

Winner's Kit #1-THE ADVENTUR-

ER'S ENCYCLOPEDIA: Contains so-

lutions to virtually every game on the

market (All Infocom's, Sierra's, Wiz-

ardry's, Ultima's, SAGA'setc. . .) right

up to the newest releases. Over 400pg.

w/approx. 90 solutions!!! Only

\$19.95 + \$1 shipping; Kit#2-Solutions

to ALL Infocom games up to the pres-

ent!-\$9.95; Kit#3-All 4 Wizardry's-

TIME AWAITS

9735 Cam. de la Fada

San Diego, CA 92124

\$9.95.

- All new 1984 design incorporates the latest in state-of-art I.C. technologies. .
- Complete 12 bit A/D converter, with an
- ccuracy of 0.02%!
- 16 single ended channels (single ended means that your signals are measured against the Apple's GND.) or 8 differential channels. Most all the signals you will measure are single ended.
- 9 software programmable full scale ranges, any of the 16 channels can have any range at any time. Under program control, you can select any of the following ranges: ± 10 volts, $\pm 5V$, $\pm 2.5V$, $\pm 1.0V$, ± 500 MV, ± 250 MV, ±100MV, ±50MV, or ±25MV.
- Very fast conversion (25 micro seconds). Analog input resistance greater than
- 1.000.000 ohms.
- Laser-trimmed scaling resistors. Low power consumption through the
- use of CMOS devices. The user connector has +12 and -12
- volts on it so you can power your ensors.
- Only elementary programming is required to use the A/D.
- The entire system is on one standard size plug in card that fits neatly inside the Apple.
 - System includes sample programs on **PRICE \$319**

Publications

NOTES FOR APPLEWORKS

The information serious users need. Review, 4 tutorials, 12 applications templates, 100 tips for efficient use, annotated bibliography, 2 keyboard templates. Information on multi-column text, custom printers, extended memory, mailmerge, graphics, VisiCalc and DIF files, database design, undocumented problems, ProDOS utilities, and more. 2nd edition, \$10 postpaid.

ROBERT ERICSON, AICP P.O. Box 16064 Rumford, RI 02916

8 BIT, 8 CHANNEL A/D

8 Channels

Contact

Kim Labbe

(603) 924-9471

- 8 Bit Resolution
- On Board Memory
- Fast Conversion (.078 ms per channel) A/D Process Totally Transparent to ۲ Apple (looks like memory)

The APPLIED ENGINEERING A/D BOARD is an 8 bit, 8 channel, memory buffered, data acquisition system. It consists of an 8 bit A/D converter, an 8 channel multiplexer and 8 x 8 random access memory.

The analog to digital conversion takes place on a continuous, channel sequencing basis. Data is automatically transferred to on board memory at the end of each conversion. No A/D converter could be easier to use.

- Our A/D board comes standard with 0, 10V full scale inputs. These inputs can be changed by the user to 0, -10V, or -5V, +5V or other ranges as needed. The user connector has +12 and -12 volts on it so you can power your
- sensors. Accuracy: 0.3%
- Input Resistance: 20K Ohms Typ

A few applications may include the monitoring of \bullet flow \bullet temperature \bullet humidity \bullet wind speed \bullet wind direction \bullet light intensity \bullet pressure \bullet RPM \bullet soil moisture and many more.

PRICE \$129.00

SIGNAL CONDITIONER

Our 8 channel signal conditioner is designed for use with both our A/D converters. This board incorporates 8 F.E.T. op-amps, which allow almost any gain or offset. For example: an input signal that varies from 2.00 to 2.15 volts or a signal that varies from 0 to 50 mV can easily be converted to 0-10V output for the A/D.

The signal conditioner's outputs are a high quality 16 pin gold I.C. socket that matches the one on the A/D's so a simple ribbon cable connects the two. The signal conditioner can be powered by your Apple or from an external supply.

FEATURES

- 4.5" square for standard card cage and 4 mounting holes for standard mounting. The signal conditioner does not plug into the Apple, it can be located up to ½ mile away from the A/D.
- 22 pin.156 spacing edge card input connector (extra connectors are easily available i.e. Radio Shack).
- Large bread board area.
- Full detailed schematic included.

PRICE \$79.00

DIGITAL INPUT/OUTPUT BOARD

- Provides 8 buffered outputs to a standard 16 pin socket for standard dip ribbon cable connection.
- Power-up reset assures that all outputs are off when your Apple is turned on.
- Features 8 inputs that can be driven . from TTL logic or any 5 volt source.
- Your inputs can be anything from high speed logic to simple switches. Very simple to program, just PEEK at the data.
- Now, on one card, you can have 8 digital outputs and 8 digital inputs each with its own connector. The super input/output board is your best choice for any control application.

The SUPER INPUT/OUTPUT board manual includes many programs for inputs and outputs. A detailed schematic is included. Some applications include:

Burglar alarm, direction sensing, use with relays to turn on lights, sound buzzers, start motors, control tape recorders and printers, use with digital joystick. **PRICE \$69.00**

Please see our other full page ad in this magazine for information on Applied Engineering's Timemaster Clock Card and other products for the Apple. Our boards are far superior to most of the consumer electronics made today. All I.C.'s are in high quality sockets with mil-spec. components used throughout. P.C. boards are glass-epoxy with gold contacts. Made in America to be the best in the world. All products compatible with Apple II and //e. Applied Engineering's products are fully tested with complete documentation and available for immediate delivery. All products are guaranteed with a no hassle three year warranty.

Texas Residents Add 5% Sales Tax Add \$1.00 If Outside U.S.A.

Send Check or Money Order to: APPLIED ENGINEERING P.O. Box 798 Carrollton, TX 75006

Call (214) 492-2027 7 a.m. to 11 p.m. 7 days a week MasterCard, Visa & C.O.D. Welcome No extra charge for credit cards



If you have a question, our technical editor has the answer. Send your queries about Apple computing to Bob Ryan, Ask inCider, 80 Pine Street, Peterborough, NH 03458.

T + EXEC = Applesoft

S

K

Dear inCider:

I have an Apple II Plus equipped with a Networker modem. I have tried twice to download a BASIC program from your bulletin board system. However, all I get on disk is a T file. How can I download programs?

> David Duember 2402 Riverview Drive Chesterton, IN 46304

Dear David:

You already know how to download from the inCider BBS; you should get a T (for text) file. To translate the file back into Applesoft, boot your Apple and insert the disk containing the text file into your disk drive. Then type in EXEC filename, where filename is the name of the text file.

A column of Applesoft prompts will appear on the left of your screen, and the disk drive will repeatedly go on and off. When this stops, enter SAVE filename, where filename is the Applesoft program's name. Don't give it the same name as the text file. Now you'll have the program on disk in a proper Applesoft file, none the worse for wear after its journey over the phone lines.

Just a reminder—the telephone number for the inCider BBS is (603) 924-9801.

Singing the ProDOS Compiler Blues

Dear inCider:

I recently purchased an Apple //c and I'm interested in a ProDOS-compatible Applesoft BASIC compiler. I inquired at Microsoft (makers of TASC-ed.) and was informed that their

"Enhance program speed by employing machine-language subroutines."

Ν

Ι

compiler wasn't ProDOS-compatible. Do you know of any company that makes a ProDOS-compatible Applesoft compiler?

> Joseph M. Thomas 314 North Neville #4 Pittsburgh, PA 15213

Dear Joseph:

Right now, there aren't any Applesoft compilers on the market that are compatible with ProDOS. This leaves you with three options: wait for someone to build the compiler; purchase a DOS 3.3-based compiler, develop and compile your programs with it, and then use your System Utilities disk conversion program to convert the object file from DOS to ProDOS; or continue to use interpreted BASIC, but enhance the speed of your programs by employing machine-language subroutines.

For the uninitiated, there are major differences between a compiled program and an interpreted program. A compiler translates an Applesoft program into the machine code that the Apple understands. It then stores the results in a binary file. To run the program, you BRUN the binary file.

Your Apple comes with a built-in Applesoft interpreter. Whenever you RUN an Applesoft program, the interpreter (which is stored in ROM) translates the program into machine language and executes it, one line at a time.

This isn't very efficient. For example, if you have a loop in your program that increments a variable COUNT ten thousand times, the Applesoft interpreter translates the line COUNT = COUNT + 1 ten thousand times. A compiler translates that line just once.

E

R

Speed is the compiler's advantage. A compiled program runs three to ten times faster than an interpreted one. Its disadvantages are that its machine-code files are much larger than the translated source (Applesoft) program, and compiled programs are harder to debug and modify. The optimal situation is to develop your program with an interpreter, then compile the program in its final form.

CP/M in a Box

Dear inCider:

Ι

D

A recent article on the Apple //c mentioned that some companies plan to use the //c's external disk drive port for boxes containing a Z-80 microprocessor to let the //c run the CP/M operating system and applications. Are you aware of any such devices?

> Bob Soule 1113 North Pitt Street 1A Alexandria, VA 22314

Dear Bob:

I know of only one such device, and it's not on the market yet. Personal Computer Products, 11590 West Bernardo Court, San Diego, CA 92127, demonstrated a CP/M box for the //c at COMDEX last fall in Las Vegas. I don't know when it will be available, but PCPI is shooting for a spring release date.

Bridge Over Troubled Waters

Last July I wrote about a product that lets you access PFS files using Apple Writer. Recently a reader pointed out another product that does the same thing. It's called The Bridge, and it's from Sun Microsystems, P.O. Box 1388, Fort Lauderdale, FL 33302. The telephone number is (305) 486-6115.■

by Bob Ryan, inCider Technical Editor

CLASSIFIEDS

CLASSIFIED INFORMATION

Reach more than 110,000 Apple owners with an **in-Cider** classified ad. Sections include:

- Entertainment
- Education
- Home Productivity
- Business
- Utilities
- Hardware
- Services
- Wanted
- Trade or Swap

Personal ads, **\$50** (10 lines) per issue; commercial ads, **\$100** per issue (minimum 3 issues). **Pre-payment only**. Ad includes a bold lead line, 10 lines of copy including company name, address, and phone number. **\$15** for additional lines; **\$75** additional for company logo. Send typewritten copy with instructions to:

inCider Classifieds CWC/ Peterborough Rte. 101 and Elm Street Peterborough, NH 03458

1-800-441-4403



Smart Business Advice

Street Electronics' new BusinessCard^{TM} is the smart solution to any combination of Apple[®]II + and //e interfacing needs. The BusinessCard combines two serial interfaces, a clock/calendar with battery backup, and built-in graphic screen dump capabilities on a single card. And, it's compatible with the programs you're already using, like AppleWorks, MousePaint,^{TM} and Apple Access //.

With the BusinessCard you can operate a printer, 300 or 1200 baud modem, date your ProDOSTM files, and print graphics to a wide variety of printers for under \$200.00. Or, you can buy two serial interface cards, a clock card, and screen dump software from other companies and spend over \$400.00. Now, which business decision should you make?

Available at your local Apple dealer.

Street Electronics Corporation 1140 Mark Avenue Carpinteria, CA (805) 684-4593 (Call for our product catalog.)

Watch for our new BusinessCard for Parallel printers.



Apple is a registered trademark of Apple , Computer, Inc. MousePaint and ProDOS are trademarks of Apple Computer, Inc. Circle 146 on Reader Service Card.

GOLEM COMPUTERS ****** APPLE SOFTWARE/HARDWARE AT SUPER SAVINGS ************** PLACE ORDERS TOLL FREE 1-800-345-8112 PA 1-800-662-2444 VISA GOLEM LIST PRICE PRICE HARDWARE SPECIALS 233.00 448.20 377.50 SMARTMODEM 1200 RS-232 (HAYES) 212 APPLE CAT (NOVATION) KOALA GRAPHIC TABLET W/SFT (KOALA) GRAPLER + (ORANGE MICRO) MACH III W/FIRE BUTTON (CH PRODUCTS) TAXAN 210 12" COMPOSIT/RGG MONITOR (TAXAN) GEMINI 10X PRINTER (STAR MICRONIKS) DISK DRIVE SLIM IIC (MICROSCI) 82 50 100.20 36.00 250.00 265.00 199.00 EDUCATION EUUCATION MASTERTYPE 39.95 MIND PROBE 49.95 TYPING TUTOR III 49.95 MATH BLASTER 44.95 GRAMMAR EXAMINER 44.95 GRAVE OVECKYL 44.95 26.36 32.94 32.97 32.97 29.66 32.97 ROBOT ODYSSEY I 49.95 UTILITIES SIDEWAYS 60.00 GLOBAL PROGRAM LINE EDITOR 49.95 BASIC INTERPRETER (MAC) 150.00 CROSSTALK 195.00 ASCII EXPRESS PROFESSIONAL 129.95 PRINT SHOP 49.95 APPLE MECHANIC 29.50 60.00 40.00 40.00 33.07 99.00 128.70 85.97 32.97 19.47 HOME 100.00 DOLLARS & SENSE 100.00 HOME ACCOUNTANT 74.95 CROSSWORD MAGIC 49.95 MICRO COOKBOOK 40.00 MEMORY TRATYBER 89.95 JANE W/MOUSE 64K 295.00 62.00 45.70 33.97 26.40 59.36 194.70 JANE W/MUUSE 64K 295.00 WORD PROCESSING BANK STREET WRITER 69.95 BANK STREET SPELLER 69.95 HOMEWORD 69.95 SINSIBLE SPELLER IV 125.00 MAGIC WINDOW II 149.95 PFS WRITE (IIE) 125.00 125.00 125.00 46.97 46.97 46.97 82.50 98.96 80.00 BUSINESS PFS VINTE (INP) PFS FILE, REPORT, GRAPH ea. 125.00 PFS FILE, REPORT, GRAPH 195.00 CHART (MAC) 195.00 FILEVISION (MAC) 195.00 BPI AP, AR, INV, PAYROLL, GL ea. 395.00 MULTIPLAN 195.00 THINK-TANK 150.00 80.00 128.70 80.00 128.70 257.00 128.70 99.00 STRATEGY STRATEGT FLIGHT SIMULATOR II 49.95 SARGON III 49.95 MILLIONAIRE 49.95 34 97 32.97 32.97 ADVENTURE DEATH IN THE CARIBBEAN 35 0D ZORK II, III ea. 39 95 QUEST, TRANSYLVANIA ea. 34 95 DEADLINE, SUSPECT ea. 49 95 CUT THROATS, ENCHANTER ea. 39 95 23.00 28.00 23.07 32.97 26.36 CUT INHUATS, ENCHANTER 68, 39 39 IDDE RUNNER 34 95 DIG DUG 34 95 SUMMER FAMES 40 00 CRISIS MOUNTAIN 35 00 ARCADE BOOT CAMP 29 95 23 07 23.07 23.07 26.40 23.10 26.40 19.97 FANTASY 39.56 39.90 32.97 59.95 26.37 ALL ITEMS SUBJECT TO AVAILABILITY PRICES SUBJECT TO CHANGE WITHOUT NOTICE

GOLEM COMPUTERS P.O. BOX 6698 WESTLAKE VILLAGE, CA 91359

Apple is a trademark of Apple Computers Inc.

Coming Attractions

- How telecommunications can increase your business profits
- The modem: Home computing's best friend
- Anatomy of a bulletin board
- Computerized Battleship! Sink the enemy by modem! (Complete game listing included)
- Using ProDOS, Part III: ProDOS and DOS 3.3 commands compared
- How Apples are changing professional baseball
- A form letter template for Apple Writer
- "In Search of the Quasar Crystals" (type-in game)
- The Game Reserve: Warden Shiftky's identity revealed!
- Editors' Choice: 'The Sider' Hard Disk
- Behind the scenes at Delphi
- Enter our Second Annual Two-Line Game Contest



inCider

inCider magazine is published monthly by CW Communications/Peterborough, Inc. Entire contents copyright 1985 CW Communications/ Peterborough, Inc. No part of this publication may be reprinted, or reproduced by any means, without prior written permission from the publisher. All programs are published for personal use only. All rights reserved.

inCider is a member of the CW Communications/Inc. group, the world's largest publisher of computer-related information. The group publishes 53 computer publications in 24 major countries. Nine million people read one or more of the group's publications each month. Members of the group include: Argentina's Computerworld/Argentina; Asia's The Asian Computerworld. Australia's Computerworld Australia, Australian Micro Computerworld Australia, Australian Micro Computerworld Australian PC World, and Directories; Brazil's DataNews and MicroMundo: China's China Computerworld; Denmark's Computerworld Danmark and MicroVerden; Finland's Mikro; France's Le Monde Informatique, Colden (Apple), and OPC (IBM); Germany's Computer Worke, Microcomputerwelt, PC Welt, Software Markt, CW Edition/Seminar, Computer Business, and Commodore Magazine; Italy's Computerworld Italia; Japan's Computerworld Japan and Perso ComWorld; Mexico's Computerworld/Nexico and CompuMundo. Netherland's CW Benelux and Micro/Info; Norway's Computerworld/Norge and MikroData; Saudi Arabia's Saudi Computerworld; Spain's Computerworld/Respana and MicroSistemas; Sweden's ComputerSweden, MikroDatorn, Min Hemdator, and Svenska PC World; the UK's Computer Management and Computer Business Europe; the U.S.' Computerworld, Micro Marketworld, PC World, RUN, 73 Magazine, and 80 Micro.

Problems with Advertisers: Send a description of the problem and your current address to inCider, Route 101 and Elm Street, Peterborough, NH 03458, attn. Rita Rivard, Customer Service Manager. If urgent, call (800) 441-4403.

Problems with Subscriptions: Send a description of the problem and your current and/or most recent address to: *inCider*, Subscription Department, P.O. Box 911, Farmingdale, NY 11737.

Change of Address: Send an old label or a copy of your old address and new address to: *inCider*, P.O. Box 911, Farmingdale, NY 11737. Please give eight weeks' advance notice.

Microfilm: This publication is available in microform from University Microfilms International. United States address: 300 North Zeeb Road, Dept. P.R., Ann Arbor, MI 48106. Foreign address: 18 Bedford Row, Dept. P.R., London, WC1R4EJ, England.

Dealers: Contact Ginnie Boudrieau, Bulk Sales Manager, inCider, Route 101 and Elm Street, Peterborough, NH 03458. Call (800) 343-0728.

Back Issues: Send \$3.50, plus \$1.00 postage for each copy to *InCider*, Back Issues Dept., Route 101 and Elm Street, Peterborough, NH 03458. For ten or more copies postage is a blanket \$7.50. To order by telephone using VISA. MasterCard or American Express call (800) 258-5473 from outside New Hampshire. or 924-9471, ext. 136, within New Hampshire.

Submissions: We're always looking for firstclass manuscripts at *inCider*. We'll consider publication of any material for the Apple. Guidelines for budding authors are available just address an envelope to yourself and include it with your request. Mail manuscripts, queries, or requests for writers' guides to: *inCider* Editorial Offices, 80 Pine Street, Peterborough, NH 03458.

inCider's

DATA-GRAM

A COLLECTION OF FREE OR INEXPENSIVE DATA BASES AND MONEY-SAVING TIPS FOR GOING ON-LINE.

by Matthew Lesko

Magazine Bibliographies

The Central Washington RBBS (Remote Bulletin Board System) offers bibliographies of many of the popular personal computer magazines including *PC World*, *PC Week*, *InfoWorld*, and *Personal Computing*, as well as downloading of communications software. This free data base is available weekdays between 6 p.m. and 7 a.m. Pacific Standard Time and 24 hours on weekends and holidays. Once you're on-line, the system tells you how to get a free password. Use your modem to call (509) 697-7298, or contact Patrick E. O'Farrell, The Central Washington RBBS System, P.O. Box 538, Sehal, WA 98942, (509) 697-7296.

Stop Waiting On-line

If your data-transmission line has a call-waiting feature that you also use for incoming phone calls, your modem will be interrupted each time the call-waiting feature is activated. To avoid this, use the call-forwarding service (usually available with call-waiting) to transfer incoming calls to another phone—or perhaps to a pre-recorded message—while you're using the modem.

Are You Covered?

The Risk and Insurance Management Society in San Francisco and Atlanta operates a free bulletin board that will keep you up-to-date with articles on the insurance industry. Along with information on job openings and new developments in business-related hardware and software, the system will also format insurance data for popular hardware and software like Lotus 1-2-3 and dBase II and III.

With your modem, call (415) 793-9983 in San Francisco or (404) 231-2271 in Atlanta. For more information, contact Robert Herrick at the Fred S. James Company, P.O. Box 7601, San Francisco, CA 94120, (415) 983-5682, or Weymouth Walker, Anistics Corporation, 3 Piedmont Center, 3565 Piedmont Road NE, Atlanta, GA 30363, (404) 233-2590.

The Gospel Preacher

Computer for Christ, a free on-line bulletin board, examines different aspects of Christianity. It lets you study the Bible and other religions, and by posting questions and comments on the board, you can participate in on-line discussions. Call (408) 997-2790 on your modem, or get in touch with Trinity Solutions, 5340 Thornwood Drive, San Jose, CA 95123, (408) 578-3162.

Down on the Farm

A professional bulletin board for those concerned with agriculture, Purdue University's on-line service provides access to producer and consumer information. Agricultural newsletters, produced by the university and available through the bulletin board, offer news on research developments and answer your agricultural questions. Modem users call (317) 494-6643. For details, write to Purdue University, Cooperative Extension Service, Smith Hall, Room 105, West Lafayette, IN 47907, or call (317) 494-8333.

Cosmic!

Gas Net, a bulletin board sponsored by the National Aeronautics and Space Administration (NASA), provides information on how to include an experiment on a space shuttle. The experiments, called Get Away Special Payloads, cost between \$3000 and \$10,000. Gas Net tells about the latest experiment results, who will be included in the next experiments, experiment requirements, and conference information. Use your modem to call (301) 344-9156, or Bob Pincus will answer specific questions at NASA, Goddard Space Flight Center, Code 743, Greenbelt, MD 20771, (301) 344-5874.

Editor's note: If you can't connect with one of these data bases, it may be temporarily—or permanently—off the air. Many data bases are non-commercial ventures and can encounter financial difficulties. Feel free to contact Matthew Lesko if you continue to run into obstacles.

Matthew Lesko is the founder and president of Information USA, Inc., a computer data-base consulting and publishing company. He is the author of seven information books—two of which made the New York Times best-seller list. For a free copy of his newsletter on computer data bases, write to Information USA, Inc., 4701 Willard Avenue, #1707, Chevy Chase, MD 20815, or call (301) 657-1200. Every month, hardware and software manufacturers release dozens of new products into the Apple II market. The Editors' Choice singles out one product each month that the inCider editors have personally evaluated and feel is a significant addition to the Apple II family of products.

Editor


This month, the Editors' Choice is the latest game from Infocom, **The Hitchhiker's Guide to the Galaxy**, created by Douglas Adams and Steve Meretzky.

"Few computer games can make me laugh out loud," our games columnist says, "but this one does." Adams, one-time writer for Monty Python and Dr. Who, creates hilarious satire. His Hichhiker's Guide started out as a radio script, then evolved into a book series and a PBS TV series.

If you're familiar with the four books in the *Hitchhiker* "trilogy," then you'll be pleased to learn that Infocom has managed to infuse the spirit of the books into the game. If you've never heard of *The* *Hitchhiker's Guide*, then you're in for a surprise. Science fiction has never been this much fun.

You don't have to know the books to enjoy the game, although it will help you get off Earth in the opening sequence. From there, the game has a life of its own, with its own unique puzzles. While not as difficult to solve as Infocom's Zork games, *Hitchhiker's Guide* is still an intermediate-level adventure that takes 40–60 hours to complete. You get a lot of entertainment hours for your dollar.

In the game, you become Arthur Dent, a somewhat boring Englishman who is fortunate enough to escape from Earth just before the planet is destroyed (to make room for a hyperspace by-



pass). Your travelling companion is Ford Prefect, who you thought was just a slightly eccentric human, but who is, in fact, a very eccentric alien from a small planet near Betelgeuse. He is also a contributor to the best-selling book in Creation, The Hitchhiker's Guide to the Galaxy.

Together, you and Ford explore the wonders of the universe and, if you're lucky enough, accumulate 400 points before these wonders conspire to end your existence. You meet up with such luminaries as Zaphod Beeblebrox, the larcenous and delinquent President of the Galaxy, and Marvin, the paranoid android. You even get to experience the joys (?) of Vogon poetry.

There are no graphics or sound effects in this all-text adventure. It's all in your head, but that proves to be the product's strength. The images are fashioned by your own imagination and have the power to haunt you.

Infocom sells a hint book, but we have a few clues for you, too. Don't leave your mail lying around. Look up Brownian motion. Don't drink strange tea. Somedays you won't feel like yourself. Be sure to save game positions often.

The Hitchhiker's Guide to the Galaxy will appeal to a broad range of people, just as the books and PBS series have. You don't have to be a science-fiction buff or an adventure game aficionado to enjoy this program. All you need is a (slightly offbeat) sense of humor, a towel, and \$39.95.

Big Game Hunting? Try Baggin' Our Dragon.

It's the biggest game in town

Our dragon, of course, is Wizardry—that unique series of computer recreation programs designed for Apple users who are seeking the ultimate "big game" challenge.

Since its debut, Wizardry has been the best-selling computer game of its kind. For a very good reason:

Because Wizardry is more than just a game, more than a diabolically clever maze.

Wizardry is a complex world of variety and depth. A world of richness and pleasure.

Packed with suspense, full of surprises, Wizardry is enchanting—a compelling diversion that turns your leisure time into prime time.

Wizardry is powerful and sophisticated. A simple command system, 3D maze displays and superb programming provide you with month after month of involvement and satisfaction.

Four years old and still growing, the game is already recognized by critics and game lovers as a classic.

Simply stated, Wizardry is the finest fantasy role-playing computer game you can buy.

Set your sights on the best. Track down Wizardry—the biggest game in town.

Enter the World of Wizardry®



A Classic Encounter Proving Grounds of the Mad Overlord

The First Scenario

Unlike any other game you have ever played. A fascinating 10-level maze full of monsters, sorcery, traps and treasures. As you gain skills, the characters you create grow stronger, richer, wiser and better able to survive. The final goal is elusive. Your experience . . . unforgettable.

Twice voted "All Time Most Popular Computer Program" —Softalk Readers



Knight of Diamonds

The Second Scenario

This classic journey should only be attempted with those Wizardry heroes who have attained the 13th level of ability in PROVING GROUNDS. Their challenge and yours—to adventure through a sixlevel maze and become the Knight of Diamonds. First-rate fantasy!

Awarded "Best Adventure Game for the Home Computer" —Game Mfrs. Association of America

Legacy of Llylgamyn The Third Scenario

A spellbinder that advances the classic traditions of Wizardry. Find the great dragon L'kbreth and save the people of Llylgamyn. Includes full screen maze display and Windo-Wizardry, the revolutionary pop-up window graphics system. Requires brave adventurers of any level developed in PROVING GROUNDS.

"... A Landmark in Graphics Advancement" and "The Best Yet" —Softalk



Wiziprint

Character Statistics Printout A helpful utility program that prints the possessions, attributes and known spells of all your Wizardry characters. Quick, neat and easy-to-read. For use with 80column printers. Compatible with all Wizardry scenarios. A real timesaver!

'Wiziprint is a very handy utility disk for ardent Wizardry players" — Roe R. Adams III, Softalk

LOOK FOR THE DRAGON— SYMBOL OF WIZARDRY. PROMISE OF EXCELLENCE.

All software available for Apple II series computer 48k Coming soon for the Macintosh Proving Grounds also available for IBM PC and PCjr 64k



6 MAIN STREET • OGDENSBURG, N.Y. 13369 • (315) 393-6633 LEADERS IN COMPUTER FANTASY ROLE-PLAYING Circle 218 on Reader Service Card.

Apple is a registered trademark of Apple Computer, Inc. IBM is a registered trademark of International Business Machines. Wizardry is a registered trademark of Sir-Tech Software, Inc

The Apple II... HOT-LINE

A Plug-In 1200/300 Baud Intelligent Modem For Your Apple II... Just \$449 Including Software



ProModem 1200A is a 1200/300 baud Hayes compatible auto-dial modem card that plugs directly into any expansion slot in the Apple II, II+, or IIe. All you have to do is plug it in and connect the telephone cord.

Ours is the only 1200 baud modem to seriously consider for your Apple II. At just \$449, it's priced well below its nearest competitor, yet it does much more. No longer do you have to buy an external modem, a serial card, an RS232C cable and communications software which, combined, would cost you hundreds of dollars more. There's really no comparison.

ProModem 1200A is the best modem, too. The internal software in its on-board ROM consists of a powerful menu driven terminal program. There is no need for a separate software disk. After a few keystrokes you'll be on-line and communicating.

Features include: Auto-dial/Auto-answer, tone and pulse dial, help commands, built-in diagnostics, two phone jacks, line status detect with redial on busy, full and half duplex and speaker with volume control.

You just can't lose when our plug-in Pro-Modem 1200A comes ready to use, with on-board software, easy to understand documentation and a telephone cord — all for just \$449.

A Powerful Menu-Driven Terminal Program

• **1200A TERMINAL DRIVER** • © © ROMETHEUS PRODUCTS INC.

O 13 COMMUNICATIONS O 23 FILE TRANSFER 33 OPTIONS O USE ESC TO EXIT O ENTER SELECTION

O L} BAUD RATE L20D 300 O 2} DATA BITS 8 7 O 3} PARITY NONE ODD EVEN MARK SPACE O USE ESC TO EXIT O ENTER SELECTION

 O
 b) TYPE
 XMODEM
 LINE

 O
 2) DIRECTION
 SEND
 RECEIVE

 3) FILE NAME
 USE
 ESC
 TO

 O
 USE
 ESC
 TO

 O
 ENTER
 SELECTION

0	1) PRINTER ON	OFF
0	23 CLOCK ON	OFF
	NO JULI ZUTATZ E	OFF
0	43 KEYBOARD ON	OFF
0	53 CAP LOCK ON	OFF
1	63 ECHO ON	OFF
0	73 LF AFTER CR ON	OFF c
0	USE ESC T	O EXIT
	ENTER SEL	ECTION







Circle 268 on Reader Service Card.